D-subminiature Hardware Accessories



Screwlocks

- Screwlocks are designed to retain the same size mated connectors together or to secure the connector to a rack/panel.
 Screwlocks may be used on plugs or sockets.
- Female screwlocks consist of one #4-40 screw with a #4-40 hole in the top, two flat washers to accommodate different panel thicknesses, one lockwasher, and one #4-40 nut. Military female screwlocks include three flat washers.
- Male screwlocks consist of one #4-40 slotted screw and a spring tension clip. Different sizes accommodate the various connector flange sizes and types of backshells or hoods (if applicable).
- Two screwlocks are required per connector.
- · Military screwlocks meet all requirements of MIL-C-24308.

Materials

Commercial Screwlock Assemblies:

- · Male Screwlock Assembly: Clip and screw are steel with zinc plating and yellow chromate finish.
- Female Screwlock Assembly: Washers (2), lockwashers, hex nuts, and nuts are steel with zinc plating and yellow chromate finish.

M24308 Military Screwlock Assemblies:


- Male Screwlock Assembly: Clip and screw are steel with cadmium plating and yellow chromate finish.
- Female Screwlock Assembly: Washers (3), lockwashers, hex nuts, and nuts are steel with cadmium plating and yellow chromate finish.

4-98









Female Screwlock

Male Screwlock

Call Toll Free: 1 (800) 323-9612

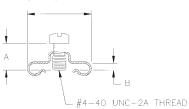
D-subminiature Accessories



Screwlock assemblies will not fit D*H or SDH Series backshells.

Male Screwlocks

.547 (13.89) SHELL SIZES E, A, B, C .656 (16.66) SHELL SIZE D

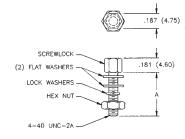


Ordering Information

Shell Size					E	A	В	С	D
Positions	Α		В		9	15	25	37	50
	in	mm	in	mm					
Commercial:									
D20419-0	0.250	56.35	0.033	0.84	P/S	P/S	S	S	
D20419-16	0.250	56.35	0.048	1.22	S*	S*	P/S*	P/S*	
D20419-21	0.281	63.34	0.059	1.50		P*	P*		
D20420-0	0.250	56.35	0.033	0.84					S
D20420-12	0.281	63.34	0.048	1.22					P/S*
D20420-15	0.281	63.34	0.059	1.50					P*
Military MIL-C-24308: M24308/25-9F Per MIL spec P/S P/S P/S P/S									
M24308/25-10F	Per MI	L spec							P/S

NOTE: P = Plug, S= Socket
* Indicates use with junction shell

Female Screwlocks



Ordering Information

Shell Size Positions			E 9	A 15	B 25	C 37	D 50
	A mm						
Commercial:	in	mm					
D20418-2	0.312	70.32	P/S	P/S	P/S	P/S	P/S
D20418-39	0.628	141.55	P/S	P/S	P/S	P/S	P/S
Military MIL-C-24208							
Military MIL-C-24308: M24308/26-1F	Per MIL	. spec	P/S	P/S	P/S	P/S	P/S
M24308/26-2F	Per MIL	. spec	P/S	P/S	P/S	P/S	P/S

NOTE: P = Plug, S= Socket

4-99 Call Toll Free: 1 (800) 323-9612