

5 x 20mm Fuses

GMD Series, Time-Delay, Glass Tube

Description

- · Time-delay, low breaking capacity
- · Optional axial leads available
- 5 x 20mm physical size
- Nickel-plated brass endcap construction
- Designed to UL/CSA 248-14

Electrical Characteristics					
Rated Current	% of Amp Rating	Opening Time			
	100%	None			
100mA - 4A	135%	60 minutes maximum			
100MA - 4A	200%	5 seconds minimum			
	200 /6	2 minutes maximum			

Agency Information

- UL Listed, Guide JDYX, File E19180
- UL Recognition Card (4A), Guide JDYX2, File E19180
- CSA Certified, Class 1422-01, File 53787
- PSE/JET, File 1641-31003-1001

Ordering


Specify product code

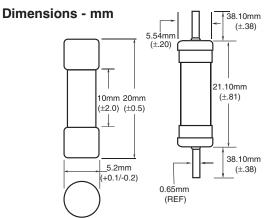
· Insert packaging code prefix before part number. E.g. BK/GMD-250-R

Specify option code if desired

· For axial leads, insert "V" between catalog series and amp rating. E.g. BK/GMD-V-250-R







· With TR2 packaging code, lead wire length is 19.05mm

Specifications									
	Voltage Interrupting Rating		Rating (amps)			Typical	Agency Approvals		
Part Number	Rating	at Rated V	oltage (50Hz)	Cold Resistance	Melting I ² t	Voltage	UL	PSE	CSA
	Vac	250 Vac	125 Vac	(Ω)**	(amps)†	Drop (mV)‡		JET	
GMD-125-R	250	35	10,000	8.125	0.043	1600	Х		Х
GMD-150-R	250	35	10,000	6.065	0.046	1200	X		Х
GMD-200-R	250	35	10,000	5.190	0.200	1100	Х		Х
GMD-250-R	250	35	10,000	3.455	0.4	950	Х		Х
GMD-300-R	250	35	10,000	3.215	0.650	800	X		Х
GMD-315-R	250	35	10,000	2.400	0.890	750	Х		Х
GMD-375-R	250	35	10,000	1.625	0.890	650	X		Х
GMD-400-R	250	35	10,000	1.505	1.2	600	X		Х
GMD-500-R	250	35	10,000	1.0645	1.4	550	Х		Х
GMD-600-R	250	35	10,000	0.948	3.1	450	Х		Х
GMD-630-R	250	35	10,000	0.629	3.1	450	X		Х
GMD-750-R	250	35	10,000	0.4425	4.7	410	Х		Х
GMD-800-R	250	35	10,000	0.4475	6.6	380	X		Х
GMD-1-R	250	35	10,000	0.3065	12	310	X	X	Х
GMD-1.2-R	250	100	10,000	0.299	16	280	X	X	Х
GMD-1.25-R	250	100	10,000	0.1995	16	245	Х	Х	Х
GMD-1.5-R	250	100	10,000	0.158	25	240	Х	Х	Х
GMD-1.6-R	250	100	10,000	0.124	27	220	Х	Х	Х
GMD-2-R	250	100	10,000	0.107	42	200	Х	Х	Х
GMD-2.5-R	250	100	10,000	0.0905	94	195	Х	Х	Х
GMD-3-R	250	100	10,000	0.0655	145	190	Х	Х	Х
GMD-4-R	250	200	10,000	0.048	300	190	UR	Х	

Interrupting ratings (Interrupting ratings for 125mA - 3A were measured at 70% - 80% power factor on AC. The interrupting ratings for 4A were measured at 100% power factor on AC)

Typical DC Cold Resistance (measured at <10% of rated current)

COOPER Bussmann

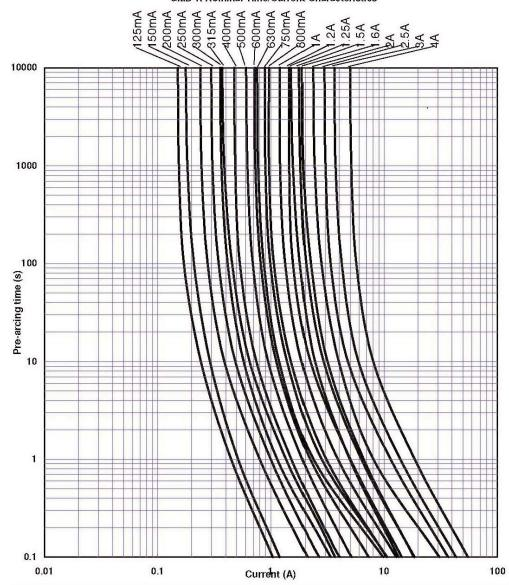
Data Sheet 2019

0209 BU-SB08894 Page 1 of 2

Typical Melting I²t (I²t was measured at listed interrupting rating and rated voltage)
Typical Voltage Drop (voltage drop was measured at 20°C ambient temperature at rated current)

Time-Current Curve

GMD-R Nominal Time/Current Characteristics



Packaging Code				
Packaging Prefix	Description			
BK	100 fuses packed into a cardboard carton			
BK1	1,000 fuses packed into a poly bag			
TR2	1,500 fuses packed into tape on a reel (19.05mm lead wire length)			

	Option Code
Option Code	Description
V	Axial leads - copper tinned wire with nickel plated brass endcaps

The only controlled copy of this Data Sheet is the electronic read-only version located on the Cooper Bussmann Network Drive. All other copies of this document are by definition uncontrolled. This bulletin is intended to clearly present comprehensive product data and provide technical information that will help the end user with design applications. Cooper Bussmann reserves the right, without notice, to change design or construction of any products and to discontinue or limit distribution of any products. Cooper Bussmann also reserves the right to change or update, without notice, any technical information contained in this bulletin. Once a product has been selected, it should be tested by the user in all possible applications.

Life Support Policy: Cooper Bussmann does not authorize the use of any of its products for use in life support devices or systems without the express written approval of an officer of the Company. Life support systems are devices which support or sustain life, and whose failure to perform, when properly used in accordance with instructions for use provided in the labeling, can be reasonably expected to result in significant injury to the user.

© 2009 Cooper Bussmann St. Louis, MO 63178 www.cooperbussmann.com







Data Sheet 2019



0209 BU-SB08762 Page 2 of 2

Mouser Electronics

Authorized Distributor

Click to View Pricing, Inventory, Delivery & Lifecycle Information:

Eaton:

BK/GMD-1.5-R BK/GMD-3-R BK/GMD-4-R BK/GMD-2-R BK/GMD-1-R