Indicator with Cylindrical 20-mm \times 12-dia. Body

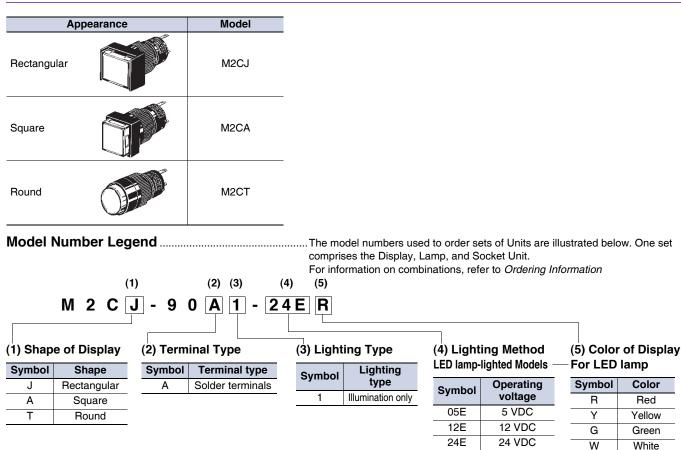
- Same basic design as the A3C Pushbutton Switch.
- Good illumination with even surface brightness.
- Cylindrical body means panel cutouts can be made easily.

RoHS Compliant



Refer to Safety Precautions for All Pushbutton Switches/Indicators and Safety Precautions for the A3C.

List of Models



One set comprises the Display, Lamp, and Socket Unit.







Solder Terminals

Appearance	Lighting	Model number (for set)	Display color symbol	Minimum packing unit
		M2CJ-90A1-05E	R: red	10 pcs
Rectangular (M2CJ)	LED lamp	M2CJ-90A1-12E	Y: yellow G: green	
		M2CJ-90A1-24E	W: white	
Square (M2CA)	LED lamp	M2CA-90A1-05E	R: red	
		M2CA-90A1-12E	Y: yellow G: green W: white	
		M2CA-90A1-24E		
Round (M2CT)	LED lamp	M2CT-90A1-05E	R: red	
		M2CT-90A1-12E	Y: yellow G: green	
		M2CT-90A1-24E	W: white	

Note: Enter the desired color symbol for the Display in the \square at the end of the model number.

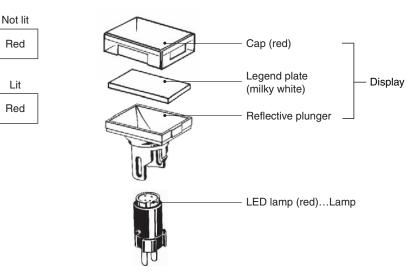
M 2 C

Individual models: Refer to pages 4 to 5. (The Display, Lamp, and Socket Unit can be ordered separately.) ■ Ratings: Refer to page 6. ■ Dimensions: Refer to page 7. Accessories: Refer to the A3C.

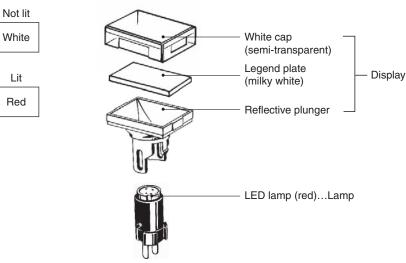
Illumination-only and Colored-illumination LED Models

"Illumination only" describes LED models for which the screen color is the same whether the LED is lit or not. The screen simply becomes brighter when the LED lights.

Example: Red LED



"Colored illumination" describes LED models for which the screen color is white when the LED is not lit and changes to the color of the LED lamp when the LED is lit.

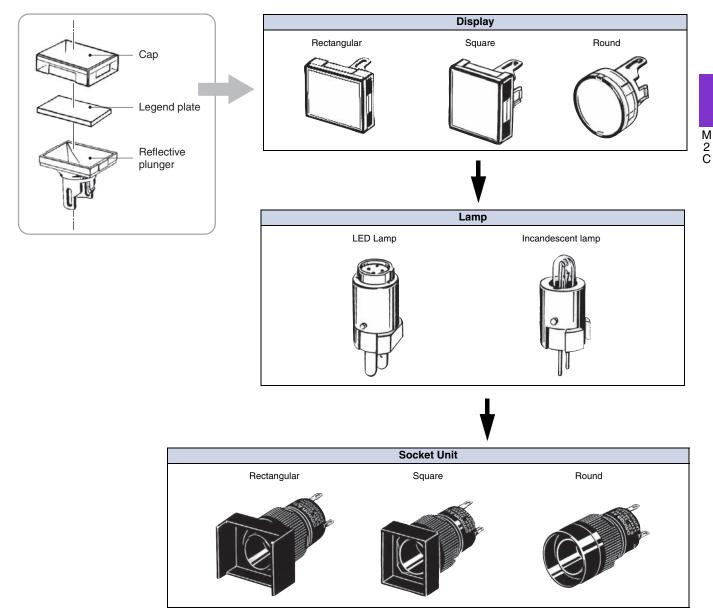


Ordering: With colored-illumination models, order the Display, Lamp, and Socket Unit as shown in the following table.

Illuminated color	Display	L	amp (LED)	Socket Unit
Red	IP40 A3C□-500W	A16-□DR	Enter one of the following	
Yellow	Enter one of the following symbols in □. J: Rectangular	A16-□DY	symbols in □. 5: 5 VDC 12: 12 VDC	Refer to page 5. Order the Socket Unit that is appropriate for the Display.
Green	A: Square T: Round	A16-□DG	24: 24 VDC	

Ordering Individually Displays, Lamps, and Socket Units can be ordered separately. Combinations that are not available as sets can be created using individual Units. Also, store the parts as spares for maintenance and repairs.

Ordering: Specify a model number from the following page.



Ordering set combinations: Refer to page 2.

■ Ratings: Refer to page 6. ■ Dimensions: Refer to page 7. Accessories: Refer to the A3C.

Ordering Individually The Display, Lamp, and Socket Unit can be ordered separately. They can also be used as inventory for maintenance parts.

Display (Lighted Models)

LED Lamp

Appearance Rectangular		Square	Round
Button color			OF
Red	A3CJ-500R	A3CA-500R	A3CT-500R
Yellow	A3CJ-500Y	A3CA-500Y	A3CT-500Y
Green	A3CJ-500GY	A3CA-500GY	A3CT-500GY
White	A3CJ-500W	A3CA-500W	A3CT-500W
Minimum packing unit	50 pcs		·

Note: The red, yellow, and white Displays listed above can be used with either LED lamp-lighted models or incandescent lamp-lighted models.

Incandescent Lamp

Appearance	Rectangular	Square	Round
Button color			OF
Red	A3CJ-500R	A3CA-500R	A3CT-500R
Yellow	A3CJ-500Y	A3CA-500Y	A3CT-500Y
Green	A3CJ-500G	A3CA-500G	A3CT-500G
White	A3CJ-500W	A3CA-500W	A3CT-500W
Blue	A3CJ-500A	A3CA-500A	A3CT-500A
Minimum packing unit	50 pcs		£

Lamp

LED Lamp

Color Rated voltage	Red	Yellow	Green	White	Minimum packing unit
5 VDC	A16-5DR	A16-5DY	A16-5DG	A16-5DW	
12 VDC	A16-12DR	A16-12DY	A16-12DG	A16-12DW	100 pcs
24 VDC	A16-24DR	A16-24DY	A16-24DG	A16-24DW	

Socket Unit

Sealing	IP40		
	Rectangular	Square	Round
Appearance			CF .
Solder terminals	M2CJ-7001	M2CA-7001	M2CT-7001
Minimum packing unit	10 pcs		

Specifications

Ratings LED Lamp

Rated voltage	Rated current	Operating voltage	Internal limiting resistance
5 VDC	30 mA	5 VDC±5%	33 Ω
12 VDC	15 mA	12 VDC±5%	270 Ω
24 VDC	10 mA	24 VDC±5%	1,600 Ω

Incandescent Lamp

Rated voltage	Rated current	Operating voltage
6 VAC/VDC	60 mA	5 VAC/VDC
14 VAC/VDC	40 mA	12 VAC/VDC
28 VAC/VDC	24 mA	24 VAC/VDC

Ambient operating temperature	-10°C to +55°C (with no icing or condensation)
Ambient operating humidity	35% to 85%RH
Ambient storage temperature	-25°C to +65°C (with no icing or condensation)

Approved Standard Ratings

UL (File No. E41515), CSA (File No. LR45258)

LED: 24 VDC max.

Incandescent lamp: 1 W at 28 VAC/VDC

Note: Certification has been obtained for the Indicator. For detailed information on individual products that have received certification, consult your supplier.

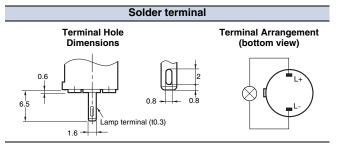
(Unit: mm)

Dimensions

Rectangular Models (M2CJ) Square Models (M2CA) Round Models (M2CT) 18 .8 -15.7 -26.5 +11.8 26.5 26 5 18 -14 20 •9.5 -20 +9.5 9.5 •6 -9.5 •6 -0.6 **-**9.5-**⊷**0.6 •6• -0.6 M12 M12 M12 × 1

Note: Unless specified, there is a tolerance of ± 0.4 mm for dimensions.

Terminal Connections



Panel Cutout (Top View)

	Rectangular/M2CJ	Square/M2CA, Round/M2CT
Indicator Unit only	12 dia. ^{+0,2} 12 dia. ^{+0,2} -19 min. 	12 dia.*02
	Note: Recommended panel thickness: 1.0 to 3.2 mm.	Note: Recommended panel thickness: 1.0 to 3.2 mm.
With Dust Cover	12 dia. ^{+0.2} 22.5 min. <u>7.5±0.1</u> 2 dia. 5.5±0.1 19 min. 19 min.	

• If the panel is to be finished (e.g., coated), make sure that the panel meets the specified dimensions after the coating.

Accessories, Replacements, and Tools

The accessories, replacements, and tools for the A3C Lighted Pushbutton Switch can also be used with the A3C. Refer to the A3C.

Safety Precautions

Refer to Safety Precautions for Pushbutton Switches/Indicators and Safety Precautions for the A3C.

Ratings: Refer to page 6.	Dimensions: Refer to this page.
---------------------------	---------------------------------

Please check each region's Terms & Conditions by region website.

OMRON Corporation Electronic and Mechanical Components Company

Regional Contact Americas https://www.components.omron.com/ Asia-Pacific https://ecb.omron.com.sg/ Korea https://www.omron-ecb.co.kr/

Europe http://components.omron.eu/ China https://www.ecb.omron.com.cn/ Japan https://www.omron.co.jp/ecb/

© OMRON Corporation 2007-2021 All Rights Reserved.

In the interest of product improvement, specifications are subject to change without notice.

Cat. No. A206-E1-04 0621(0207)