Proportional miniature thumb controls • non-contacting Hall effect technology



DISTINCTIVE FEATURES

One or two axis Analog, PWM or USB outputs IP67 Above panel sealing mounting Rear or drop-in mounting **Pushbutton option**



ENVIRONMENTAL SPECIFICATIONS

- Operating Temperature: -40 °C to +85 °C (-40 °F to +185 °F)
- Storage Temperature: -40 °C to +85 °C (-40 °F to +185 °F)
- Above Panel Sealing: IP67, IP69K1 (subject to mounting style & final specifications)
- EMC Immunity Level: EN61000-4-3
- EMC Emissions Level: EN61000-6-3:2001
- ESD: EN61000-4-2



SENSOR SPECIFICATIONS

- Technology: Hall effect sensors, single or dual
- Supply Voltage Range: 5.00 V ± 0.01 VDC
- Supply Current: 11 mA max
- Ratiometric Output Options: See options
- Reverse Polarity max: -10 V
- Transient overvoltage max: 16 V
- Start-up time: 15 ms max
- Output Impedance: 2Ω
- Return to Center Voltage Tolerance: ± 200 mV initial





U.S. Patent #D732,047 S

U.S. Patent #D816,169 S

U.S. Patent #D734,138 S

Proportional miniature thumb controls • non-contacting Hall effect technology



MECHANICAL SPECIFICATIONS

- Operating Force: 3.1 N ± 0.5 N (0.70 lbf ± 0.11 lbf)²
- Maximum Vertical Load: 200 N (45 lbf)²
- Maximum Horizontal Load: 150 N (33.7 lbf)²
- Mechanical Angle of Movement: 50° X & Y axis (subject to limiter plate)
- Expected Life: 1 million cycles
- Mass/Weight: 18.25 g ± 5.0 g (0.64 oz ± 0.18 oz)
- Lever Action (centering): Spring
- ¹ All options are IP68 and IP69K rated, however drop-in mounting does not prevent panel ingress.
- ² Force applied to the top of the castle cap.



MATERIALS

- Body: Glass filled nylon
- Threaded Housing: Black oxide plated brass
- Boot: Silicone
- Handles:
- 1, 2, 3, E, F, G Glass filled nylon
- 4, 5, 6, 7, 8 Silicone
- B, C, D Thermoplastic elastomer
- H Polycarbonate

APEM products may be recycled at end-of-life for the re-claiming of valuable metal components.



CONNECTIONS

WIRING SPECIFICATION (Termination options $1 \& 2$)		
Black	Ground & button common, or LED common	
Red	Power (5 V) ¹	
Blue	X axis output (alpha)	
Yellow	Y axis output (alpha)	
Orange	Pushbutton switch (option 6 handle) or LED supply (option H handle) ^{2 2}	
Blue/White Stripe	X axis output (beta)	
Yellow/Black Stripe	Y axis output (beta)	
Red/White Stripe	Power (5 V) (beta)	
Black/White Stripe	Ground (beta)	

- $^{\mbox{\tiny 1}}$ Hall sensor and LED supply (LED control option 1)
- ² User controllable (LED control option 2)



PUSHBUTTON SWITCH SPECIFICATIONS (OPTION 6 HANDLE)

- Electrical Life: 100,000 cycles
- Rating: 50 mA, 12 VDC.
- Terminal: Brass with silver plating
- Contact Resistance: 100 m Ω max
- Insulation Resistance: 100 M Ω min. 500 VDC
- Dielectric Strength: 250 VAC /1 minute
- Contact Arrangement: 1 pole 1 throw
- Stop Strength: Max 3 kgf vertical static load for 15 seconds
- Operating Temperature: -25 °C to +70 °C (-4 °F to +158 °F)
- Storage Temperature: -30 °C to +85 °C (-22 °F to +158 °F)
- Vibration Resistance: MIL-STD-202F METHOD 201A
- Shock Resistance: MIL-STD-202F METHOD 213B



LED SPECIFICATIONS (OPTION H HANDLE)

LED CONTROL	OPERATING VOLTAGE	OPERATING CURRENT
1 – ON, driven by joystick supply voltage	-	6 mA
2 – User controlled	5 V	6 mA

APEM

TS series

Proportional miniature thumb controls • non-contacting Hall effect technology



NEW OPTIONS AVAILABLE

PLASTIC THREADED HOUSING



LED ILLUMINATION OPTION H HANDLE

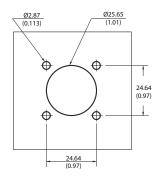




11.94 [.470]

MOUNTING

PLASTIC HOUSING - DROP-IN CUTOUT

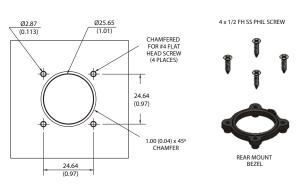




• The under panel depth for the Drop-in configuration is 16.02 mm (0.631 in).

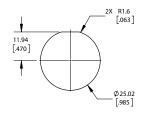
METAL THREADED HOUSING - DROP-IN CUTOUT

PLASTIC HOUSING - REAR MOUNT OPTION CUTOUT



- The maximum panel thickness for the Rear Mount configuration is 2.032 mm (0.08 in).
- Mounting screws can be driven to a recommended torque of 4 lbf.

PLASTIC THREADED HOUSING - DROP-IN CUTOUT





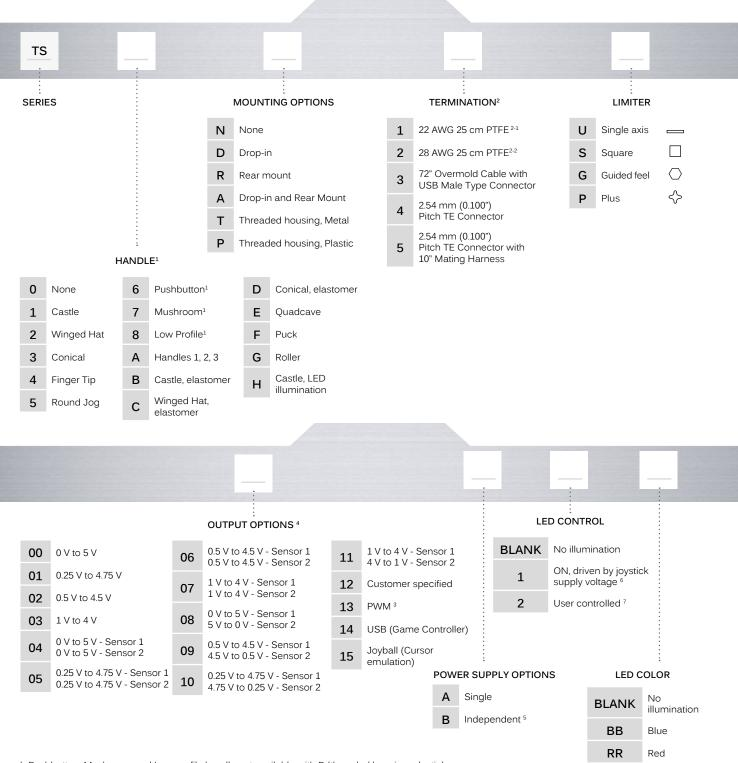
- The under panel depth for the Metal Threaded Housing configuration is 14.55 mm (0.573 in).
- Mounting nut can be tightened to a recommended torque of 10 lbf.

- The under panel depth for the Plastic Threaded Housing configuration is 14.55 mm (0.573 in).
- Mounting nut can be tightened to a recommended torque of 10 lbf.

Proportional miniature thumb controls • non-contacting Hall effect technology



BUILD YOUR PART NUMBER



- ¹ Pushbutton, Mushroom and Low profile handle not available with P (threaded housing, plastic),
- ²⁻¹ Wires are thick, robust, and best suited for stand alone applications.
- ²⁻² Wires are thin and best suited for tightly constrained wire routing.
- 3 Contact factory for PWM configuration.
 4 Output voltage is ratiometric to supply voltage.
- ⁵ Only available on dual output. Not available with Handle 6 (Pushbutton). Not available with termination options 4 or 5.
- ⁶ LED control is driven by joystick supply voltage. Illumination is constantly on ⁷ LED requires independent 5V supply. Illumination is user controlled.

APEM

TS series

Proportional miniature thumb controls • non-contacting Hall effect technology

PLASTIC HOUSING

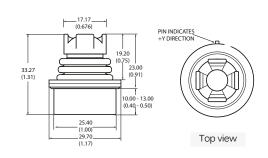


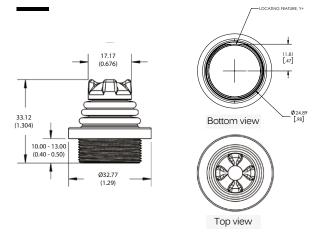
METAL THREADED HOUSING

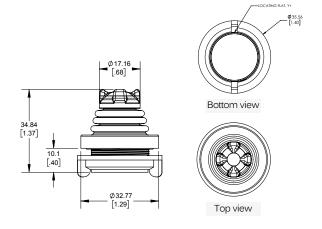


PLASTIC THREADED HOUSING





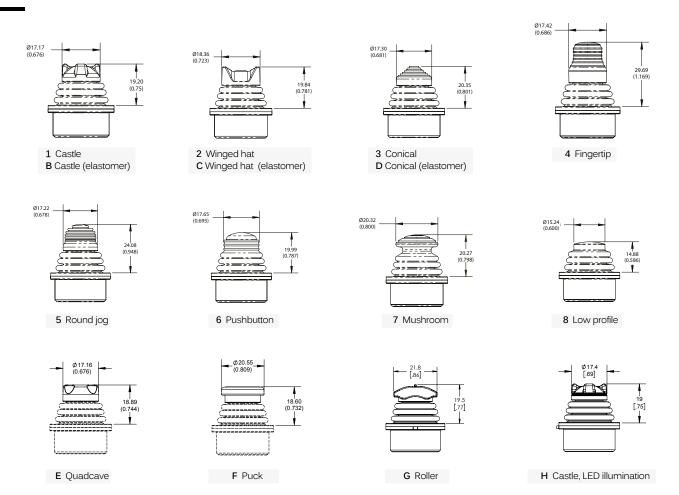




Proportional miniature thumb controls • non-contacting Hall effect technology



HANDLE OPTIONS





USB OPTIONS

USB: GAME CONTROLLER

Featuring USB 2.0 HID compliant interface. APEM's USB joysticks are recognized as standard HID "game controller" devices. Adhering to the HID specification, APEM's USB joysticks are plug-and-play with most versions of Windows. Joystick button and axis assignments are dependent upon the controlled application.

- Features:
 - USB 2.0 HID compliant "game controller" device
 - Easy to install and operate
 - Functions determined by controlled application
- Supplied wiring: USB Male Type A Connector with 72" overmolded cable

USB: JOYBALL (CURSOR EMULATION)

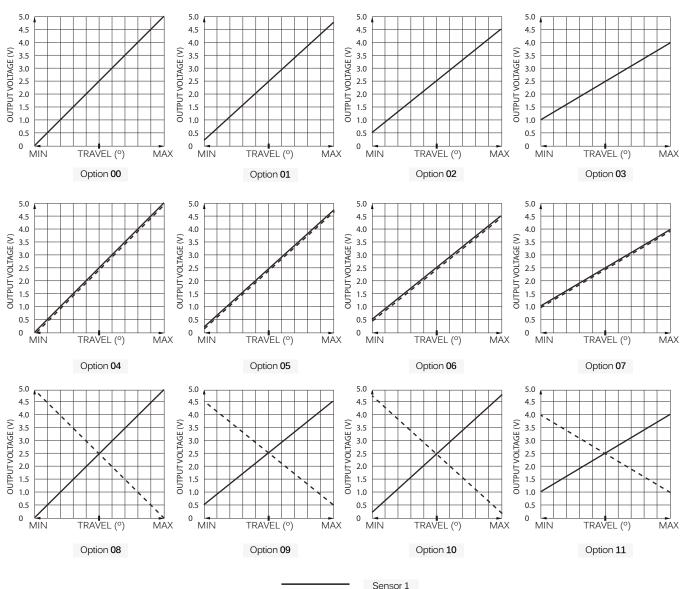
The cursor emulation option converts a multi-axis joystick into a mouse or cursor control device

- Applications: The cursor emulation option is ideal for vehicle applications subjected to dirt and high vibration which makes operating a traditional cursor control device difficult. The Cursor Emulation option is widely used in shipboard and military applications.
- Features:
 - HID compliant "pointing device"
 - Plug-and-play with USB option
- Supplied wiring: USB Male Type A Connector with overmolded cable

Proportional miniature thumb controls • non-contacting Hall effect technology



VOLTAGE OUTPUT OPTIONS ¹



Sensor 2



CONNECTOR TERMINATION OPTION

PINOUT SPECIFICATION		
	TE 3-647166-5	TE 3-647166-7
PIN 1	Y (alpha)	Pushbutton / LED
PIN 2	5 VDC ¹	GND / Pushbutton common / LED common
PIN 3	X (alpha)	X (alpha)
PIN 4	GND/ Pushbutton common / LED common	Y (beta)
PIN 5	Pushbutton / LED	Y (alpha)
PIN 6	-	5 VDC
PIN 7	-	X (beta)

¹ Voltage outputs are ratiometric to supply voltage

- Single output configurations feature a five position TE 3-647166-5 connector.
- Dual output configurations feature a seven position TE 3-647166-7 connector.
- A mating harness is not included, but may be specified for single output configurations at the time of order for an additional charge.
- The five function harness is part number 505-499.
- The seven function harness is part number 505-500.

Mouser Electronics

Authorized Distributor

Click to View Pricing, Inventory, Delivery & Lifecycle Information:

Apem:

```
TS-6A1S02A TS-AA1S08A TS-7A1S00A TS-AA1S02A TS-7A1P00A TS-6A1S00A TS-6A1P00A TS-3A1P00A
TS-AA1U00A TS-6A1U00A TS-AA1U02A TS-AA1S02A TS-AA1S09A TS-3A1G00A TS-7A1U00A TS-6A1S08A
TS-5A1S00A TS-1R1P00A TS-1R1G00A TSAA1P00A TSAA1S00A TSAA1S00A TS1A1S00A TS1R1S14A
TS1D1U14A TSAA1G00A TS1A1U00A TS1A1G02A TS1A1S01A TS1A1S02A TS1A1S04A TS1A1U01A
TS1A2G06A TS1R1S00A TS1D1S00A TSAD3P14A TSAR1G05A TSAR1P01A TSAR1S00A TSAR1U00A
TSAR2G09A TSAA2S04A TSAA3S14A TSAD1G09A TSAD1P00A TSAD1S00A TSAD2S09A TSAA1S01A
TSAA1S14A TSAA2G01A TSAA2G02A TSAA2G09A TSAA2S00A TS4R2S00A TS4R2U00A TS5A1S09A
TS6D2S02A TSAA1G01A TSAA1P01A TS4R1S01A TS4R1S08A TS4R1S14A TS4R1U00A TS4R2G00A
TS4R2G09A TS4D2S15A TS4R1G00A TS4R1G09A TS4R1P01A TS4R1S00A TS4R1S00A TS4D1S04B
TS4D1S06A TS4D1U00A TS4D1U02A TS4D2S01A TS4D2S04A TS3R2U00A TS3R2U02A TS4A2G00A
TS4A2S02A TS4D1G06A TS4D1S00A TS3R1S05A TS3R1S05B TS3R1S14A TS3R2S00A TS3R2S02A
TS3R2S04A TS3D2S00A TS3D2U09A TS3N1S01A TS3D2S00A TS3N2S02A TS3R1S04A TS1R1G06A
TS1R1G14A TS2R2U02A TS2R2U03A TS3D1S00A
```