

# **General Purpose Power Entry Module with Fuses**



- Rated currents up to 10 A
- Integrated single/dual fuse holder
- Optional reduced leakage current versions (A/B type)
- Complies with IEC/EN 60601-1
- Snap-in versions (S type)
- Good attenuation performance
- NEW: Wire leads option



# Performance indicators Attenuation performance standard high very high Rated current [A] 0 4 8 12 16 20 1 10

# **Technical Specifications**

Maximum continuous operating voltage	250 VAC, 50/60 Hz
Operating frequency	DC to 400 Hz
Rated currents	1 to 10 A @ 40°C max
High potential test voltage	P -> PE 2000 VAC for 2 sec (standard types) P -> PE 2500 VAC for 2 sec (B types) P -> N 760 VAC for 2 sec
Protection category	IP 40 according to IEC 60529
Temperature range (operation and storage)	-25°C to +85°C (25/85/21)
Design corresponding to	UL 60939-3, CSA Std C22.2 No. 8-13, IEC/EN 60939-3, GB/T15287, GB/T15288
Flammability corresponding to	Inlet plastic: UL 94 V-0 Fuseholder plastic: UL 94 V-0
MTBF @ 40°C/230 V (Mil-HB-217F)	2,200,000 hours
Fuse holder	1 or 2 fuses (Ø5 x 20 mm) (certified to IEC 60127-6), power acceptance 1.6W @ Ta 23°C per pole for 2 fuses. 2.5W, if only 1 pole is used.

# Approvals & Compliances Sport 14 CQC

ROHS ( E UK

The FN9260 power entry module combines an IEC inlet, mains filter with excellent filter attenuation and fuses in a small form factor. Choosing FN9260 product line brings you rapid availability of a standard filter associated with the necessary safety acceptances. Standard IEC connector filters are a practical solution helping you to pass EMI system approval in a short time. A wide selection on amperage ratings, output connections, mounting possibilities and filters for medical applications are designed to offer you the desired solution.

# **Features and Benefits**

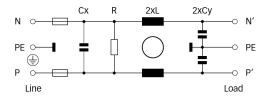
- Exceptional conducted attenuation performance, based on chokes with high saturation resistance and excellent thermal behavior
- FN9260 B versions comply with the requirements of 1MOP acc. to IEC/EN 60601-1 for creepage and clearance, leakage current and high potential testing
- Versions up to 10 A are available with fuse holder for one or two fuses
- Custom-specific versions are available on request

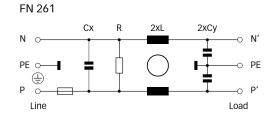
# **Typical Applications**

- Portable electrical and electronic equipment
- Medical equipment
- Small to medium-sized machines and household equipment
- Single-phase power supplies, switch-mode power supplies
- Test and measurement equipment

# Typical electrical schematic

FN 9260 (B types without Y-capacitors)



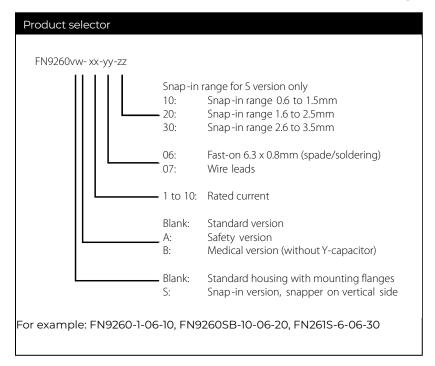


# **Filter Selection Table**

Filter	Buy	Rated current	Leakage current*	Inductance**	Capacitance** Resista		Resistance**	Output connections		Fuses***	Weight
		@ 40°C (25°C)	@ 250 VAC/50 Hz	L	Cx	Су	R				
			(@ 120 VAC/60 Hz)			-					
									Ł.		
		[ <b>A</b> ]	[mA]	[mH]	[μ <b>F</b> ]	[nF]	[kΩ]			[Qty]	[g]
FN9260v-1-yy-zz	₩	1 (1.2)	0.31 (0.18)	5.3	0.1	2.2	1000	-06	-07	2	55
FN9260v-2-yy-zz	₩	2 (2.3)	0.31 (0.18)	2.7	0.1	2.2	1000	-06	-07	2	55
FN9260v-4-yy-zz	₩	4 (4.6)	0.31 (0.18)	1.0	0.1	2.2	1000	-06	-07	2	55
FN9260v-6-yy-zz	¥	6 (6.9)	0.31 (0.18)	0.3	0.1	2.2	1000	-06	-07	2	55
FN9260v-10-yy-zz	\#_	10 (11.5)	0.31 (0.18)	0.2	0.1	2.2	1000	-06	-07	2	55
FN9260vA1-1-yy-zz	₩	1 (1.2)	0.03 (0.02)	5.3	0.1	0.22	1000	-06	-07	2	55
FN9260vA-2-yy-zz	₩	2 (2.3)	0.07 (0.04)	2.7	0.1	0.47	1000	-06	-07	2	55
FN9260vA-4-yy-zz	₩	4 (4.6)	0.07 (0.04)	1.0	0.1	0.47	1000	-06	-07	2	55
FN9260vA-6-yy-zz	₩	6 (6.9)	0.07 (0.04)	0.3	0.1	0.47	1000	-06	-07	2	55
FN9260vA-10-yy-zz	\₩	10 (11.5)	0.07 (0.04)	0.2	0.1	0.47	1000	-06	-07	2	55
FN9260vB-1-yy-zz	¥	1 (1.2)	0.00	5.3	0.1		1000	-06	-07	2	55
FN9260vB-2-yy-zz	¥	2 (2.3)	0.00	2.7	0.1		1000	-06	-07	2	55
FN9260vB-4-yy-zz	¥	4 (4.6)	0.00	1.0	0.1		1000	-06	-07	2	55
FN9260vB-6-yy-zz	¥	6 (6.9)	0.00	0.3	0.1		1000	-06	-07	2	55
FN9260vB-10-yy-zz	₩	10 (11.5)	0.00	0.2	0.1		1000	-06	-07	2	55
FN261v-1-06-zz	¥	1 (1.2)	0.31 (0.18)	5.3	0.1	2.2	1000	-06		1	55
FN261v-2-06-zz	¥	2 (2.3)	0.31 (0.18)	2.7	0.1	2.2	1000	-06		1	55
FN261v-4-06-zz	¥	4 (4.6)	0.31 (0.18)	1.0	0.1	2.2	1000	-06		1	55
FN261v-6-06-zz	¥	6 (6.9)	0.31 (0.18)	0.3	0.1	2.2	1000	-06		1	55
FN261v-10-06-zz	₩	10 (11.5)	0.31 (0.18)	0.2	0.1	2.2	1000	-06		1	55

<sup>\*</sup> Leakage current under normal operating conditions (acc. to IEC60939-3). Note: if the neutral line is interrupted, worst case leakage could reach twice this

<sup>\*\*\*</sup> Fuses are not included in the filter and need to be selected according to application

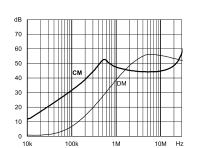


<sup>\*\*</sup> Tolerances apply: Inductance: -30/+50%, Capacitance: ±20%, Resistance: ±10%

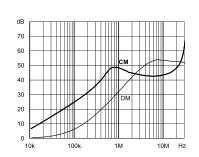
# **Typical Filter Attenuation**

Per CISPR 17; DM (differential mode)=50  $\Omega$ /50  $\Omega$  sym; CM (common mode)=50  $\Omega$ /50  $\Omega$  asym

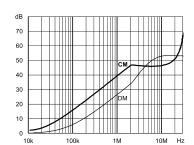
FN261/ FN9260: 1 A type



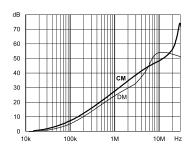
FN261/ FN9260: 2 A type



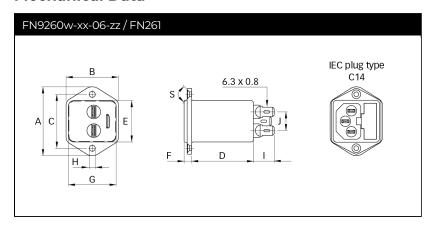
FN261/ FN9260: 4 A type

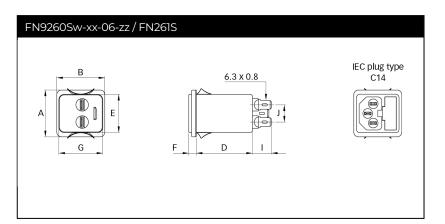


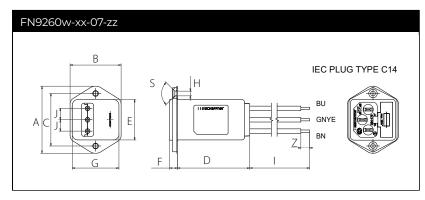
FN261/ FN9260: 6 and 10 A types

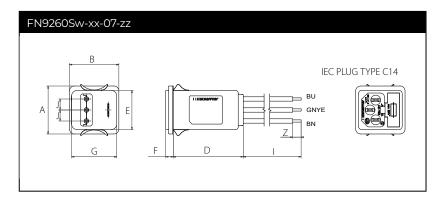


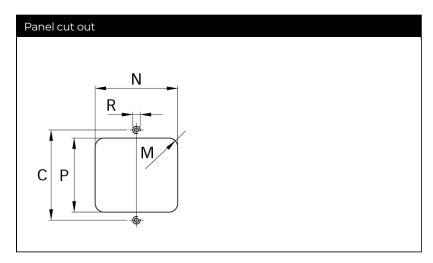
# **Mechanical Data**

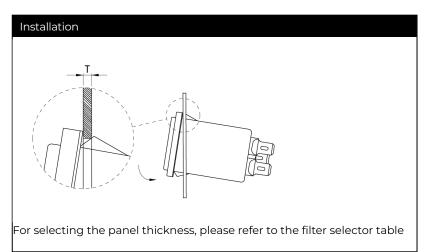












# **Dimensions**

	FN9260vw-xx-06-zz FN261	FN9260vw-xx-07-zz	FN9260Sw-xx-06-zz FN261	FN9260Sw-xx-07-zz	
	Fast-On	Wire leads**	Fast-On	Wire leads**	Tolerances
Α	46	46	34	34	±0.3
В	35	35	35	35	±0.3
С	36	36			±0.3
D	41	50	41	50	
E	27.8	27.8	27.8	27.8	+0.3/-0
F	5.5	5.5	5.5	5.5	±0.3
G	32	32	32	32	+0.3/-0
Н	Ø3.2	Ø3.2			±0.1
1	14±0.5	160±5**	14±0.5	160±5**	
J	12.5	7.8	12.5	7.8	
М	R ≤3.5	R ≤3.5	R ≤3.5	R ≤3.5	
N	33 +0.3/-0	33 +0.3/-0	33 +0.2/-0	33 +0.2/-0	
P	29 ±0.3	29 ±0.3	29.5 ±0.2	29.5 ±0.2	
R*	МЗ	M3			
S	90°	90°			
z		6		6	

<sup>\*</sup>Recommended torque for M3 (90° countersunk flat head) is 0.5 Nm \*\* 1 A - 6 A - AWG18; 10 A - AWG16

All dimensions in mm; 1 inch = 25.4 mm / Tolerances according: ISO 2768-m/EN 22768-m

Please visit  $\underline{www.schaffner.com}$  to find more details on filter connections.

# **Accessories**

# IL 13P IEC C13 Rewireable Connectors with Locking System



The locking system has a tensile force of typical 300N. It is recommended to use it with flange mount filters. For details refer to our Application Note "Using IEC Lock Power Cords with IEC Inlets

Schaffner power connector with IEC lock guard against accidental disconnection of all electrical appliances with an IEC inlet. No exchange or modification of the IEC inlet or IEC inlet filter system is needed. Easy retrofit .for all electronic equipments and devices

Technical Data Sheet >

# IL 13P IEC C13 Rewireable Angled Connectors with Locking System



- Protects appliances that are vulnerable to vibration
- Connector cannot be accidentally pulled or vibrated out of the inlet
- Space availability/constraints
- Different angles for ease of access
- Space saving
- Release locking mechanism
- Prevents accidental disconnection

Technical Data Sheet >

# Power Cord with angled Locking System C13



- Protects appliances that are vulnerable to vibration
- Connector cannot be accidentally pulled or vibrated out of the inlet
- Space availability/constraints
- Different angles for ease of access
- Space saving
- Release locking mechanism
- Prevents accidental disconnection

Technical Data Sheet >

# Headquarters, Global Innovation and Development

# **Switzerland**

# **Schaffner Group**

Industrie Nord Nordstrasse 11e

Luterbach

+41 32 681 66 26

info@schaffner.com

find your local partner within Schaffner's global network <u>schaffner.com</u>

# © 2022 Schaffner Group

The content of this document has been carefully checked and understood. However, neither Schaffner nor its subsidiaries assume any liability whatsoever for any errors or inaccuracies of this document and the consequences thereof. Published specifica-tionsw are subject to change without notice. Product suitability for any area of application must ultimately be determined by the customer. In all cases, products must never be operated outside their published specifications. Schaffner does not guarantee the availability of all published products. This disclaimer shall be governed by substantive Swiss law and resulting disputes shall be settled by the courts at the place of business of Schaffner Holding AG. Latest publications and a complete disclaimer can be downloa-ded from the Schaffner website. All trademarks recognized.

# Sales and Application Centers

# Schaffner EMC Ltd. Shanghai

T20-3 C No 565 Chuangye Road Pudong district

201201

Shanghai +86 2138139500

cschina@schaffner.com

# **Finland**

# **Schaffner Oy**

Sauvonrinne 19 H

8500

Lohja

+358 50 468 7284

finlandsales@schaffner.com

### **France**

# Schaffner EMC S.A.S.

16-20 Rue Louis Rameau

95875

Bezons

+33 1 34 34 30 60

francesales@schaffner.com

# Germany

# **Schaffner Deutschland GmbH**

Schoemperlenstrasse 12B

76185

Karlsruhe

+49 721 56910

germanysales@schaffner.com

# India

# Schaffner India Pvt. Ltd

Reaus World Trade Centre

WTC 22nd Floor Unit No 2238 Brigade

Gateway Campus 26/1 Dr. Rajkumar Road

Malleshwaram (W)

560055

Bangalore

+91 8067935355

indiasales@schaffner.com

# Schaffner EMC S.r.l.

Via Ticino, 30

20900

Monza (MB)

+39 039 21 41 070

italysales@schaffner.com

# Japan

# Schaffner EMC K.K.

ISM Sangenjaya 7F

1-32-12 Kamiuma Setagaya-ku

154-0011

Tokyo

+81 3 5712 3650

japansales@schaffner.com

# Singapore

# Schaffner EMC Pte Ltd.

Blk 3015A Ubi Road 1 #05-09 Kampong Ubi

Industrial Estate

Singapore

+65 63773283

singaporesales@schaffner.com

# Schaffner EMC España

Calle Caléndula 93 Miniparc III Edificio E El

Soto de Moraleja Alcobendas

28109

Madrid

+34 917 912 900

spainsales@schaffner.com

# Sweden

# Schaffner EMC AB

Östermalmstrora 1

114 42

Stockholm

+46 8 5050 2425

swedensales@schaffner.com

# **Switzerland**

# **Schaffner EMV AG**

Industrie Nord

Nordstrasse 11e 4542

Luterbach

+41 32 681 66 26

switzerlandsales@schaffner.com

# Schaffner EMV Ltd.

U-Town

20 Floor-2 No 97 Section 1 XinTai 5th Road

Xi7hi District

New Taipei City

+886 226975500

taiwansales@schaffner.com

# **Thailand**

# Schaffner EMC Co. Ltd.

Sathorn Square Tower

Room 3780 37FL 98 North-Sathorn Rd Silom

Bangrak

Banakok

+66 621056397

thailandsales@schaffner.com

# **United Kingdom**

# Schaffner Ltd.

Suite 1 Oakmede Place

Terrace Road RG42 4JF

Binfield +44 118 9770070

uksales@schaffner.com

# **United States**

# Schaffner EMC Inc.

52 Mayfield Avenue Edison. New Jersev

+1 732 225 9533

usasales@schaffner.com

# **Mouser Electronics**

**Authorized Distributor** 

Click to View Pricing, Inventory, Delivery & Lifecycle Information:

# Schaffner:

FN9260S-4-06-20 FN9260SB-4-06-10 FN9260SB-6-06-20 FN9260-6-06 FN9260-4-06 FN9260-1-06 FN9260B-6-06 FN9260B-4-06 FN9260B-2-06 FN9260B-2-06 FN261-2-06 FN261-1-06 FN261-4-06 FN261-6-06 FN261-10-06 FN261S-1-06-10 FN261S-2-06-10 FN261S-4-06-10 FN261S-4-06-20 FN261S-6-06-10 FN9260B-10-06 FN9260A-2-06 FN9260A-4-06 FN9260A-10-06 FN9260A-1-06 FN9260B-1-06 FN9260B-1-06 FN9260B-1-06 FN9260S-1-06-10 FN9260S-1-06-10 FN9260S-1-06-10 FN9260S-1-06-30 FN9260SB-2-06-10 FN9260SB-2-06-10 FN9260SB-1-06-30 FN9260SB-2-06-10 FN9260SB-2-06-30 FN9260S-10-06-20 FN9260SB-6-06-10 FN9260SB-10-06-10 FN9260SA-10-06-30 FN9260B-10-07 FN9260B-1-07 FN9260B-1-07 FN9260B-1-07 FN9260B-1-07 FN9260B-1-07 FN9260S-10-07-10 FN9260S-1-07-10 FN9260S-2-07-10 FN9260SB-2-07-10 FN9260SB-6-07-10 FN9260SB-1-07-10 FN9260SB-2-07-10 FN9260SB-6-07-10 FN9260SB-6-07-1