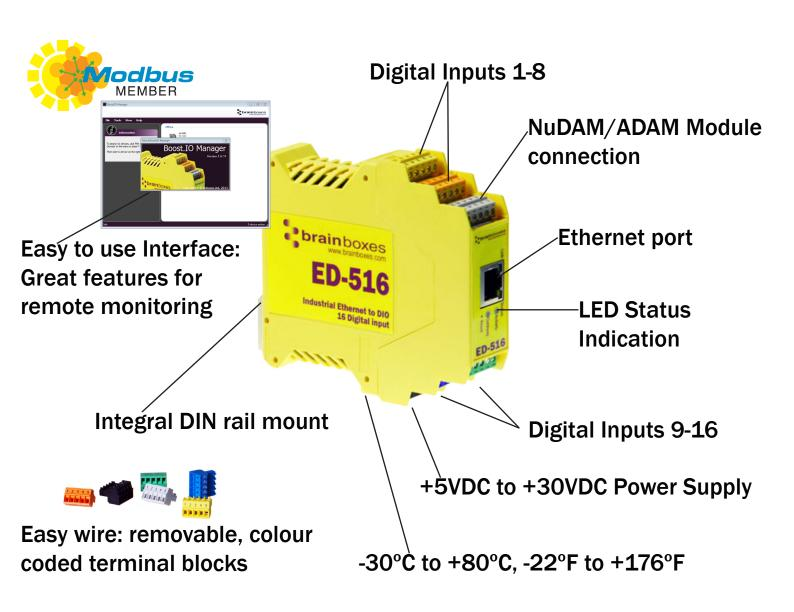


Ethernet to Digital In ED-516

ED-516 ETHERNET TO Digital IO 16 Inputs

ED-516

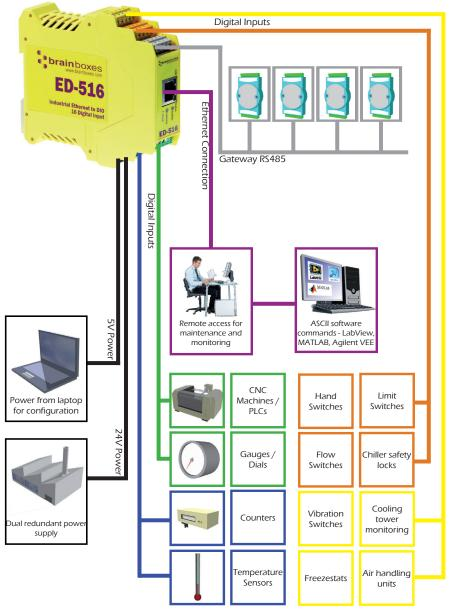
- 16 Digital Inputs
- Monitor any input from TTL to high voltage high current industrial devices
- 0 to 30 Volt inputs ideal for dry/Volt free contacts or wet contacts
- Supports Modbus TCP protocol



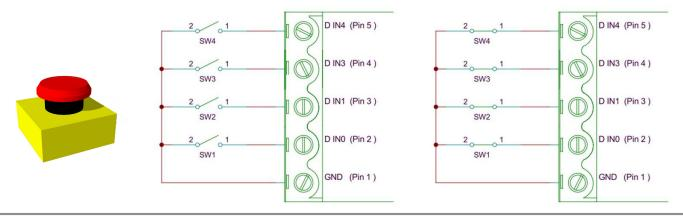




Usage Model for ED-516



Dry/Volt free Contact Example



+44(0) 151 220 2500 sales@brainboxes.com www.brainboxes.com



Specification

Input Channels 16 non-isolated input channels

Low Logic Level 0V to +1.0V High Logic Level +2.0V to +30V

NPN/PNP One jumper configures all inputs with either pull-up for NPN (contact closes to

OV) type sensors, or pull-down for PNP (close to V+) type sensors

Input counting User programmable – counts positive or negative transitions

Up to 250Hz count rate

16-bit (65335 count) or 32-bit (4.2 billion count) counters

Counter values persist over power-off periods

Input latching Triggered by user programmable positive or negative edges, stays true until

acknowledged

Debouncing User programmable debouncing for noisy contact inputs

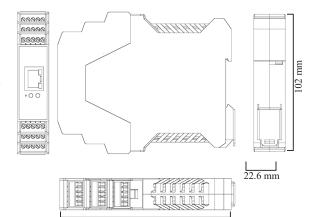
IP-20 rated non-conducting polyamide case Integrated DIN rail mount with functional earth connection

Slim shape has a small foot print for when DIN rail space is a premium

Removable screw terminal blocks make installation easier and quicker

Colour coded blocks and ports prevents incorrect connection

Numbered Pins simplifies wiring and removes confusion



Screw Terminals 3.5mm pitch, #22 - #14, 0.5mm²-2.5mm² pin power supply

Wire Thickness 0.150 inch, 3.81mm, 20 pins, 12+8 screw terminals, #26 - #16 AWG,

0.14mm²-1.3mm²

Operating Temperature +30°C to +80°C, -22°F to +176°F Storage Temperature +30°C to +85°C, -40°F to +185°F

Ambient Relative Humidity 5 to 95% (non-condensing)

Monitor CPU temperature via the web interface or programmatically using ASCII commands.

Redundant dual power input allows a second power supply to be fitted as a back-up to prevent down time should one power source fail.

Can use a 5 Volt power from any computer USB port via optional accessory cable PW-650 - Useful for configuring the device from a laptop in the field.

Power Consumption 2.5 Watt Max

Power Supply input Unregulated +5VDC to +30VDC, reverse polarity protection

ED-516 Ethernet 16 DI



Isolation 1500 VRMS Magnetic isolation from Ethernet

Ethernet Port 1 x RJ45 jack, 10/100Mhz autosensing, crossover auto sensing (Auto

MDIX)

Protection 1,500 Volts magnetic isolation between I/O ports and network

Network Protocols ICMP, IP, TCP, DHCP, Telnet, HTTP Ethernet 10BaseT / 100BaseTX Connection to Network

Webserver Configure IP address, monitor state of I/O lines, set the Watchdog Timers Output

Interface Reset Value, Set Power on digital output value

Programming No device driver needed, just open a TCP connection and send simple ASCII Interface

or Modbus commands. Software drivers give local COM Port interface for

communication.

Utility Programs Find device, configure IP address, test communication with console

Industry Standard Modbus TCP Protocol:

Device works as a Modbus TCP server. Modbus TCP can be used on the input and output lines. **Examples include:**

	Modbus access	Supported Modbus	Logical	984 style	IEC 61131
	type	function codes	address	address	address
Read digital inputs	Coil	1	0x0020	00033	%M32
Read digital inputs	Discrete input	2	0x0000	10001	n/a
Read digital inputs	Input register	4	0x0020	30033	n/a
Read DI counter values	Input register	4	0x0000	30001	n/a
Read DI counter values	Holding register	3	0x0000	40001	%MW0
Clear DI counters	Coil	5, 15	0x0200	00513	%M512

Familiar ASCII Command Protocol:

When not using Modbus the ED range of devices can use the de facto industry standard ASCII command protocol implemented in the popular ADAM/NuDAM/EDAM modules. Examples include:

\$01M	read the name of device address 01
!01ED-588	device 01 replies that its name is ED-588
\$01F	read firmware version number of device address 01
!012.54	firmware version of device 01 is 2.54
@01	read digital input output status of device 01
>1A45	device 01 digital input data= 1A (=00011010) digital output data = 45 (=01000101)
\$012	read configuration of device 01
!01400500	device 01 40=typecode, 05 =gateway RS485 port is at 4800 Baud, 00=No checksum

ED-516 Ethernet 16 DI



COM Port on Windows

On a PC running the Microsoft Windows family of OS's the ED Boost.IO Manager provides a standard COM port interface so enabling thousands of proven legacy

applications to work straight out of the box.

Industry Standard **Packages** The COM port based driver means that ED-xxx devices are completely compatible

with all popular packages such as: LabView, MATLAB, Agilent VEE.

Software

APIs and sample program code for: Microsoft .NET, C#, Visual Basic, C++,

Platforms

JavaScript, PHP, Java, Objective-C

Devices Supported The ED sample codes running on Operating Systems such as Windows XP, Server 2008, Server 2012, Windows 7, Windows 8, and Linux based systems such as Android and Raspberry Pi allow you to run your applications on Servers, Desktops, Laptops, Tablets, Phones or low cost embedded devices, almost any device you

Configuration **Options**

Windows Utility, Web Interface: Boost.IO driver provides familiar Serial COM port

interface

05

Legacy COM porty drivers for: Microsoft Windows 10 32 bit & 64 bit Editions / Compatibility Microsoft Windows 8 32 bit & 64 bit Editions / Microsoft Windows 7 32 bit &

64 bit Editions / Windows Server 2008 32 bit & 64 bit Editions / Server 2012/ Windows Server 2008 & Windows Server 2000/ Windows Vista 32 bit & 64 bit Editions / Windows Server 2003 32 bit & 64 bit Editions. TCP and web browser

interface for other OS's & Linux, e.g. Android, Raspberry Pi

Industry **Approvals** C-Tick, AEO (C-TPAT), WEEE, RoHS

Microsoft Approvals & Signed Drivers Microsoft Certified Gold Partner Windows 10 32 bit & 64 bit Editions Windows 8 32 bit & 64 bit Editions Windows 7 32 bit & 64 bit Editions

Windows Server 2008 32 bit & 64 bit Editions Windows Server 2008 & Windows 2000

OEM option

Available for bulk buy OEM

Made In

Manufactured in the UK by Brainboxes

Customisable

Brainboxes operate a 'Perfect Fit Custom Design' policy for volume users. More

info: sales@brainboxes.com

Warranty

Lifetime - online registration required

Support

Lifetime Web, Email and Phone Support from fully qualified, friendly staff who

work in and alongside the Product Development Team

ED-516 Ethernet 16 DI



Packaging Installation CD (with manual, Microsoft signed drivers & utilities), Quick Start

Guide

Device Ethernet 16 DI

0.215 kg, 0.47 pounds **Packaged**

Weight

Packaged Dims 235(I) x 170(w) x 62(h) mm, 9.25(I) x 6.69(w) x 2.44(h) inches

837324003185 GTIN Universal

Code

















































ED Range

Remote I/O products available in a range of formats and specifications

www.brainboxes.com

Microsoft



PW-600

Power supply with connectors for UK, USA, EU and AUS mains socket. 'Tails' are suitable for connecting to screw terminal blocks.



PW-650

Power supply with USB connector and pre-wired screw terminal block. Suitable for use with 5V USB ports.



MK-588

6 coloured PCB connectors. Individually numbered pins; 5 x 3.5mm pitch screw connections with tension sleeve.