

NOTES:

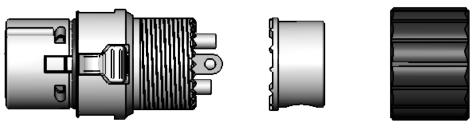
- 1. CONNECTOR, HANDLE AND STRAIN RELIEF ARE SHIPPED UNASSEMBLED ONE EACH PER BAG.
- 2. MATERIALS:

HANDLE PLASTIC - THERMOPLASTIC
STRAIN RELIEF - THERMOPLASTIC
HOUSING - ZINC ALLOY, NICKEL PLATED OR BLACK
INSULATOR - THERMOPLASTIC, GREEN OR BLACK
GROUND TERMINAL - SPECIAL COPPER ALLOY
CONTACT PINS - SPECIAL COPPER ALLOY, SILVER PLATED OR GOLD PLATED

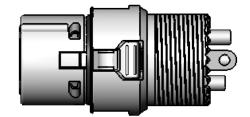
3. THESE PRODUCTS ARE ROHS COMPLIANT.

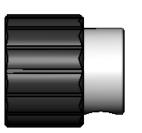
					Y-										
					STAR SYMBOL DENOTES CRITICAL DIMENSION	THIS DRAWING DESCRIBES A DESIGN CONSIDERED PROPRIETARY IN NATURE, DEVELOPED AND MANUFACTURED BY SWITCHCRAFT INC. AND IS RELEASED ON A CONFIDENTIAL BASIS FOR IDENTIFICATION PURPOSES ONLY.									
					UNLESS OTHERWISE SPECIFIED	SIZE	SIZE WIDTH MULT			LBS/M		TEME	PER		
					1. ALL DIMENSIONS IN INCHES - TWO PLACE DECIMALS ±0.01 - THREE PLACE DECIMALS ±0.005	FINISH				MATERIAL					
					- ANGLES +1°	SPEC No.				SPEC No.					
	+				- ALL DIA. CONCENTRIC WITHIN 0.005 T.I.R.	FIRST USED ON SCAL			SCALE	-Swilehereff					
					2. FEATURES ON THE SAME CENTERLINE			1.5:1	\bigcirc					√GL® '	
					MUST BE ALIGNED WITHIN ±0.002	DATE DRAWN	BY	CHKD	APVD						
						10 10 17	CDC	SRC	SRC						
Α	28044	07-06-18	PC	TJK	3. REMOVE ALL BURRS	12-13-17	SRC	12-13-17	12-13-17		SHEET	1	OF	2	
RE\	/ ECO NUMBER	DATE	BY	APVD		NAME FEMALE XLR, LOW PROFILE, RO			EILE DAUG	PART No.					REV
	REVISIONS				DO NOT SCALE DRAWING	RIGHT ANGLE				AAA3F_LP_SERIES				Α	

(CUSTOMER DRAWING)

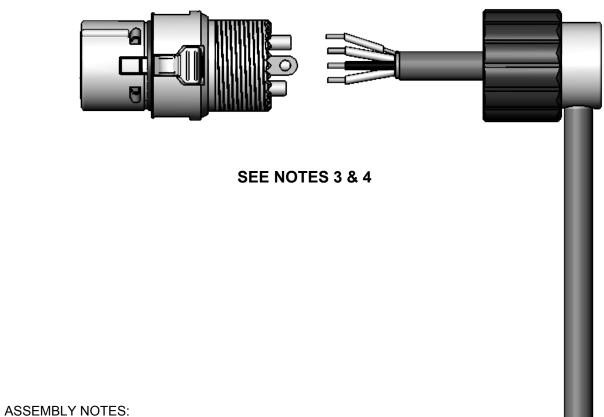




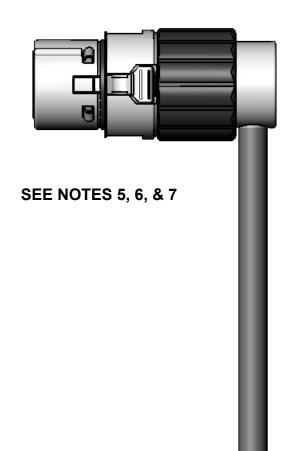




SEE NOTE 2



- 1. PARTS AS RECEIVED.
- 2. PUSH STRAIN RELIEF INTO HANDLE AS SHOWN.
- 3. FEED CABLE THROUGH HOLE IN STRAIN RELIEF. (3 CONDUCTOR 24 OR 26 GA. WITH OR WITHOUT SHIELD 0.145 TO 0.205 O.D.)
- 4. STRIP WIRES MINIMUM LENGTH AS NECESSARY (TWIST AND INSULATE SHIELD IF NECESSARY).
- 5. SOLDER WIRES TO CONTACT PINS AND GROUND TERMINAL.
- 6. PUSH HANDLE AND STRAIN RELIEF UP TO CONNECTOR THREAD. TAKE CARE TO ORIENTATE THE WIRE EXIT AREA TO YOUR LIKEABLE POSITION.
- 7. CAREFULLY SCREW THE HANDLE ONTO THE CONNECTOR UNTIL TIGHT.



CUSTOMER DRAWING)

SCALE 1.5:1		(GL®
DATE DRAWN		
5-24-18	SHEET 2 OF 2	
DRAWN BY SRC	PART No. AAA3F_LP_SERIES	REV A