

# SLF10145T-100M2R5-PF

Applications

Commercial Grade

Feature

Wire Wound

Shield

Magnetic Shield

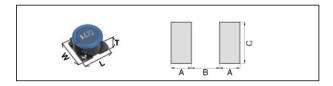
Ferrite Core

Series

SLF Series / SLF10145 Type

Status

Production









Size	
Length(L)	10.10mm +/-0.30mm
Width(W)	10.10mm +/-0.30mm
Thickness(T)	4.50mm +/-0.30mm
Recommended Land Pattern (A)	2.50mm Nom.
Recommended Land Pattern (B)	5.60mm Nom.
Recommended Land Pattern (C)	3.20mm Nom.

Electrical Characteristics	
Inductance	10uH +/-20% at 1kHz
Rated Current (L Change) [Max.]	3A (10% Down)
Rated Current (Temperature Rise) [Max.]	
DC Resistance [Nom.]	36.4mΩ
DC Resistance [Max.]	43.7mΩ

Other	
Operating Temp. Range (Including Self-Temp. Rise)	-40 to 105degC
Soldering Method	Reflow, Iron Soldering
AEC Q200	No
Packing	Blister (Plastic)Taping [330mm Reel]
Package Quantity	500Pcs Min.
Weight	1.3g

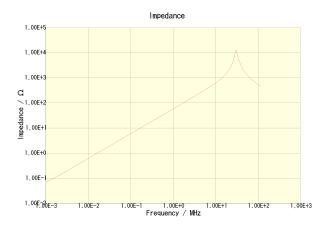
<sup>•</sup>This PDF document was created based on the data listed on the TDK Corporation website.

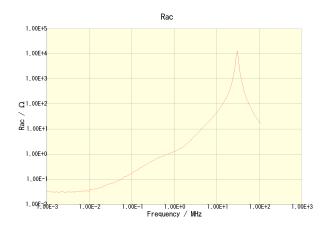
<sup>•</sup>All specifications are subject to change without notice.



## SLF10145T-100M2R5-PF

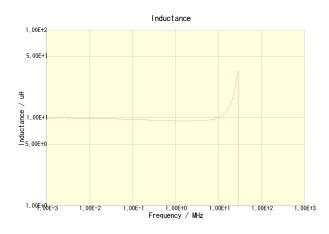
# Characteristic Graphs (This is reference data, and does not guarantee the product's characteristics.)

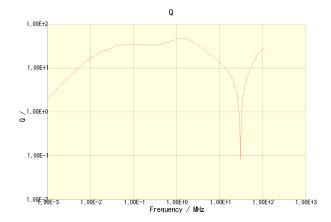




SLF10145T-100M2R5-PF







SLF10145T-100M2R5-PF

SLF10145T-100M2R5-PF

<sup>•</sup>This PDF document was created based on the data listed on the TDK Corporation website.

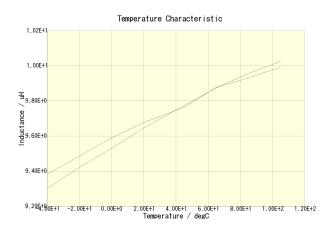
<sup>•</sup>All specifications are subject to change without notice.



## SLF10145T-100M2R5-PF

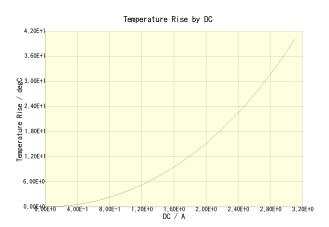
# Characteristic Graphs (This is reference data, and does not guarantee the product's characteristics.)





SLF10145T-100M2R5-PF(Amb. Temp. = 20degc)

SLF10145T-100M2R5-PF(DC = 0A) SLF10145T-100M2R5-PF(DC = 1.25A)



SLF10145T-100M2R5-PF(Amb. Temp. = 20degc)

<sup>•</sup>This PDF document was created based on the data listed on the TDK Corporation website.

<sup>•</sup>All specifications are subject to change without notice.