
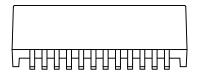





## NOTES:

- ROHS COMPLIANT
- 2. HEADER: THERMOSET PLASTIC MATERIAL WITH FLAMMABILITY RATING UL 94V-0 OR BETTER.
- 3. STORAGE TEMPERATURE: -50°C TO +125°C
- 4. COMPLIANCE TO J-STD:
  - A. J-STD-002: SOLDERABILITY AT 245°C REFLOW PROFILE
  - B. J-STD-020: LEVEL 1, NO MOISTURE SENSITIVE
  - C. J-STD-075: R7, 245°C MAXIMUM THROUGH REFLOW SOLDER
- 5. TO ORDER TAPE & REEL PACKAGING ADD A "T" SUFFIX TO THE PART NUMBER(i.e HX6098NL BECOMES HX6098NLT).







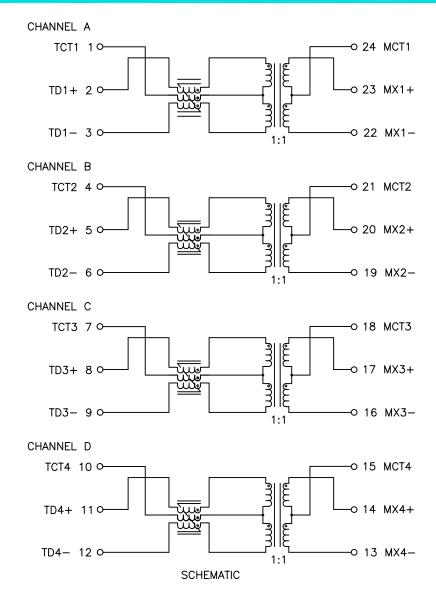
FINAL OUTLINE

@ Copyright, 2017. Pulse Electronics Corp. All rights reserved. Pulse confidential & proprietary. (04/28/17)

PRODUCT DESCRIPTION	TLA DRAWING	PS DRAWING	SHEET	PART NO.	DATASHEET REV.
MDL,SIN,1GPP,1:1,SM,TU	HX6098NL-11	PS-2473.001-A	1 OF 3	HX6098NL	D







## ELECTRICAL CHARACTERISTICS AT +25°C UNLESS OTHER SPECIFIED MEETS IEEE 802.3 SPECIFICATION

PARAMETER		SPECIFICATIONS				
OPERATING TEMPERATURE	-40°C TO +85°C					
TURNS RATIO	1.00 ± 2%					
INTERWINDING CAPACITANCE (Cww)	20 pF TYP. @ 1 MHz					
LEAKAGE INDUCTANCE (LL)	250 nH TYP. @ 100 kHz, 100 mV					
TURNS RATIO	1.00 ± 2%					
	100 KHz	1-100 MHz	125 MHz			
INSERTION LOSS	-1.2 dB MAX	-1.0 dB MAX	-2.0 dB MAX			
RETURN LOSS	1-40 MHz	40-100 MHz				
$(Z OUT = 100 OHM \pm 15\%)$	-16 dB MIN	-10+20*LOG <sub>10</sub> (f/80 MHz) dB MIN				
INDUCTANCE (OCL) (MEDIA SIDE, -40 TO +85°C)	120 uH MIN (MEASURED AT 100 KHz, 100 mVRMS) WITH 28 mA DC BIAS					
	1 MHz	10-100 MHz				
CROSSTALK, ADJACENT CHANNELS	-50 dB MIN	-55+22*LOG <sub>10</sub> (f/10) dB MIN				
COMMON MODE	2 MHz	30-200 MHz				
REJECTION RATIO	-50 dB MIN	-15+20*LOG <sub>10</sub> (f/200) dB MIN				
DC RESISTANCE, 1/2 WINDING	.30 OHMS MAX.					
DC CURRENT/ VOLTAGE RATING	1.37A MAX @ 57 V (CONTINUOUS)					
DC RESISTANCE BALANCE	±.05 OHMS MAX (CENTER TAP SYMMETRY)					
INPUT — OUTPUT ISOLATION	1500 VRMS MIN @ 60 SECONDS					

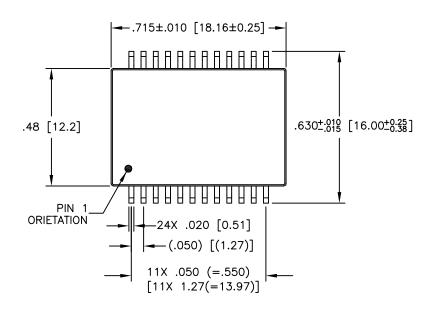
NOTE: f IS FREQUENCY IN MHz.

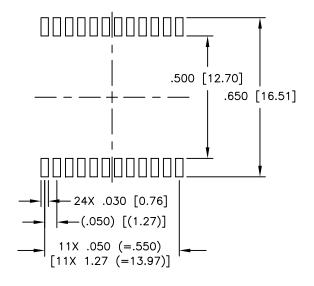
@ Copyright, 2017. Pulse Electronics Corp. All rights reserved. Pulse confidential & proprietary. (04/28/17)

PRODUCT DESCRIPTION	TLA DRAWING	PS DRAWING	SHEET	PART NO.	DATASHEET REV.
MDL,SIN,1GPP,1:1,SM,TU	HX6098NL-11	PS-2473.001-A	2 OF 3	HX6098NL	D

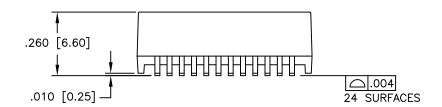


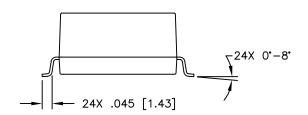






SUGGESTED LAND PATTERN





DIMENSIONS ARE IN INCHES [MILLIMETERS] WITH THE FOLLOWING TOLERANCES: [MILLIMETERS] ARE FOR REFERENCE ONLY. .XX=  $\pm$ .02 [ $\pm$ 0.5] .XXX=  $\pm$ .010 [ $\pm$ 0.25]

© Copyright, 2017. Pulse Electronics Corp. All rights reserved. Pulse confidential & proprietary. (04/28/17)

PRODUCT DESCRIPTION	TLA DRAWING	PS DRAWING	SHEET	PART NO.	DATASHEET REV.
MDL,SIN,1GPP,1:1,SM,TU	HX6098NL-11	PS-2473.001-A	3 OF 3	HX6098NL	D

## **Mouser Electronics**

**Authorized Distributor** 

Click to View Pricing, Inventory, Delivery & Lifecycle Information:

Pulse: