

Product Search Data Sheet

Note: This datasheet may be out of date. Please download the latest datasheet of BLM18SG121TN1# from the official website of Murata Manufacturing Co., Ltd.

"#"at the end indicates the package specification code.

http://www.murata.com/en/products/productdetail?partno=BLM18SG121TN1%23

BLM18SG121TN1#

In Production RoHS

OHS REACH

< List of part numbers with package codes > BLM18SG121TN1B BLM18SG121TN1D BLM18S

BLM18SG121TN1J

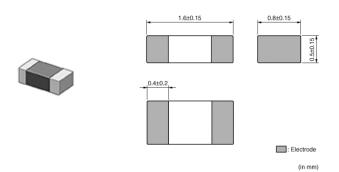


Applications

| Please be sure to read and comply with | |
|--|--|
| these "Precautions for use." | |
| Consumer equipment,Medical | |
| equipment [GHTF A/B/C] except for | |
| implant & surgery & auto injector, | |
| Industrial equipment except for | |
| transportation & facility & energy | |
| equipment | |
| Please refer to Our Website and | |
| specifications, etc. for information about | |
| the performance, functions, quality, | |
| management, and safety required for | |
| the above applications, and use | |
| Products after confirming the | |
| performance and reliability of the actual | |
| Product. | |
| Consumer equipment | |
| | |



Appearance & Shape





Packaging Information

| Packaging | Specifications | Standard Packing Quantity |
|-----------|------------------|---------------------------------|
| В | Bulk(Bag) | 1000 |
| D | 180mm Paper Tape | 10000 |
| J | 330mm Paper Tape | 30000 |



Features

- 1. Low DC Resistance/Large Rated Current
- 2. BLM18S series can be used in high current circuits due to its low DC resistance.
- It can match power lines to a maximum of 6ADC. 3. Ni+Sn plating structure of the external electrodes
- provides excellent solder heat resistance.

Applications

EMI suppression for DC power line



Attention

1. This datasheet is downloaded from the website of Murata Manufacturing Co., Ltd. Therefore, it's specifications are subject to change or our products in it may be discontinued

without advance notice. Please check with our sales representatives or product engineers before ordering.

2. This datasheet has only typical specifications because there is no space for detailed specifications.

Therefore, please review our product specifications or consult the approval sheet for product specifications before ordering





BLM18SG121TN1#

Note: This datasheet may be out of date. Please download the latest datasheet of BLM18SG121TN1# from the official website of Murata Manufacturing Co., Ltd.

http://www.murata.com/en/products/productdetail?partno=BLM18SG121TN1%23

"#"at the end indicates the package specification code.



Specifications

| Shape | SMD |
|------------------------------------|----------------|
| Size Code (in inch) | 0603 |
| Length | 1.6mm |
| Length Tolerance | ±0.15mm |
| Width | 0.8mm |
| Width Tolerance | ±0.15mm |
| Thickness | 0.5mm |
| Thickness Tolerance | ±0.15mm |
| Operating Temperature Range | -55°C to 125°C |
| Mass(typ.) | 0.004g |
| Number of Circuit | 1 |
| Rated Current (at 85°C) | 3A |
| Rated Current (at 125°C) | 1A |
| DC Resistance(max.) | 0.025Ω |
| Impedance (at 100MHz) | 120Ω |
| Impedance (at 100MHz) Tolerance | ±25% |
| Size Code (in mm) | 1608 |

2 of 3

Attention

1. This datasheet is downloaded from the website of Murata Manufacturing Co., Ltd. Therefore, it's specifications are subject to change or our products in it may be discontinued

without advance notice. Please check with our sales representatives or product engineers before ordering.

2. This datasheet has only typical specifications because there is no space for detailed specifications.

Therefore, please review our product specifications or consult the approval sheet for product specifications before ordering.





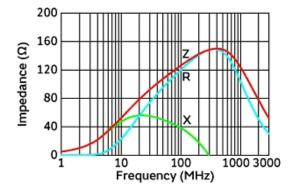
BLM18SG121TN1#

Note: This datasheet may be out of date. Please download the latest datasheet of BLM18SG121TN1# from the official website of Murata Manufacturing Co., Ltd.

http://www.murata.com/en/products/productdetail?partno=BLM18SG121TN1%23

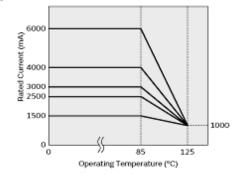
"#"at the end indicates the package specification code.





In operating temperature exceeding +85°C, derating of current is necessary for BLM18SG_T□1 series. Please apply the derating curve shown in chart according to the operating temperature.

Derating of Rated Current



Derating of Rated Current

Impedance-Frequency Characteristics

Equivalent Circuit

3 of 3

Attention

1. This datasheet is downloaded from the website of Murata Manufacturing Co., Ltd. Therefore, it's specifications are subject to change or our products in it may be discontinued

without advance notice. Please check with our sales representatives or product engineers before ordering.

2. This datasheet has only typical specifications because there is no space for detailed specifications.

Therefore, please review our product specifications or consult the approval sheet for product specifications before ordering



⁽Resistance element becomes dominant at high frequencies.)