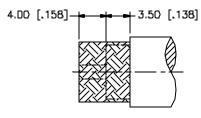
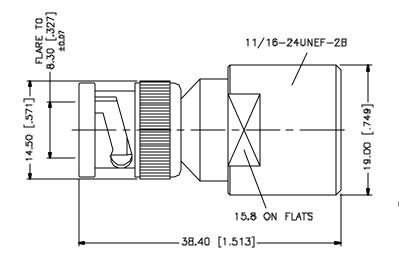
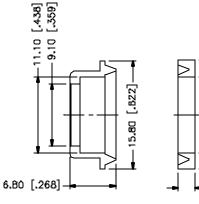
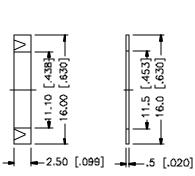
REV.	DATE	DESCRIPTION		
Α	03/1B/05	MODIFY DESCRIPTION — UPDATE DRAWING FORMAT		

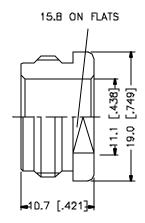


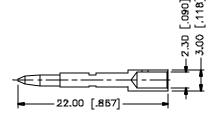
RECOMMENDED CABLE STRIPPING DIM'S











NOTE:

1. CRIMPED CONTACT PIN HEX CRIMP SIZE .1DO\* OR SOLDER.

					ı,
B					IN
7	NUT	BRASS	NICKEL	1	
5	WASHER	BRASS	NICKEL	1	
5	ÇA\$KET	SILICONE	RED	1	
4	BRAID CLAMP	BRASS	NICKEL	1	
3	CONTACT PIN	PHOS. BRONZE	COLD	1	
2	INSULATOR	TEFLÓN	NATURAL	1	
1	SHELL/BODY	BRAS5	NICKEL	1	٦
	DESCRIPTION	MATERIAL	FINI5H	üΤΥ	

UNLESS CHERRISE SPECIFES SMENROUS ARE N ULLIANEERS DISCRIBED IN [] ARE N INCHES AND TO AUSTRACE REPERANCE CHLY.

UNLESS CHIPPANDE SPECIFICATION OF THE REPERANCE CHLY.

0.6 — 8mm ± 0.20mm
B — 30mm ± 0.40mm
30 — 120mm ± 0.50mm

UNLESS CHIPPANDE SPECIFIC TOLLIANEERS TOLLIANEERS SPECIFIC TOLLIANEERS TOLLIANEERS SPECIFIC TOLLIANEERS TOLLIANEERS SPECIFIC TOLLIANEERS SPECIFICATION OF THE SPE

TOLERANGES FOR INCHES ARE:				
$.020315 = \pm 0.007$ $.315 - 1.180 = \pm 0.015$ $7.180 - 4.724 = \pm 0.020$				
DO NOT SCALE DRAWING				

RE ( LY:		APPROVALS	DATE		
<b></b>	DRAWN	C.R.S.	03/18/05		
	CHECKE	)			
	ISSUEII				
,	SHEET	1 OF 1			
	CAD FILE				
,					

## **Amphenol Connex**

PART DESCRIPTION

BNC CLAMP PLUG

(RG-8/U, 213/U, 214/U CABLE)

	PART NO.	112531			
C:/112/112531.DWG	DWG. NO.	112531.DWG	REV. A	SIZE A	SCALE

## **Mouser Electronics**

**Authorized Distributor** 

Click to View Pricing, Inventory, Delivery & Lifecycle Information:

 $\frac{\text{Amphenol}}{\frac{112531}{}}$