16 1610 05

Power supply connectors



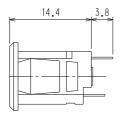
Power supply chassis socket, straight version, with solder eyes, for snap-in front side mounting

State: New

1 of 3 01/2018



16 1610 05

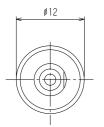


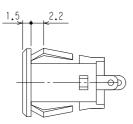
Environmental conditions

Temperature range -20 °C/+70 °C

Materials

Insulating body PA GF, HB according to UL94
Contact spring CuZn/CuSn, nickel-plated



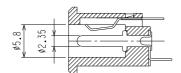




Mechanical data


Diameter opening5,8 mmDiameter center pin2,35 mmMating cycles≥ 3000Insertion force $4-30 \text{ N}^1$ Withdrawal force $4-30 \text{ N}^1$

¹ measured with a gauge plug



Electrical data (at Tamb 20 °C)

 $\begin{array}{ll} \mbox{Contact resistance} & \leq 30 \ \mbox{m} \mbox{\Omega} \\ \mbox{Rated current} & 2 \ \mbox{A} \\ \mbox{Rated voltage} & 24 \ \mbox{V DC} \\ \mbox{Rated impulse voltage} & 500 \ \mbox{V/60 s} \\ \mbox{Insulation resistance} & \geq 100 \ \mbox{M} \mbox{\Omega} \\ \end{array}$

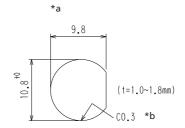


Counterparts

☑ 1633 04 ☑ 1634 02 ☑ NES/J 25

☑ NES/J 250 ☑ XNES/J 250





- *a port in mounting plate
- b for metal plate

2 of 3 01/2018



16 1610 05

| Designation | Pole Number | PU (Pieces) | MDQ (Pieces) |
|-------------|-------------|-------------|--------------|
| 1610 05 | 2 | 250 | |

Packaging:

in bulk, in a cardboard box or a plastic bag

3 of 3 01/2018