



Shown with Packard Connector



FEATURES

- One-Piece Stainless Steel Construction
- Ranges up to 10kpsi or 700bar
- mV or Amplified Outputs
- Ultra-Compact Construction
- Hermetically Isolated Sensor Technology

APPLICATIONS

- Pumps and Compressors
- Hydraulic/Pneumatic Systems
- After Market Automotive
- Tank Pressure in Breathing Apparatuses
- Agriculture Sprayers and Dusters
- Refrigeration Freon and Ammonia Based

The MSP340 pressure transducer from the Microfused[™] line of MEAS is great for high volume, commercial and industrial applications. This series is suitable for measurement of liquid or gas pressure, even for difficult media such as contaminated water, steam, and mildly corrosive fluids.

The transducer pressure cavity is machined from a solid piece of 17-4 PH stainless steel. The standard version includes a 1/4 NPT pipe thread allowing a leak-proof, all metal sealed system. There are no welds or organics exposed to the pressure media. The durability is excellent.

MEAS' proprietary Microfused[™] technology, derived from demanding aerospace applications, employs micromachined silicon piezoresistive strain gages fused with high temperature glass to a stainless steel diaphragm. This approach achieves media compatibility simply and elegantly while providing an exceptionally stable sensor without the p-n junctions of conventional micromachined sensors.

This product is geared to the OEM customer who uses medium to high volumes. The standard version is suitable for many applications, but the dedicated design team at our Transducer Engineering Center stands ready to provide a semi-custom design where the volume and application warrants.

MSP340

SPECIFICATIONS
Low Cost OEM
100% Leak Proof

No O-Rings No Silicon Oil

No Welds

Pressure Transducer



STANDARD RANGES

Range	psig	Range	barg
0 to 50	•	0 to 3	•
0 to 100	•	0 to 7	•
0 to 300	•	0 to 20	•
0 to 500	•	0 to 35	•
0 to 1k	•	0 to 70	•
0 to 3k	•	0 to 200	•
0 to 5k	•	0 to 350	•
0 to 10k	•	0 to 700	•

Intermediary Ranges also available.

PERFORMANCE SPECIFICATIONS

Unless otherwise specified: Supply Voltage: 5.0V, Ambient Temperature: 25°C

PARAMETERS	MIN	TYP	MAX	UNITS	NOTES
Zero Offset Tolerance	-2.0		2.0	%F.S.	1
Span Tolerance	-2.0		2.0	%F.S.	1
Accuracy (combined non linearity, hysteresis, and repeatability)	-1.0		1.0	%F.S.	2
Long Term Stability (1 year)	-0.25		0.25	%F.S.	
Isolation, Body to Any Lead (@250V _{DC})	50			MΩ	
Temperature Error – Zero	-2.0		2.0	%F.S.	
Temperature Error – Span	-2.0		2.0	%F.S.	
Compensated Temperature	0		55	°C	
Operating Temperature	-20		+85	°C	
Storage Temperature	-40		+85	°C	
Pressure Cycles (Zero to Full Scale)	1			Million	
Proof Pressure	2X			Rated	
Burst Pressure	5X		20000PSI	Rated	Whichever is less
Load Resistance (R _L , mV Output)		R _L > 1		MΩ	
Load Resistance (R _L , V Output)		R _L > 5		KΩ	
Shock	50g, 11 msec Half Sine Shock per MIL-STD-202G, Method 213B, Condition A				

Vibration

 $\pm 20g,$ MIL-STD-810C, Procedure 514.2-2, Curve L

For custom configurations, consult factory.

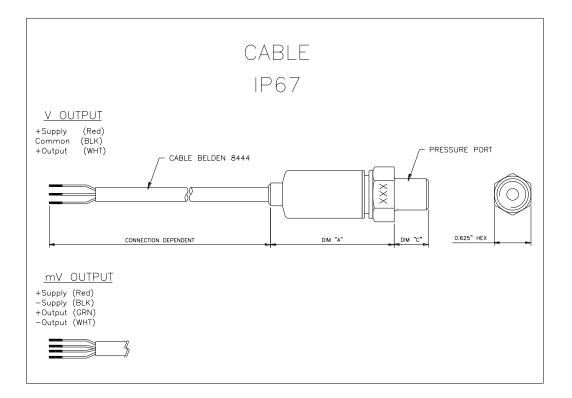
Notes

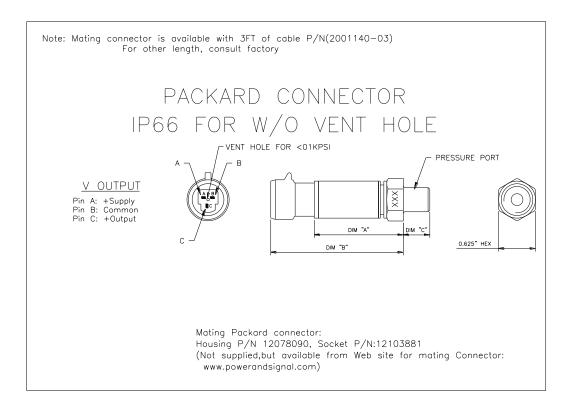
1. Over compensated temperature range.

2. Best fit straight line.



DIMENSIONS







PRESSURE PORT

CODE	PORT	DIM C
2	1/4-19 BSPP	0.47 [11.94]
3	1/8-28 BSPP	0.315 [8.00]
4	7/16-20 UNF MALE SAE J514 STRAIGHT THREAD O-RING BUNA-n70SH-904 D8.92mm X W1383mm	0.385 [9.70]
5	1/4-18 NPT	0.45 [11.43]
6	1/8-27 NPT	0.45 [11.43]
Q	M10X1.0mm	0.394 [10.00]

Connection Type

Code	Connection	Dimensions			
1	Cable, 4 wire Belden #8444, 2 feet				
2	Cable, 4 wire Belden #8444, 4 feet				
3	Cable, 4 wire Belden #8444, 10 feet				
М	Cable, 4 wire Belden #8444, 1 meter	Dim A	1.62 [41.15]		
N	Cable, 4 wire Belden #8444, 2 meter				
Р	Cable, 4 wire Belden #8444, 5 meter				
R	Cable, 4 wire Belden #8444, 10 meter				
4	Packard Metri-Pack Connector	Dim A	1.78 [45.212]		
-	Fackard Well-Fack COMPECION	Dim B	2.52 [64.008]		

OUTPUT OPTIONS

		Supply(V)		
Code	Output	MIN	TYP	MAX
2	0 – 20mV/V (ratiometric)	2.5	5	12
3	0.5 – 4.5V (ratiometric)	4.75	5	5.25
4	1 – 5V	10		30

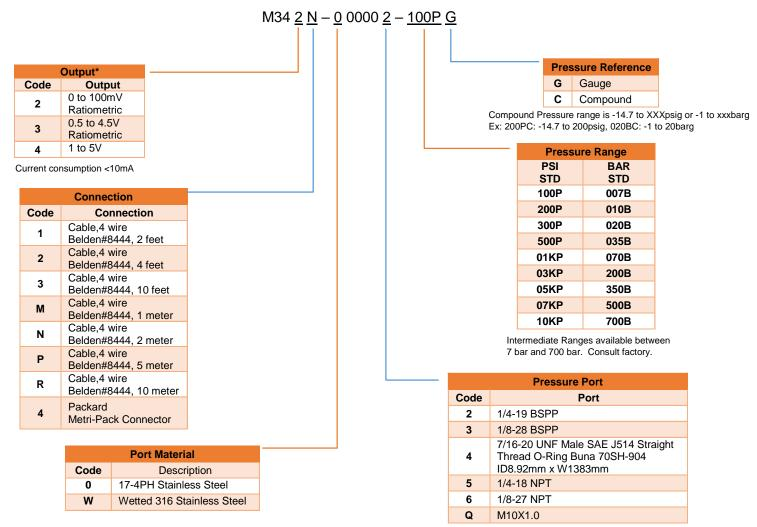
Packard connector not available with mV output.

Wiring Code

Code	Output	+Supply	-Supply	+Out	-Out
2	0 – 20mV/V (ratiometric)	Red	Black	Green	White
3	0.5 – 4.5 V (ratiometric)	Pin A	Pin B [Common]	Pin C	N/A
4	1 – 5 V	Pin A	Pin B [Common]	Pin C	N/A



ORDERING INFORMATION



NORTH AMERICA

Measurement Specialties, Inc., a TE Connectivity Company Phone: +1 800-522-6752 Email: customercare.frmt@te.com

EUROPE

Measurement Specialties (Europe), Ltd., a TE Connectivity Company Phone: +31-73-624-6999 Email: <u>customercare.lcsb@te.com</u>

ASIA

Measurement Specialties (China), Ltd., a TE Connectivity Company Phone: +86 0400-820-6015 Email: customercare.shzn@te.com

TE.com/sensorsolutions

Measurement Specialties, Inc., a TE Connectivity company.

Measurement Specialties, TE Connectivity, TE Connectivity (logo) and EVERY CONNECTION COUNTS are trademarks. All other logos, products and/or company names referred to herein might be trademarks of their respective owners.

The information given herein, including drawings, illustrations and schematics which are intended for illustration purposes only, is believed to be reliable. However, TE Connectivity makes no warranties as to its accuracy or completeness and disclaims any liability in connection with its use. TE Connectivity's obligations shall only be as set forth in TE Connectivity's Standard Terms and Conditions of Sale for this product and in no case will TE Connectivity be liable for any incidental, indirect or consequential damages arising out of the sale, use or misuse of the product. Users of TE Connectivity products should make their own evaluation to determine the suitability of each such product for the specific application.

© 2015 TE Connectivity Ltd. family of companies All Rights Reserved.

Mouser Electronics

Authorized Distributor

Click to View Pricing, Inventory, Delivery & Lifecycle Information:

TE Connectivity:

<u>M3421-000006-500PG</u> <u>M3421-000006-300PG</u> <u>M3431-000006-100PG</u> <u>M3431-000006-300PG</u> <u>M3421-000006-100PG</u> <u>M3431-000006-500PG</u> <u>M3431-000006-01KPG</u> <u>M3421-000006-01KPG</u> <u>M3431-000006-03KPG</u> <u>M3431-000006-03KPG</u> <u>M3431-000006-050PG</u> <u>M3431-000005-100PG</u>