Low-profile 0.6mm thick model with long-life of 5 million cycles

* 2

■ Typical Specifications



Items	Specifications
Rating (max.)	50mA 12V DC
Rating (min.)	10 µA 1V DC
Initial contact resistance	500mΩ max.
Travel (mm)	0.25

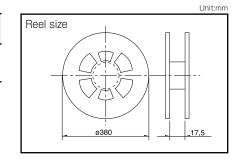
■ Product Line

Product No.	Operating force	Operating direction	Operating life	Minimum order unit (pcs.)		
T TOUGET NO.	Operating force	Operating direction	(5mA 5V DC)	Japan	Export	
SKRRAAE010	1N					
SKRRABE010	1.6N	Top push	5,000,000 cycles	7,000	7,000	
SKRRACE010	2N					

Packing Specifications

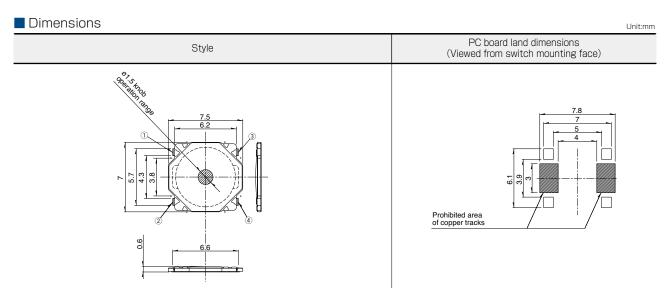
Taping

Number of packages (pcs.)			Tape width	Export package	
1 reel	1 case / Japan	1 case / export packing	(mm)	measurements (mm)	
7,000	56,000	56,000	16	395×395×205	



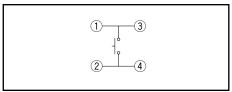
Note

For reels of 330mm diameter, please inquire.



ALPS/ILPINE

■ Circuit Diagram



	Type			;	Sharp Feeling Ty	pe		
	туре		T		Surface Mount	:	T	T
	Series	SKSH	SKRW	SKRM	SKRB	SKRR	SKQG	SKTC
	Photo		•				-	
	Features		Low-	profile		Low-profile and long life	Low-profile	Double action
	Water-proof	_	_	_	_	_	_	•
	Dust-proof	_	_	_	_	_	_	•
	IP standard	_	_	_	_	_	_	67 equivalent
Operatir	Top push	•	•	•	•	•	•	•
directio		_	_	_	_	_	_	_
	W	3.3				7.5		3.4
Dimensio (mm)	ons D	2.9	∃3.7	□4.5	□4.8	7	□5.2	2.2
(11111)	Н	0.	35	0.4	0.55	0.6	1.5	0.62
Operation force coverage	2N to 3N	1	1	1		\$		See the relevant pages for respective product descriptions
	Travel (mm)	0.	15	0.15	5/0.2	0.	25	See the relevant pages for respective product descriptions
G	round terminal	_	_	_	_	_	_	_
Operatin	g temperature range	−30°C t	o +85°C		−40°C to +85°C	C	-40°C to +90°C	−30°C to +85°C
A	utomotive use	_	_	_	•	_	0	_
	Life Cycle	* 2	* 2	* 2	* 2	* 2	* 2	2
	Rating (max.) (Resistive load)		50mA 12V DC					
Electrical	Rating (min.) (Resistive load)		10μA 1V DC					
performance	Insulation resistance		100MΩ min. 100V DC 1min.					
	Voltage proof		100V AC 1min. 250V AC 1min. 100V AC 1mir.			100V AC 1min.		
Durability	Vibration	10 to 55 to 10Hz/min., the amplitude is 1.5mm for all the frequencies, in the 3 direction of X, Y and Z for 2 hours respectively						
Durubiiity	Lifetime	Shall be in accordance with individual specifications.						
	Cold	-40℃ 96h						
Environmental performance	Dry heat	90℃ 96h						
	Damp heat	60°C, 90 to 95%RH 96h						
	Page	201	202	203	204	205	206	207

W : Width. The most outer dimension excluding terminal portion. D : Depth. The most outer dimension excluding terminal portion.

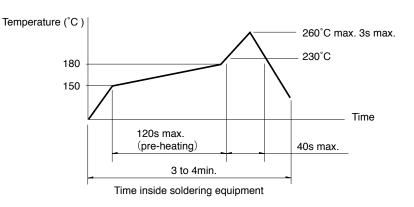
H: Height. The minimum dimension if there are variances.

Notes

- 1. The automotive operating temperature range to be individually discussed upon request.
- 2. lacktriangle Indicates applicability to all products in the series, while \bigcirc indicates applicability to some products in the series.

TACT Switch™ / Soldering Conditions

Condition for Reflow Available for Surface Mount Type. Temperature profile



Notes

- 1. Please confirm the specifications of our product for the detailed condition.
- Soldering conditions differ depending on reflow soldering machines. Prior verification of soldering condition is highly recommended.

■ Conditions for Auto-dip

Available for Snap-in Type and Radial Type.

Items	Condition
Flux built-up	Mounting surface should not be exposed to flux
Preheating temperature	Ambient temperature of the soldered surface of PC board. 100°C max.
Preheating time	60s max.
Soldering temperature	260℃ max.
Duration of immersion	5s max.
Number of soldering	2times max.

SKHH Series

Items	Condition
Flux built-up	Mounting surface should not be exposed to flux
Preheating temperature	Ambient temperature of the soldered surface of PC board. 110°C max.
Preheating time	60s max.
Soldering temperature	260℃ max.
Duration of immersion	5s max.
Number of soldering	2times max.

SKHL Top Push Type, SKQJ Series

Items	Condition
Flux built-up	Mounting surface should not be exposed to flux
Preheating temperature	Ambient temperature of the soldered surface of PC board. 100°C max.
Preheating time	45s max.
Soldering temperature	255℃ max.
Duration of immersion	5s max.
Number of soldering	2times max.

■ Manual Soldering

Items	Condition
Soldering temperature	350℃ max.
Duration of soldering	3s max.
Capacity of soldering iron	60W max.

SKHH, SKHW Series

Items	Condition
Soldering temperature	360°C max.
Duration of soldering	3s max.
Capacity of soldering iron	60W max.

SKTD, SKTG, SKQJ Series

Items	Condition
Soldering temperature	350°C max.
Duration of soldering	3s max.
Capacity of soldering iron	20W max.

Notes

- 1. Prevent flux penetration from the top side of the TACT Switch™.
- 2. Switch terminals and a PC board should not be coated with flux prior to soldering.
- 3. The second soldering should be done after the switch is stable with normal temperature.
- 4. Use the flux with a specific gravity of min 0.81. (EC-19S-8 by TAMURA CORPORATION, or equivalents.)

