
SERIES 600 SWITCHES

SLIDE SWITCHES - MINIATURE



Contact Rating:	Dependent upon contact material
Life Expectancy:	20,000 cycles typical
Contact Resistance:	10 m Ω max. typical @ 2-4 VDC 100mA for both silver and gold plated contacts
Insulation Resistance:	1,000MΩ min.
Dielectric Strength:	1,000 V rms at sea level
Operating Temperature:	-40°C to 80°C

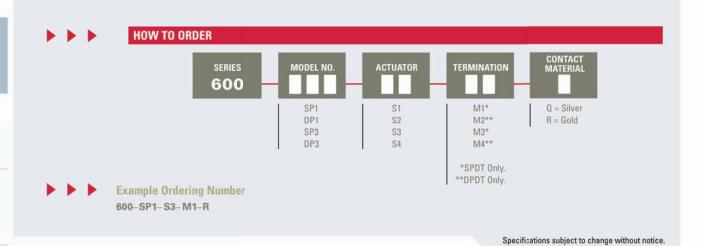
FEATURES & BENEFITS

- ► Single & double pole options
- ► Multiple termination options
- ► Multiple actuator options
- ▶ Plastic switch body housing

APPLICATIONS/MARKETS

- ► Computer servers/peripherals
- ► Consumer electronics
- ► Instrumentation
- ► Test & measurement

MATERIALS		
Housing:	Polybutylene terephthalate (PBT)	
Cover:	Polybutylene terephthalate (PBT)	
Actuator:	Polybutylene terephthalate (PBT)	
Contact & Terminals:	Silver or gold plated copper alloy	

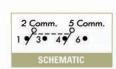


SPDT



Model No.	POS 1	POS 2	POS 3
SP-1	ON	NONE	ON
SP-3	ON	OFF	ON
Term. Comm.	2-1	OPEN	2-3

DPDT



Model No.	POS 1	POS 2	POS 3
DP-1	ON	NONE	ON
DP-3	ON	OFF	ON
Tern. Comm.	2-1,5-4	OPEN	2-3,5-6

() = Momentary

Fax: 763-531-8235

184

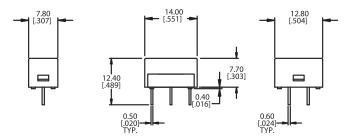
ACTUATOR OPTIONS

S1

RECESSED ACTUATOR







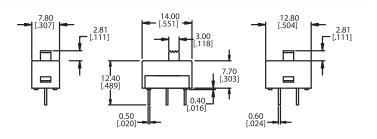
S2

EXTENDED ACTUATOR





DPDT

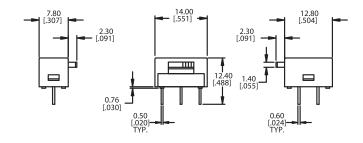


S3

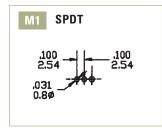
SIDE ACTUATOR

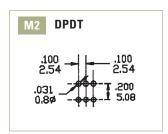


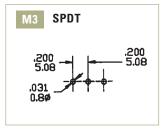


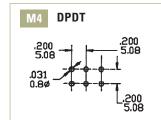


PC MOUNTING









CONTACT MATERIAL OPTIONS

Q

Fixed Terminal:	Silver plated copper alloy
Moving Contact:	Silver plated copper alloy
Rating:	1 Amp with resistive load @ 30VDC

R

Fixed Terminal:	Copper alloy with gold plate over nickel plate
Moving Contact:	Copper alloy with gold plate over nickel plate
Rating:	0.4 Volt-Amps (VA) max. @ 20V max. (AC or DC)

Mouser Electronics

Authorized Distributor

Click to View Pricing, Inventory, Delivery & Lifecycle Information:

E-Switch:

 600SP1S3M1QE
 600DP1S2M2RE
 600SP1S2M1Q
 600SP1S2M3R
 600DP1S2M2R
 600DP3S2M4R

 600SP1S1M3R
 600SP1S3M3Q
 600DP1S2M2Q
 600DP1S1M4Q
 600SP3S2M1Q
 600DP3S2M2Q
 600DP1S2M4Q

 600SP1S2M1R
 600SP1S3M3R
 600DP1S1M2R
 600SP3S2M3R
 600DP1S3M4R
 600DP1S2M4R
 600SP1S3M1R

 600DP3S3M2Q
 600DP1S1M2Q
 600SP1S2M3Q
 600SP1S1M1Q
 600SP1S1M1Q
 600SP1S1M1R
 600DP3S2M4Q
 600SP1S1M1R
 600DP3S2M2QE