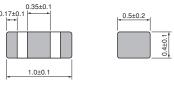
Data Sheet

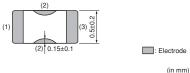
EMIFIL® (Capacitor type) Single Circuit Type for Large Current

NFM15PC Series (0402 Size)

Dimensions

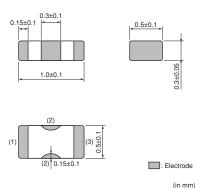
NFM15PC 473/104/224/435



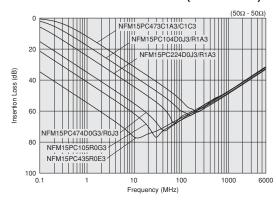


Dimensions

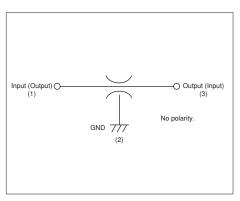
NFM15PC 474/105



■ Insertion Loss Characteristics (Main Items)



■ Equivalent Circuit



Packaging

Code	Packaging	Minimum Quantity	
D	180mm Paper Tape	10000	
В	Bulk(Bag)	500	

■ Rated Value (□: packaging code)

Part Number	Capacitance	Rated Current	Rated Voltage	Insulation Resistance (min.)	Operating Temperature Range
NFM15PC473C1A3□	0.047µF ±20%	1A	10Vdc	1000M ohm	-55 to +105°C
NFM15PC473C1C3□	0.047µF ±20%	1A	16Vdc	1000M ohm	-55 to +85°C
NFM15PC104D0J3	0.1µF ±20%	2A	6.3Vdc	1000M ohm	-55 to +105°C
NFM15PC104R1A3□	0.1µF ±20%	2A	10Vdc	1000M ohm	-55 to +85°C
NFM15PC224D0J3□	0.22µF ±20%	2A	6.3Vdc	1000M ohm	-55 to +105°C
NFM15PC224R1A3□	0.22µF ±20%	2A	10Vdc	1000M ohm	-55 to +85°C
NFM15PC474D0G3□	0.47µF ±20%	2A	4Vdc	1000M ohm	-55 to +105°C

Number of Circuit: 1

Continued on the following page.



This data sheet is applied for CHIP EMIFIL® used for General Electronics equipment for your design.

- 1. This datasheet is downloaded from the website of Murata Manufacturing co., Itd. Therefore, it's specifications are subject to change or our products in it may be discontinued without advance notice. Please check with our sales representatives or product engineers before ordering.
- 2. This datasheet has only typical specifications because there is no space for detailed specifications. Therefore, please approve our product specifications or transact the approval sheet for product specifications before ordering.

Data Sheet

Continued from the preceding page.

Part Number	Capacitance	Rated Current	Rated Voltage	Insulation Resistance (min.)	Operating Temperature Range
NFM15PC474R0J3□	0.47µF ±20%	2A	6.3Vdc	1000M ohm	-55 to +85°C
NFM15PC105R0G3□	1µF ±20%	2A	4Vdc	500M ohm	-55 to +85°C
NFM15PC435R0E3	4.3uF ±20%	2A	2.5Vdc	25M ohm	-55 to +85°C

Number of Circuit: 1

■ / Caution/Notice

Do not use products beyond the rated current and rated voltage as this may create excessive heat and deteriorate the insulation resistance.

Notice

Solderability of Tin plating termination chip might be deteriorated when low temperature soldering profile where peak solder temperature is below the Tin melting point is used. Please confirm the solderability of Tin plating termination chip before use.

This data sheet is applied for CHIP EMIFIL® used for General Electronics equipment for your design.

- 1. This datasheet is downloaded from the website of Murata Manufacturing co., Itd. Therefore, it's specifications are subject to change or our products in it may be discontinued without advance notice. Please check with our sales representatives or product engineers before ordering.
- 2. This datasheet has only typical specifications because there is no space for detailed specifications. Therefore, please approve our product specifications or transact the approval sheet for product specifications before ordering.



Mouser Electronics

Authorized Distributor

Click to View Pricing, Inventory, Delivery & Lifecycle Information:

Murata:

<u>NFM15PC224R1A3D</u> <u>NFM15PC473C1C3D</u> <u>NFM15PC474D0G3D</u> <u>NFM15PC104R1A3D</u> <u>NFM15PC224D0J3D</u> <u>NFM15PC104D0J3D</u> <u>NFM15PC105R0G3D</u> <u>NFM15PC473C1A3D</u> <u>NFM15PC474R0J3D</u> <u>NFM15PC435R0E3D</u> <u>NFM15PC435R0G3D</u> <u>NFM15PC435D0E3D</u> <u>NFM15PC435D0E3D</u> <u>NFM15PC146R0G3D</u>