

**Acoustic Product Specification** 

**Product Number: SP-2805** 



Release | Revision: A/2016

#### **CONTENTS**

This document contains the technical specifications for the dynamic speaker unit.

# Page 1

Speaker Electroacoustic Characteristics

**General Specifications** 

# Page 2

**Reliability Tests** 

#### Page 3

Measuring Method (Speaker Mode)

Standard Test Condition of Speakers

#### Page 4

Frequency Response Curve

# Page 5

Dimensions

#### Page 6

Packing

# **Dynamic Speaker Electroacoustic Characteristics**

#### **Sound Pressure Level**

 $91\pm3$ dB SPL @0.8, 1.0, 1.5 and 2.0KHz in average (0dB SPL=20 $\mu$ Pa) Measuring Condition: 1W (Sine wave) 10cm measured with baffler shown in Fig.1

#### **Frequency Response Curve**

As shown in Figure 2

#### **Response Frequency**

600 ± 20%Hz @ 1V. (Without Baffler)

# **Input Power (Nominal and Maximum)**

Rated Noise Power: 0.3W

**Short Term Max Power:** 0.5W must be normal at a white noise (1W, F0 ~ 20KHz) for one minute

#### **Operation Test**

Must be free audible noise (buzzes and rattles)

300 ~ 8KHz frequency range, input level up to 1.6Vrms

#### **AC Impedance**

 $8\pm15\%\Omega$  (@ 2 KHz 1V) without baffler

### **Distortion**

Less than 10% @1KHz, 0.1M, 0.1W frequency range, input level up to 0.1W

# **General Specifications**

### **Operating Temperature Range**

-20°C~+60°C

#### **Storage Temperature Range**

-30°C ~ +70°C

#### **Standard Test Conditions**

**Temperature** 17°C~25°C

Relative Humidity 45%~80%(RH)

#### **Dimension**

Ø 28 x 5.4mm

# IP Level

No rating



# soberton inc.

# **SP DYNAMIC SPEAKER UNIT**

**Acoustic Product Specification** 

**Product Number: SP-2805** 



# Release | Revision: A/2016

#### **CONTENTS**

This document contains the technical specifications for the dynamic speaker unit.

### Page 1

Speaker Electroacoustic Characteristics

**General Specifications** 

# Page 2

**Reliability Tests** 

#### Page 3

Measuring Method (Speaker Mode)

Standard Test Condition of Speakers

### Page 4

Frequency Response Curve

#### Page 5

**Dimensions** 

#### Page 6

**Packing** 

# **Reliability Tests**

The sound pressure as specified will neither deviate more than ±3dB from the initial value, nor have any significant damage after any of following testing.

#### **High Temperature Test**

High Temperature +60±2°C

**Duration** 96 hours

#### **Low Temperature Test**

**Low Temperature** -20±2°C

**Duration** 96 hours

#### **Heat Shock Test**

High Temperature +60±2°C

Low Temperature -20±2°C

**Changeover Time** < 30 seconds

**Duration** 1 hour

Cycle 100

### **Humidity Test**

Temperature +20±2°C

**Relative Humidity** 90%~95%

**Duration** 96 hours

# **Temperature Cycle Test**

Temperature -20°C +60°C

**Duration** 45 minutes 45 minutes

**Temperature gradient** 1~3°C/min

Cycle 25

# **Drop Test**

Mounted with dummy set mass 100 g

Height 1.5 m

Cycle 6 (1 each plain) onto the concrete board

#### **Load Test**

**Speaker mode:** White noise (EIA filter) for 96 hours @ 0.3W input power.



**Acoustic Product Specification** 

**Product Number: SP-2805** 



# Release | Revision: A/2016

#### **CONTENTS**

This document contains the technical specifications for the dynamic speaker unit.

### Page 1

Speaker Electroacoustic Characteristics

**General Specifications** 

# Page 2

**Reliability Tests** 

# Page 3

Measuring Method (Speaker Mode)

Standard Test Condition of Speakers

### Page 4

Frequency Response Curve

# Page 5

Dimensions

#### Page 6

**Packing** 

# Measuring Method (Speaker Mode)

#### **Standard Test Condition**

Temperature 15 ~ 35°C

**Relative humidity** 45% ~ 85%

Atmospheric pressure 860mbar to 1060mbar

#### **Standard Test Fixture**

**Input Power** 0.1W (0.89V)

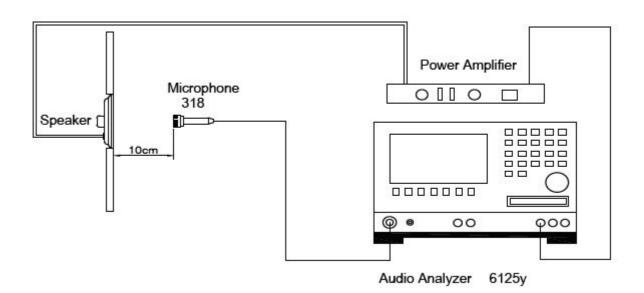
Zero Level -dB

**Mode TSR** 

Potentiometer Range 50dB

Sweep Time 0.5sec

# **Standard Test Condition of Speaker (Fig. 1)**





**Acoustic Product Specification** 

**Product Number: SP-2805** 



Release | Revision: A/2016

## **CONTENTS**

This document contains the technical specifications for the dynamic speaker unit.

# Page 1

Speaker Electroacoustic Characteristics

**General Specifications** 

# Page 2

**Reliability Tests** 

# Page 3

Measuring Method (Speaker Mode)

Standard Test Condition of Speakers

# Page 4

Frequency Response Curve

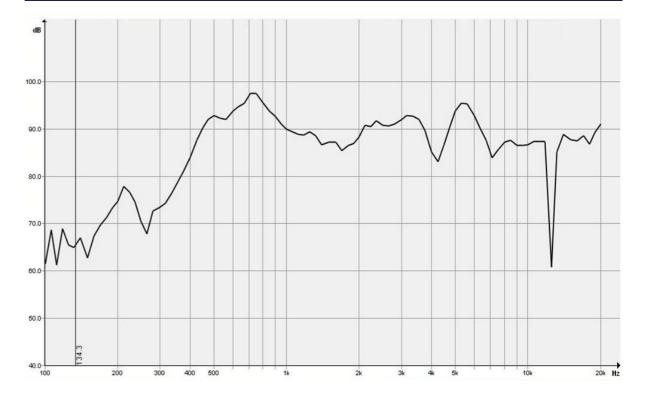
### Page 5

Dimensions

#### Page 6

Packing

# Frequency Response Curve (Fig. 2)





# soberton inc.

# **SP DYNAMIC SPEAKER UNIT**

**Acoustic Product Specification** 

**Product Number: SP-2805** 



# Release | Revision: A/2016

# **CONTENTS**

This document contains the technical specifications for the dynamic speaker unit.

# Page 1

Speaker Electroacoustic Characteristics

**General Specifications** 

# Page 2

**Reliability Tests** 

# Page 3

Measuring Method (Speaker Mode)

Standard Test Condition of Speakers

### Page 4

Frequency Response Curve

# Page 5

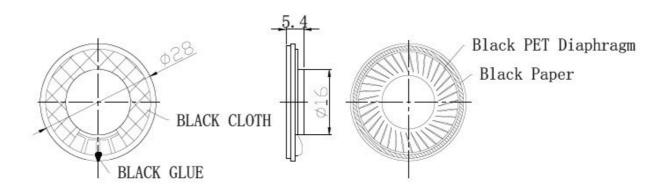
Dimensions

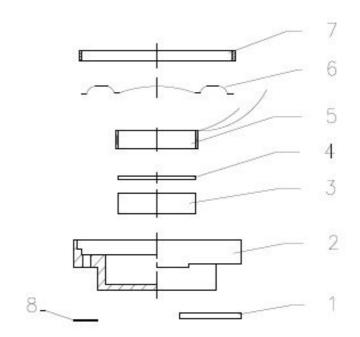
#### Page 6

**Packing** 

# **Dimensions**

Tolerance: ±0.5 (unit: mm)





No.	Part Name	Material	Quantity
1	PCB	FR-4	1
2	Frame	SPCC	1
3	Main Magnet	Ф12.5×1.5-N38	1
4	Plate	φ12.7×0.8 SPCC	1
5	Voice Coil	Copper	1
6	Diaphragm	PET	1
7	Gasket	Black paper	1
8	Silk Screen	Black cloth	1





**Acoustic Product Specification** 

**Product Number: SP-2805** 



Release | Revision: A/2016

## **CONTENTS**

This document contains the technical specifications for the dynamic speaker unit.

# Page 1

Speaker Electroacoustic Characteristics

**General Specifications** 

# Page 2

**Reliability Tests** 

# Page 3

Measuring Method (Speaker Mode)

Standard Test Condition of Speakers

# Page 4

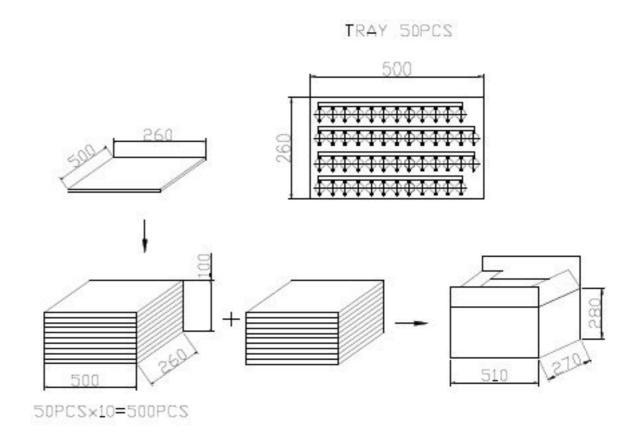
Frequency Response Curve

# Page 5

Dimensions

#### Page 6

**Packing** 



TRAY	500X260X10mm	1X50PCS=50PCS
CARTON BOX	510X270X280mm	20X50PCS=1000PCS