

Pulse transformers

TLA /ALT series

Issue date: April 2012

- All specifications are subject to change without notice.
- Conformity to RoHS Directive: This means that, in conformity with EU Directive 2002/95/EC, lead, cadmium, mercury, hexavalent chromium, and specific bromine-based flame retardants, PBB and PBDE, have not been used, except for exempted applications.

PULSE TRANSFORMERS TLA/ALT SERIES

Contents

Pulse Transformers/Pin Terminal Type	
TLA-3T101LF(-T) 10BASE-2/5/T	2
TLA-3T106LF(-T) 10BASE-T	4
TLA-3T107LF(-T) 10BASE-T	4
TLA-3T105LF(-T) 10BASE-T	6
TLA-3T109LF(-T) 10BASE-T	6
TLA-3T110LF(-T) 10BASE-T	6
TLA-3T112LF(-T) 10BASE-T	6
TLA-6T103LF(-T) 10/100BASE-TX	8
TLA-6T118LF(-T) 10/100BASE-TX	
TLA-6T119LF(-T) 10/100BASE-TX	
TLA-6T120LF(-T) 10/100BASE-TX	
TLA-6T121LF(-T) 10/100BASE-TX	
TLA-6T122LF(-T) 10/100BASE-TX	
TLA-6T127LF(-T) 10/100BASE-TX, PoE	
TLA-6T133WLF(-T) 10/100BASE-TX	
TLA-6T214ALF(-T) 10/100/1000BASE-T	
TLA-6T213LF(-T) 10/100/1000BASE-TX	
TLA-7T201LF(-T) 10/100/1000BASE-TX	
TLA-6T406(-T) 10/100BASE-TX	
TLA-7T101LF(-T) 10/100/1000BASE-T	24
Pulse Transformers/Connector Type	
TLA-6T776F 10/100BASE-TX	26
TLA-6T785 10/100BASE-TX	28
LC Modules	
TLA-3M103LF(-T) 10BASE-T	30
Pulse Transformers/SMD Type	
ALT4532	32

Page

Precautions

The TDK products in this data are intended for usage in general electronics applications (computer, personal equipment, office equipment, measuring equipment, industrial robotics, domestic appliances, etc.).

They are neither intend nor warranted for usage in equipment that requires extraordinarily high quality and/or reliability or a malfunction or failure of which may cause loss of human life or bodily injury (atomic energy control instruments, airplane or spaceship instruments, transportation instrument, traffic signal instruments, combustion control instrument, medical instruments, all types of safety devices, etc.).

 Conformity to RoHS Directive: This means that, in conformity with EU Directive 2002/95/EC, lead, cadmium, mercury, hexavalent chromium, and specific bromine-based flame retardants, PBB and PBDE, have not been used, except for exempted applications.



PULSE TRANSFORMERS TLA/ALT Series

Pulse Transformers/Pin Terminal Type

TLA-3T101LF(-T) ISO8802.3(IEEE802.3) 10BASE2/5/-T

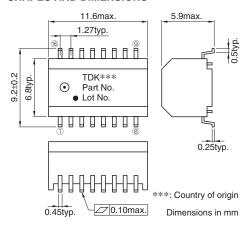
FEATURES

- Product conforming to RoHS directive.
- Can be mounted with lead-free solder (260°C max.).
- 16-pin SMD package(1.27mm=50mil pin pitch).
- · Using the high-quality and wide-band ferrite cores for LAN.
- Packaging specification is taping and bulk(TLA-3T101LF-T: Tape and reel, TLA-3T101LF: Bulk).

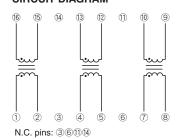
GENERAL SPECIFICATIONS

Pulse transformer		3
Port		1
Tomporatura ranges	Operating	0 to +70°C
Temperature ranges	Storage	–40 to +85°C
Withstanding voltage		Erms:2000V[60s]

SHAPES AND DIMENSIONS

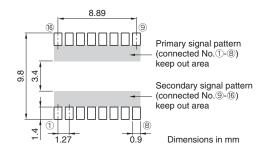


CIRCUIT DIAGRAM





RECOMMENDED PC BOARD PATTERN



ELECTRICAL CHARACTERISTICS

Part No.	Turns ratio 1/2:16/15 4/5:13/12 7/8:10/9	Inductance (μH)typ.[100kHz] ①-② ④-⑤ ⑦-⑧	Leakage inductance (μH)max.[100kHz] ①-②[%-% shorted] ④-⑤[③-② shorted] ⑦-⑧[①-③ shorted]	Inter-winding stray capacitance (pF)max.[100kHz] ①2-1615 ④5-1312 ⑦8-109	DC resistance (Ω)max. ①-②,⑥-⑤ ④-⑤,③-⑫ ⑦-⑧,⑪-⑨
TLA-3T101LF(-T)	1:1	100	0.25	10	0.35, 0.35

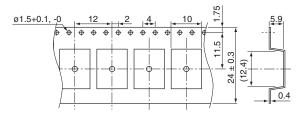
[•] Conformity to RoHS Directive: This means that, in conformity with EU Directive 2002/95/EC, lead, cadmium, mercury, hexavalent chromium, and specific bromine-based flame retardants, PBB and PBDE, have not been used, except for exempted applications.

[·] All specifications are subject to change without notice.



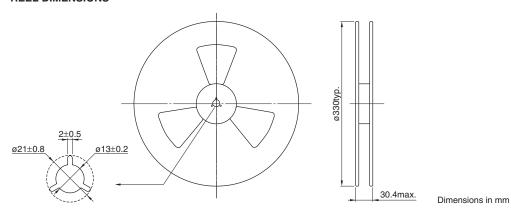
Quantity: 1000pieces/reel

TAPE DIMENSIONS

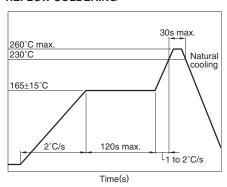


Dimensions in mm

REEL DIMENSIONS



RECOMMENDED SOLDERING CONDITION REFLOW SOLDERING



- Temperature is measured at the terminal portion of product (Using thermocoupler for measurement).
- This profile is reference data we recommend. Please check in your actual process.
- For reliable soldering, the thickness of solder paste screen should be over the terminal co-planality.
- The cutted end of terminal has no plating(out of subject of solder ability).

RECOMMENDED CONDITION FOR LONG TERM STORE

When it stores for a long term, please avoid place of high temperature and high humidity. Recommend that it uses after the delivery within 1year.

Temperature range: +5 to +30°C Humidity: 60(%)RH max.

[•] All specifications are subject to change without notice.



TLA-3T106LF(-T)/107LF(-T) ISO8802.3(IEEE802.3) 10BASE-T

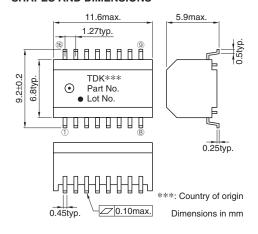
FEATURES

- · Product conforming to RoHS directive.
- Can be mounted with lead-free solder (260°C max.).
- 16-pin SMD package(1.27mm=50mil pin pitch).
- Using the high-quality and wide-band ferrite cores for LAN.
- Packaging specification is taping and bulk(TLA-3T10 LF-T: Tape and reel, TLA-3T10 LF: Bulk).

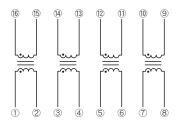
GENERAL SPECIFICATIONS

	4	
	4	
Operating	0 to +70°C	
Storage	−40 to +85°C	
	Erms: 2000V[60s]	
		Storage -40 to +85°C

SHAPES AND DIMENSIONS

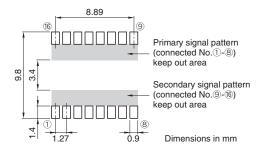


CIRCUIT DIAGRAM





RECOMMENDED PC BOARD PATTERN



ELECTRICAL CHARACTERISTICS

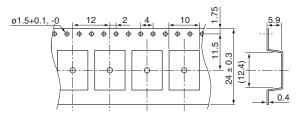
Part No.	Turns ratio 12:66 34:46 56:20 78:09	Inductance (μH)min.[100kHz] ①-② ③-④ ⑤-⑥ ⑦-⑧	Leakage inductance (μH)max.[100kHz] ①-②[%-% shorted] ③-④[¼-% shorted] ⑤-⑥[½-⑪ shorted] ⑦-⑧[%-⑨ shorted]	Inter-winding stray capacitance (pF)max.[100kHz] 1) 2 - (6) (5) 3) 4 - (4) (3) 5) 6) - (2) (1) 7) 8 - (0) 9	DC resistance (Ω)max. ①-②, ⑥-⑤ ③-④, ④-③ ⑤-⑥, ②-① ⑦-⑧, ⑩-⑨
TLA-3T106LF(-T)	1:1	130	0.3	12	0.4, 0.4
TLA-3T107LF(-T)	1:1.41	130	0.3	12	0.4, 0.5

- Conformity to RoHS Directive: This means that, in conformity with EU Directive 2002/95/EC, lead, cadmium, mercury, hexavalent chromium, and specific bromine-based flame retardants, PBB and PBDE, have not been used, except for exempted applications.
- All specifications are subject to change without notice.



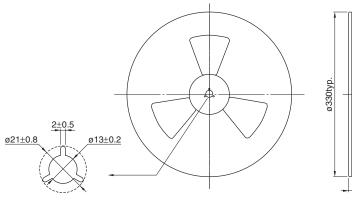
Quantity: 1000pieces/reel

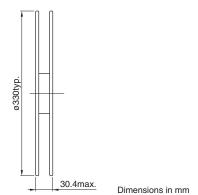
TAPE DIMENSIONS



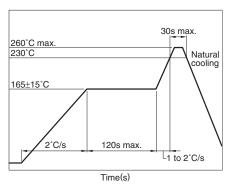
Dimensions in mm

REEL DIMENSIONS





RECOMMENDED SOLDERING CONDITION REFLOW SOLDERING



Temperature is measured at the terminal portion of product (Using thermocoupler for measurement).

- This profile is reference data we recommend. Please check in your actual process.
- For reliable soldering, the thickness of solder paste screen should be over the terminal co-planality.
- The cutted end of terminal has no plating(out of subject of solder ability).

RECOMMENDED CONDITION FOR LONG TERM STORE

When it stores for a long term, please avoid place of high temperature and high humidity. Recommend that it uses after the delivery within 1year.

Temperature range: +5 to +30°C

Humidity: 60(%)RH max.

[•] All specifications are subject to change without notice.



TLA-3T105LF(-T)/109LF(-T)/110LF(-T)/112LF(-T) ISO8802.3(IEEE802.3) 10BASE-T

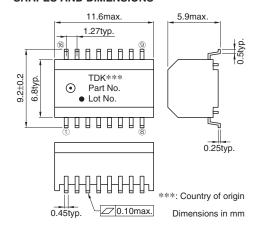
FEATURES

- · Product conforming to RoHS directive.
- Can be mounted with lead-free solder (260°C max.).
- 16-pin SMD package(1.27mm=50mil pin pitch).
- Using the high-quality and wide-band ferrite cores for LAN.
- Packaging specification is taping and bulk(TLA-3T1 _ LF-T: Tape and reel, TLA-3T1 _ LF: Bulk).

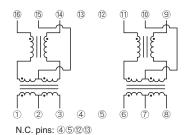
GENERAL SPECIFICATIONS

	2
	2
	1
Operating	0 to +70°C
Storage	-40 to +85°C
	Erms: 2000V[60s]

SHAPES AND DIMENSIONS

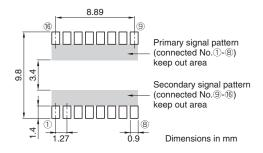


CIRCUIT DIAGRAM





RECOMMENDED PC BOARD PATTERN



ELECTRICAL CHARACTERISTICS

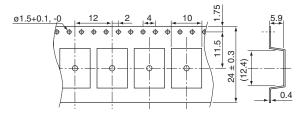
Part No.	Turns ratio ①23:664 678:1109	Inductance (μH)min.[100kHz] ①-③ ⑥-⑧	Leakage inductance (μH)max.[100kHz] ①-③[%-(4) shorted] ⑥-⑧[(1)-⑨ shorted]	Inter-winding stray capacitance (pF)max.[100kHz] ①3-664 68-①9	DC resistance (Ω)max. ①-③ ⑥-⑧
TLA-3T105LF(-T)	1CT:1CT	130	0.3	12	0.5
	1CT:1CT	130	0.3	12	0.5
TI A 0T1001 E/ T)	2CT:1CT	130	0.95	12	0.5
TLA-3T109LF(-T)	1CT:1CT	130	0.35	12	0.5
TI A 0T440LE(T)	1CT:1CT	130	0.35	12	0.5
TLA-3T110LF(-T)	1CT:1.41CT	130	0.35	12	0.5
TI A OT1101 E/ T)	1CT:1CT	130	0.35	12	0.85
TLA-3T112LF(-T)	1CT:2.5CT	130	0.35	12	0.85

- Conformity to RoHS Directive: This means that, in conformity with EU Directive 2002/95/EC, lead, cadmium, mercury, hexavalent chromium, and specific bromine-based flame retardants, PBB and PBDE, have not been used, except for exempted applications.
- All specifications are subject to change without notice.



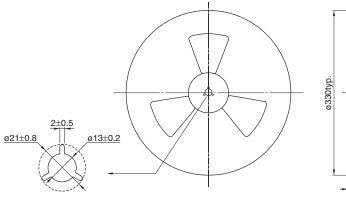
Quantity: 1000pieces/reel


TAPE DIMENSIONS



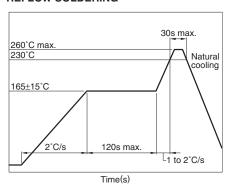
Dimensions in mm

REEL DIMENSIONS





RECOMMENDED SOLDERING CONDITION REFLOW SOLDERING



- Temperature is measured at the terminal portion of product (Using thermocoupler for measurement).
- This profile is reference data we recommend. Please check in your actual process.
- For reliable soldering, the thickness of solder paste screen should be over the terminal co-planality.
- The cutted end of terminal has no plating(out of subject of solder ability).

RECOMMENDED CONDITION FOR LONG TERM STORE

When it stores for a long term, please avoid place of high temperature and high humidity. Recommend that it uses after the delivery within 1year.

Temperature range: +5 to +30°C Humidity: 60(%)RH max.

[•] All specifications are subject to change without notice.



TLA-6T103LF(-T) ISO8802.3(IEEE802.3) 10/100BASE-TX & ATM

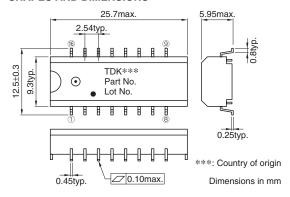
FEATURES

- · Product conforming to RoHS directive.
- Can be mounted with lead-free solder (260°C max.).
- 16-pin SMD package(2.54mm=100mil pin pitch).
- Excellent common-mode noise suppression.
- Inductance is 350µH or greater (f=100kHz, DC bias=8mA).
- Using the high-quality and wide-band ferrite cores for LAN.
- Packaging specification is taping and bulk(TLA-6T103LF-T: Tape and reel, TLA-6T103LF: Bulk).

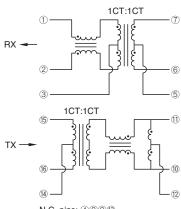
GENERAL SPECIFICATIONS

	2
	2
	1
	1
Operating	0 to +70°C
Storage	–40 to +85°C
	Erms:1500V[60s]

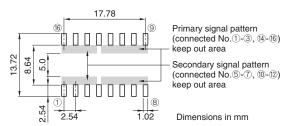
SHAPES AND DIMENSIONS



CIRCUIT DIAGRAM



RECOMMENDED PC BOARD PATTERN







ELECTRICAL CHARACTERISTICS

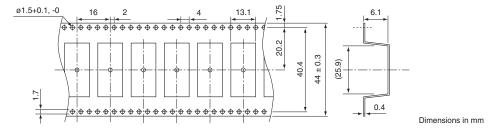
Part No.	Turns ratio (5)(4)(6): (1)(2)(1) (1)(3)(2): (7)(5)(6)	Inductance (μH)min. [DC bias 8mA, 100kHz] ①-⑩ ⑦-⑥	Insertion loss (dB)max. [0.1 to 100MHz] (5)6-(1)(0) (7)6-(1)(2)	Inter-winding stray capacitance (pF)max.[100kHz] (\$)(\$-(1)(10) (1)(2)-(7)(6)
TI A 6T103LE(T)	1CT:1CT	350	1	25
TLA-6T103LF(-T)	1CT:1CT	350	1	25

- Conformity to RoHS Directive: This means that, in conformity with EU Directive 2002/95/EC, lead, cadmium, mercury, hexavalent chromium, and specific bromine-based flame retardants, PBB and PBDE, have not been used, except for exempted applications.
- · All specifications are subject to change without notice.

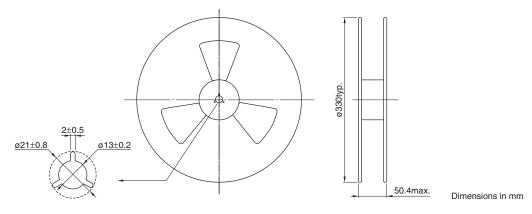


Quantity: 600pieces/reel

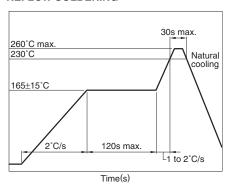
TAPE DIMENSIONS



REEL DIMENSIONS



RECOMMENDED SOLDERING CONDITION REFLOW SOLDERING



- Temperature is measured at the terminal portion of product (Using thermocoupler for measurement).
- This profile is reference data we recommend. Please check in your actual process.
- For reliable soldering, the thickness of solder paste screen should be over the terminal co-planality.
- The cutted end of terminal has no plating(out of subject of solder ability).

RECOMMENDED CONDITION FOR LONG TERM STORE

When it stores for a long term, please avoid place of high temperature and high humidity. Recommend that it uses after the delivery within 1year.

Temperature range: +5 to +30°C

Humidity: 60(%)RH max.

[•] All specifications are subject to change without notice.



TLA-6T118LF/119LF/120LF/121LF/122LF(-T) ISO8802.3(IEEE802.3) 10/100BASE-TX

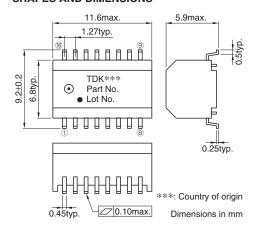
FEATURES

- · Product conforming to RoHS directive.
- Can be mounted with lead-free solder (260°C max.).
- 16-pin SMD package(1.27mm=50mil pin pitch).
- Excellent common mode noise suppression.
- Inductance is 350µH or greater (f=100kHz, DC bias=8mA).
- Using the high-quality and wide-band ferrite cores for LAN.
- Packaging specification is taping and bulk(TLA-6T1 □□LF-T: Tape and reel, TLA-6T1 □□LF: Bulk).

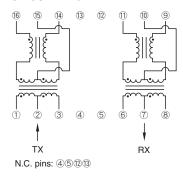
GENERAL SPECIFICATIONS

Pulse transformer		2	
Common-mode choke		2	
Port		1	
T	Operating	0 to +70°C	
Temperature ranges	Storage	-40 to +85°C	
Withstanding voltage		Erms:1500V[60s]	

SHAPES AND DIMENSIONS

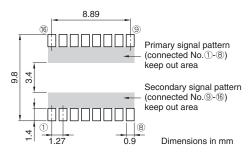


CIRCUIT DIAGRAM





RECOMMENDED PC BOARD PATTERN



ELECTRICAL CHARACTERISTICS

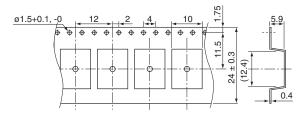
		Inductance	Insertion loss	Inter-winding
	Turns ratio	(μH)min.	(dB)max.	stray capacitance
Part No.	123:161514	[DC bias 8mA, 100kHz]	[0.1 to 100MHz]	(pF)max.[100kHz]
	678:1109	16-14	13-1614	13-1614
		11)-9	119-68	68-119
TI A CT1101 F/ T)	1CT:1CT	350	1	25
TLA-6T118LF(-T)	1CT:1CT	350	1	25
TI A 0711101 F/ T)	1.41CT:1CT	350	2	25
TLA-6T119LF(-T)	1CT:1CT	350	1	25
TLA-6T120LF(-T)	2CT:1CT	350	3.5	25
1LA-01120LF(-1)	1CT:1CT	350	1	25
TLA-6T121LF(-T)	1CT:1.41CT	350	2.5	25
1LA-01121LF(-1)	1CT:1CT	350	1	25
TI A 6T1001 F/ T)	1.25CT:1CT	350	2	25
TLA-6T122LF(-T)	1CT:1CT	350	1	25

- Ta=25°C
- Conformity to RoHS Directive: This means that, in conformity with EU Directive 2002/95/EC, lead, cadmium, mercury, hexavalent chromium, and specific bromine-based flame retardants, PBB and PBDE, have not been used, except for exempted applications.
- All specifications are subject to change without notice.



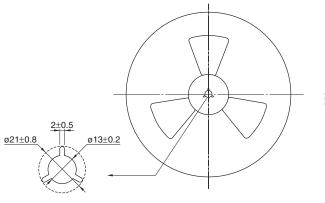
Quantity: 1000pieces/reel


TAPE DIMENSIONS



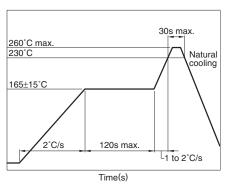
Dimensions in mm

REEL DIMENSIONS





RECOMMENDED SOLDERING CONDITION REFLOW SOLDERING



- Temperature is measured at the terminal portion of product (Using thermocoupler for measurement).
- This profile is reference data we recommend. Please check in your actual process.
- For reliable soldering, the thickness of solder paste screen should be over the terminal co-planality.
- The cutted end of terminal has no plating(out of subject of solder ability).

RECOMMENDED CONDITION FOR LONG TERM STORE

When it stores for a long term, please avoid place of high temperature and high humidity. Recommend that it uses after the delivery within 1year.

Temperature range: +5 to +30°C Humidity: 60(%)RH max.

[•] All specifications are subject to change without notice.



TLA-6T127LF(-T) ISO8802.3(IEEE802.3) 10/100BASE-TX, POWER OVER ETHERNET

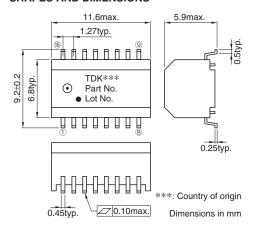
FEATURES

- · Product conforming to RoHS directive.
- Can be mounted with lead-free solder (260°C max.).
- 16-pin SMD package(1.27mm=50mil pin pitch).
- Inductance is 350µH or greater (f=100kHz, DC bias=8mA).
- · Allowable current is 350mA max.
- Excellent common mode noise suppression under the power transmission
- Packaging specification is taping and bulk(TLA-6T127LF-T: Tape and reel, TLA-6T127LF: Bulk).

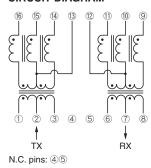
GENERAL SPECIFICATIONS

Pulse transformer		2	
Common-mode choke		2	
Port		1	
Temperature ranges	Operating	0 to +70°C	
	Storage	–40 to +85°C	
Withstanding voltage	-	Erms:1500V[60s]	

SHAPES AND DIMENSIONS

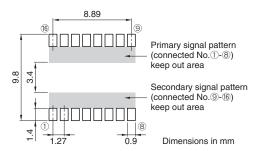


CIRCUIT DIAGRAM





RECOMMENDED PC BOARD PATTERN



ELECTRICAL CHARACTERISTICS

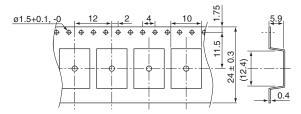
Part No.	Turns ratio ①2③: 161514 678: 11109	Inductance (μH)min. [DC bias 8mA, 100kHz] (6-(4) (1)-(9)	Insertion loss (dB)max. [0.1 to 100MHz] ①3-664 ①9-68	Inter-winding stray capacitance (pF)max.[100kHz] ① ③ - ⑥ ④ ⑥ ⑧ - ① ⑨
TLA-6T127LF(-T)	1CT:1CT	350	1	25
1LA-0112/LF(-1)	1CT:1CT	350	1	25

- Conformity to RoHS Directive: This means that, in conformity with EU Directive 2002/95/EC, lead, cadmium, mercury, hexavalent chromium, and specific bromine-based flame retardants, PBB and PBDE, have not been used, except for exempted applications.
- All specifications are subject to change without notice.



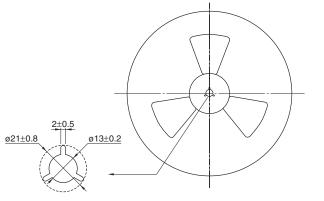
Quantity: 1000pieces/reel


TAPE DIMENSIONS




Dimensions in mm

REEL DIMENSIONS





RECOMMENDED SOLDERING CONDITION REFLOW SOLDERING



- Temperature is measured at the terminal portion of product (Using thermocoupler for measurement).
- This profile is reference data we recommend. Please check in your actual process.
- For reliable soldering, the thickness of solder paste screen should be over the terminal co-planality.
- The cutted end of terminal has no plating(out of subject of solder ability).

RECOMMENDED CONDITION FOR LONG TERM STORE

When it stores for a long term, please avoid place of high temperature and high humidity. Recommend that it uses after the delivery within 1year.

Temperature range: +5 to +30°C Humidity: 60(%)RH max.

[•] All specifications are subject to change without notice.



TLA-6T133WLF(-T) ISO8802.3(IEEE802.3) 10/100BASE-TX

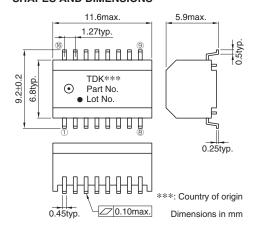
FEATURES

- Can be used in the wide range of temperature(-40 to +85°C).
- Product conforming to RoHS directive.
- Can be mounted with lead-free solder (260°C max.).
- 16-pin SMD package(1.27mm=50mil pin pitch).
- Excellent common mode noise suppression.
- Inductance is 350µH or greater (f=100kHz, DC bias=8mA).
- · Using the high-quality and wide-band ferrite cores for LAN.
- Packaging specification is taping and bulk(TLA-6T133WLF-T: Tape and reel, TLA-6T133WLF: Bulk).

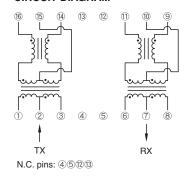
GENERAL SPECIFICATIONS

Pulse transformer		2	
Common-mode choke		2	
Port		1	
T	Operating	−40 to +85°C	
Temperature ranges	Storage	−40 to +85°C	
Withstanding voltage		Erms:1500V[60s]	

SHAPES AND DIMENSIONS

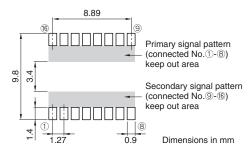


CIRCUIT DIAGRAM





RECOMMENDED PC BOARD PATTERN



ELECTRICAL CHARACTERISTICS


Part No.	Turns ratio 123:654 678:109	Inductance (μH)min. [DC bias 8mA, 100kHz] (͡bᢔ (͡ŋŷ)	Insertion loss (dB)max. [0.1 to 100MHz] ① 3 - 16 (4 ① 9 - 16 (8	Inter-winding stray capacitance (pF)max.[100kHz] ①3-64 ⑥8-①9
TI A CT100M/I F/ T)	1CT:1CT	350	1	25
TLA-6T133WLF(-T)	1CT:1CT	350	1	25

- Conformity to RoHS Directive: This means that, in conformity with EU Directive 2002/95/EC, lead, cadmium, mercury, hexavalent chromium, and specific bromine-based flame retardants, PBB and PBDE, have not been used, except for exempted applications.
- All specifications are subject to change without notice.



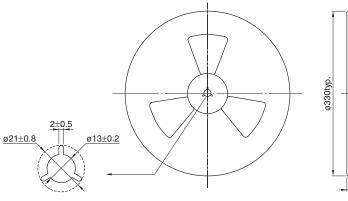
Quantity: 1000pieces/reel


TAPE DIMENSIONS



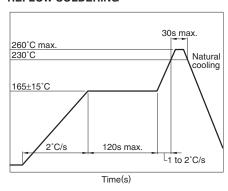
Dimensions in mm

REEL DIMENSIONS





RECOMMENDED SOLDERING CONDITION REFLOW SOLDERING



- Temperature is measured at the terminal portion of product (Using thermocoupler for measurement).
- This profile is reference data we recommend. Please check in your actual process.
- For reliable soldering, the thickness of solder paste screen should be over the terminal co-planality.
- The cutted end of terminal has no plating(out of subject of solder ability).

RECOMMENDED CONDITION FOR LONG TERM STORE

When it stores for a long term, please avoid place of high temperature and high humidity. Recommend that it uses after the delivery within 1year.

Temperature range: +5 to +30°C Humidity: 60(%)RH max.

[•] All specifications are subject to change without notice.



TLA-6T214ALF(-T) ISO8802.3(IEEE802.3) 10/100/1000BASE-T

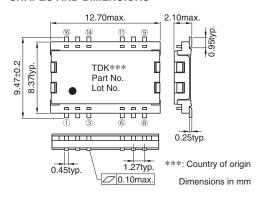
FEATURES

- · Product conforming to RoHS directive.
- Can be mounted with lead-free solder (260°C max.).
- 16-pin SMD package(1.27mm=50mil pin pitch).
- Low profile (H)2.1mm max. for note PC application.
- Excellent common mode noise suppression.
- Inductance is 350µH or greater (f=100kHz, DC bias=8mA).
- Using the high-quality and wide-band ferrite cores for LAN.
- Packaging specification is taping and bulk(TLA-6T214ALF-T: Tape and reel, TLA-6T214ALF: Bulk).

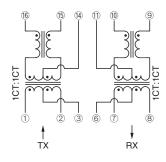
GENERAL SPECIFICATIONS

Pulse transformer		2	
Common-mode choke		2	
Port		1	
T	Operating	0 to +70°C	
Temperature ranges	Storage	–40 to +85°C	
Withstanding voltage	-	Erms:1500V[60s]	

SHAPES AND DIMENSIONS

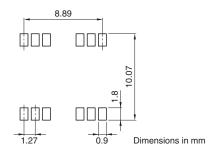


CIRCUIT DIAGRAM





RECOMMENDED PC BOARD PATTERN



ELECTRICAL CHARACTERISTICS

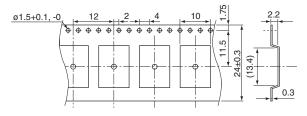
Part No.	Turns ratio ① ③ ②: ⑥ ⑭ ⑤ ⑦ ⑥ ⑧ : ⑩ ① ⑨	Inductance (μH)min. [DC bias 8mA, 100kHz] (6-(5) (0-(9)	Insertion loss (dB)max. [0.1 to 125MHz] ①②-谚谚 ⑩③-⑦⑧	Inter-winding stray capacitance (pF)max.[100kHz] ①2-1615 ①9-78
TLA-6T214ALF(-T)	1CT:1CT	350	1	25
	1CT:1CT	350	1	25

- Conformity to RoHS Directive: This means that, in conformity with EU Directive 2002/95/EC, lead, cadmium, mercury, hexavalent chromium, and specific bromine-based flame retardants, PBB and PBDE, have not been used, except for exempted applications.
- All specifications are subject to change without notice.



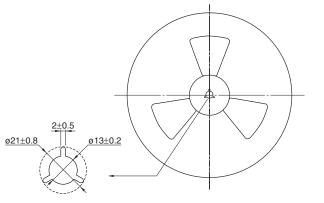
Quantity: 1500pieces/reel

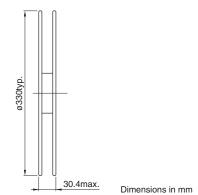
TAPE DIMENSIONS



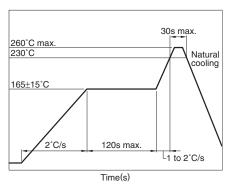
Dimensions in mm

REEL DIMENSIONS





RECOMMENDED SOLDERING CONDITION REFLOW SOLDERING



- Temperature is measured at the terminal portion of product (Using thermocoupler for measurement).
- This profile is reference data we recommend. Please check in your actual process.
- For reliable soldering, the thickness of solder paste screen should be over the terminal co-planality.
- The cutted end of terminal has no plating(out of subject of solder ability).

RECOMMENDED STORE CONDITION

The product is packaged by Anti-humid Al bag, in order to keep a good solder ability condition and resistance to soldering heat for products.

 Before aluminum bag opening Temperature range: +5 to +40°C Humidity: 90(%)RH max.
 Storage period: 1year

 After aluminum bag opening Temperature range: +5 to +30°C

Humidity: 60(%)RH max. Storage period: 1week

[•] All specifications are subject to change without notice.



TLA-6T213LF(-T) ISO8802.3(IEEE802.3) 10/100/1000BASE-T

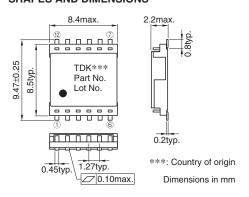
FEATURES

- · Product conforming to RoHS directive.
- Can be mounted with lead-free solder (260°C max.).
- 12-pin SMD package(1.27mm=50mil pin pitch).
- Because it is low profile design of 2.2mm max., space saving is possible and is suitable for notebook PC.
- Excellent common mode noise suppression.
- Inductance is 350µH or greater (f=100kHz, DC bias=8mA).
- Using the high-quality and wide-band ferrite cores for LAN.
- Packaging specification is taping and bulk(TLA-6T213LF-T: Tape and reel, TLA-6T213LF: Bulk).

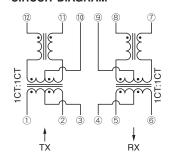
GENERAL SPECIFICATIONS

Pulse transformer		2	
Common-mode choke		2	
Port		1	
T	Operating	0 to +70°C	
Temperature ranges	Storage	–40 to +85°C	
Withstanding voltage		Erms:1500V[60s]	

SHAPES AND DIMENSIONS

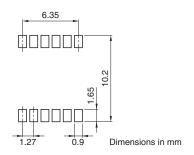


CIRCUIT DIAGRAM





RECOMMENDED PC BOARD PATTERN



ELECTRICAL CHARACTERISTICS

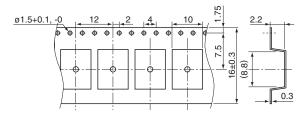
Part No.	Turns ratio ①32:2001 546:897	Inductance (μH)min. [DC bias 8mA, 100kHz] ⑫-⑪ ⑧-⑦	Insertion loss (dB)max. [0.1 to 100MHz] ①②-⑫⑪ ⑧⑦-⑤⑥	Inter-winding stray capacitance (pF)max.[100kHz] ①2-⑫⑪ ⑧⑦-⑤⑥
TLA-6T213LF(-T)	1CT:1CT	350	1	25

- Conformity to RoHS Directive: This means that, in conformity with EU Directive 2002/95/EC, lead, cadmium, mercury, hexavalent chromium, and specific bromine-based flame retardants, PBB and PBDE, have not been used, except for exempted applications.
- All specifications are subject to change without notice.



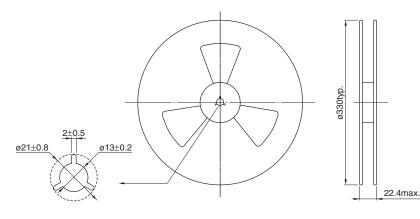
Quantity: 1500pieces/reel

TAPE DIMENSIONS

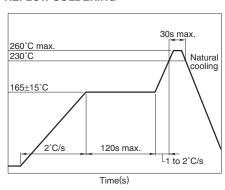


Dimensions in mm

REEL DIMENSIONS



RECOMMENDED SOLDERING CONDITION REFLOW SOLDERING



- Temperature is measured at the terminal portion of product (Using thermocoupler for measurement).
- This profile is reference data we recommend. Please check in your actual process.
- For reliable soldering, the thickness of solder paste screen should be over the terminal co-planality.
- The cutted end of terminal has no plating(out of subject of solder ability).

RECOMMENDED STORE CONDITION

The product is packaged by Anti-humid Al bag, in order to keep a good solder ability condition and resistance to soldering heat for products.

Dimensions in mm

- Before aluminum bag opening Temperature range: +5 to +40°C Humidity: 90(%)RH max.
 Storage period: 1year
- After aluminum bag opening
 Temperature range: +5 to +30°C

Humidity: 60(%)RH max. Storage period: 1week

[•] All specifications are subject to change without notice.



TLA-7T201LF(-T) ISO8802.3(IEEE802.3) 10/100/1000BASE-T

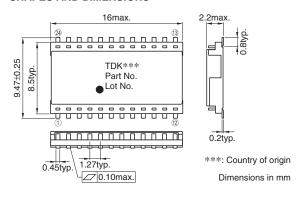
FEATURES

- · Product conforming to RoHS directive.
- Can be mounted with lead-free solder (260°C max.).
- 24-pin SMD package(1.27mm=50mil pin pitch).
- Because it is low profile design of 2.2mm max., space saving is possible and is suitable for notebook PC.
- Excellent common mode noise suppression.
- Inductance is 350µH or greater (f=100kHz, DC bias=8mA).
- Using the high-quality and wide-band ferrite cores for LAN.
- Packaging specification is taping and bulk(TLA-7T201LF-T: Tape and reel, TLA-7T201LF: Bulk).

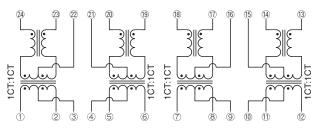
GENERAL SPECIFICATIONS

Pulse transformer		4	
Common-mode choke		4	
Port		1[1000BASE-T]	
T	Operating	0 to +70°C	
Temperature ranges	Storage	−40 to +85°C	
Withstanding voltage		Erms:1500V[60s]	

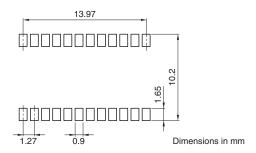
SHAPES AND DIMENSIONS



CIRCUIT DIAGRAM



RECOMMENDED PC BOARD PATTERN





ELECTRICAL CHARACTERISTICS

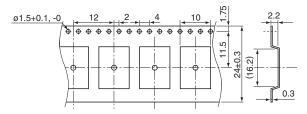
Part No.	Turns ratio (132:24223 (546:20219 (798:181617 (11012:141513	Inductance (µH)min. [DC bias 8mA, 100kHz] ②4-②3 ②0-⑨ ⑧-① ①4-①3	Insertion loss (dB)max. [0.1 to 100MHz] ①2-2423 ⑤6-209 ⑦8-1817 ①12-143	Inter-winding stray capacitance (pF)max.[100kHz] ①2-2423 ⑤6-2019 ⑦8-1817 ①1/2-4413
TLA-7T201LF(-T)	1CT:1CT	350	1	25

- Conformity to RoHS Directive: This means that, in conformity with EU Directive 2002/95/EC, lead, cadmium, mercury, hexavalent chromium, and specific bromine-based flame retardants, PBB and PBDE, have not been used, except for exempted applications.
- · All specifications are subject to change without notice.



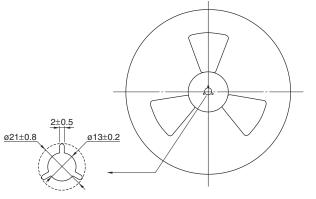
Quantity: 1500pieces/reel

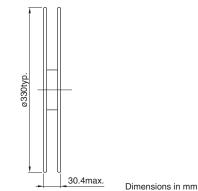
TAPE DIMENSIONS



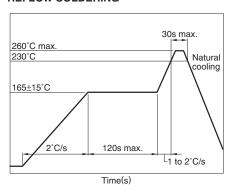
Dimensions in mm

REEL DIMENSIONS





RECOMMENDED SOLDERING CONDITION REFLOW SOLDERING



- Temperature is measured at the terminal portion of product (Using thermocoupler for measurement).
- This profile is reference data we recommend. Please check in your actual process.
- For reliable soldering, the thickness of solder paste screen should be over the terminal co-planality.
- The cutted end of terminal has no plating(out of subject of solder ability).

RECOMMENDED STORE CONDITION

The product is packaged by Anti-humid Al bag, in order to keep a good solder ability condition and resistance to soldering heat for products.

 Before aluminum bag opening Temperature range: +5 to +40°C Humidity: 90(%)RH max.
 Storage period: 1year

After aluminum bag opening
 Temperature range: +5 to +30°C

Humidity: 60(%)RH max. Storage period: 1week

[•] All specifications are subject to change without notice.



TLA-6T406(-T) ISO8802.3(IEEE802.3) 10/100BASE-TX

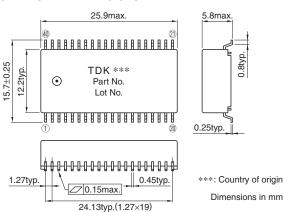
FEATURES

- · Product conforming to RoHS directive.
- Can be mounted with lead-free solder (250°C max.).
- 40-pin SMD package(1.27mm=50mil pin pitch) for Quad port.
- Excellent common-mode noise suppression.
- Inductance is 350µH or greater (f=100kHz, DC bias=8mA).
- · Using the high-quality and wide-band ferrite cores for LAN.
- Packaging specification is taping and bulk(TLA-6T406-T: Tape and reel, TLA-6T406: Bulk).

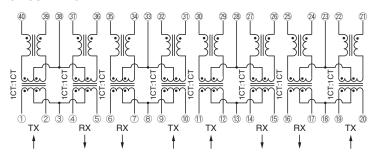
GENERAL SPECIFICATIONS

	8	
	8	
	4	
Operating	0 to +70°C	
Storage	−40 to +85°C	
	Erms:1500V[60s]	
		4 Operating 0 to +70°C Storage -40 to +85°C

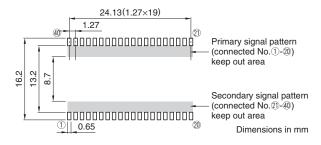
SHAPES AND DIMENSIONS



CIRCUIT DIAGRAM



RECOMMENDED PC BOARD PATTERN





ELECTRICAL CHARACTERISTICS

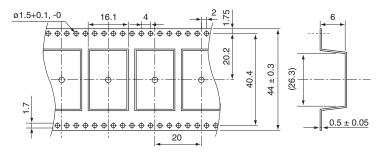
Part No.	Turns ratio ①③②:⑩③③ ④③⑤:③③⑤	Inductance (µH)min. [DC bias 8mA, 100kHz]	Insertion loss (dB)max. [0.1 to 100MHz] ①2	Inter-winding stray capacitance (pF)max.[100kHz] ①2-@3 ④5-33
TLA-6T406(-T)	1CT:1CT	350	1	40
TLA-61406(-1)	1CT:1CT	350	1	40

- Conformity to RoHS Directive: This means that, in conformity with EU Directive 2002/95/EC, lead, cadmium, mercury, hexavalent chromium, and specific bromine-based flame retardants, PBB and PBDE, have not been used, except for exempted applications.
- · All specifications are subject to change without notice.



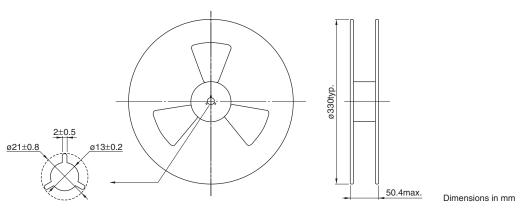
Quantity: 500pieces/reel

TAPE DIMENSIONS

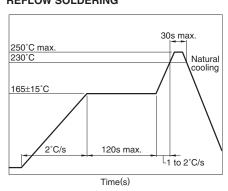


Dimensions in mm

REEL DIMENSIONS



RECOMMENDED SOLDERING CONDITION REFLOW SOLDERING



- Temperature is measured at the terminal portion of product (Using thermocoupler for measurement).
- This profile is reference data we recommend. Please check in your actual process.
- For reliable soldering, the thickness of solder paste screen should be over the terminal co-planality.
- The cutted end of terminal has no plating(out of subject of solder ability).

RECOMMENDED STORE CONDITION

The product is packaged by Anti-humid Al bag, in order to keep a good solder ability condition and resistance to soldering heat for products.

 Before aluminum bag opening Temperature range: +5 to +40°C Humidity: 90(%)RH max.
 Storage period: 1year

After aluminum bag opening
 Temperature range: +5 to +30°C

Humidity: 60(%)RH max. Storage period: 1week

[•] All specifications are subject to change without notice.



TLA-7T101LF(-T) ISO8802.3(IEEE802.3) 10/100/1000BASE-T

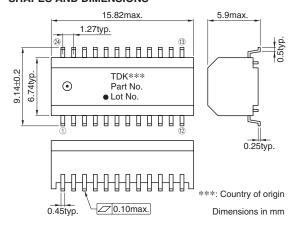
FEATURES

- · Product conforming to RoHS directive.
- Can be mounted with lead-free solder (260°C max.).
- 24-pin SMD package(1.27mm=50mil pin pitch).
- Excellent common-mode noise suppression.
- Inductance is 350µH or greater (f=100kHz, DC bias=8mA).
- Using the high-quality and wide-band ferrite cores for LAN.
- Packaging specification is taping and bulk(TLA-7T101LF-T: Tape and reel, TLA-7T101LF: Bulk).

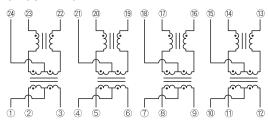
GENERAL SPECIFICATIONS

	4	
	4	
	1(1000BASE-T)	
Operating	–40 to +85°C	
Storage	-40 to +85°C	
	Erms:1500V[60s]	
		Operating −40 to +85°C Storage −40 to +85°C

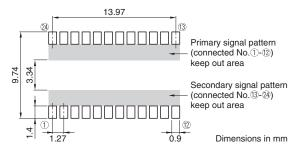
SHAPES AND DIMENSIONS



CIRCUIT DIAGRAM



RECOMMENDED PC BOARD PATTERN





ELECTRICAL CHARACTERISTICS

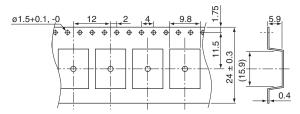
Part No.	Turns ratio 213:242 546:2019 879:086 1002:453	Inductance (μH)min. [DC bias 8mA, 100kHz] ②-② ②-③ ①-⑥ ①-⑥ ④-③	Insertion loss (dB)max. [0.1 to 100MHz] ②③-②② ⑤⑥-②⑭ ⑧⑨-①⑯ ①⑫-⑭⑬	Inter-winding stray capacitance (pF)max.[100kHz] 2 3 - 23 / 22 (5 6 - 20 / 9) (8 9 - 17 / 6) (1) / (2 - 4) / (3)
TLA-7T101LF(-T)	1CT:1CT	350	1	25

- Conformity to RoHS Directive: This means that, in conformity with EU Directive 2002/95/EC, lead, cadmium, mercury, hexavalent chromium, and specific bromine-based flame retardants, PBB and PBDE, have not been used, except for exempted applications.
- All specifications are subject to change without notice.



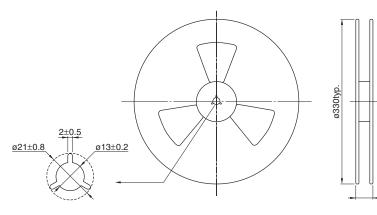
Quantity: 1000pieces/reel

TAPE DIMENSIONS

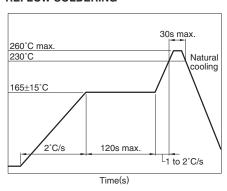


Dimensions in mm

REEL DIMENSIONS



RECOMMENDED SOLDERING CONDITION REFLOW SOLDERING



- Temperature is measured at the terminal portion of product (Using thermocoupler for measurement).
- This profile is reference data we recommend. Please check in your actual process.
- For reliable soldering, the thickness of solder paste screen should be over the terminal co-planality.
- The cutted end of terminal has no plating(out of subject of solder ability).

RECOMMENDED CONDITION FOR LONG TERM STORE

Dimensions in mm

When it stores for a long term, please avoid place of high temperature and high humidity. Recommend that it uses after the delivery within 1year.

Temperature range: +5 to +30°C Humidity: 60(%)RH max.

30.4max.

[•] All specifications are subject to change without notice.



Pulse Transformers/Connector Type

TLA-6T776F ISO8802.3(IEEE802.3) 10/100BASE-TX

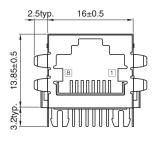
FEATURES

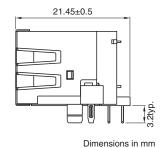
- Product conforming to RoHS directive.
- Pulse transformer, common mode choke, resistor and high withstanding voltage capacitor are integrated into RJ-45 modular jack.
- Excellent common mode noise suppression.
- Inductance is 200µH or greater (f=100kHz, DC bias=8mA).
- The product features high quality, containing a self-winding surface-mount pulse transformer and common mode choke.

GENERAL SPECIFICATIONS

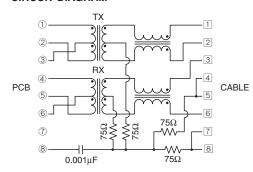
Pulse transformer		2
Common-mode choke		2
Port		1
Tomporoturo rongoo	Operating	–40 to +85°C
Temperature ranges	Storage	−40 to +85°C
	Otorage	40 10 100 0

SHAPES AND DIMENSIONS



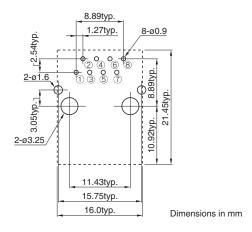


CIRCUIT DIAGRAM



N.C. pin: 7

RECOMMENDED PC BOARD PATTERN





ELECTRICAL CHARACTERISTICS

Part No.	Turns ratio ①③②:112 ④⑥⑤:36	Inductance (µH)min. [DC bias 8mA, 100kHz] 1]-[2] 3]-[6]	Insertion loss (dB)max. [0.1 to 100MHz] ①②-[12] [3]6]-④⑤	
TLA-6T776F	1CT:1 1CT:1	200 200	1.5 1.5	

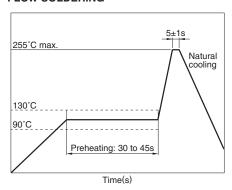
[•] Ta=25°C

- Conformity to RoHS Directive: This means that, in conformity with EU Directive 2002/95/EC, lead, cadmium, mercury, hexavalent chromium, and specific bromine-based flame retardants, PBB and PBDE, have not been used, except for exempted applications.
- All specifications are subject to change without notice.



Tray: 360pieces/box

RECOMMENDED SOLDERING CONDITION FLOW SOLDERING



Preheating: 90 to 130°C for 30 to 45 seconds.

Soldering: 255°C max. 5±1 seconds

- Perform flow soldering from the underside of the board.
- The surface of plastic protrusions inserted into the board may melt, but this causes no problems with regard to electrical properties or mounting.
- The cutted end of terminal has no plating(out of subject of solder ability).

RECOMMENDED CONDITION FOR LONG TERM STORE

When it stores for a long term, please avoid place of high temperature and high humidity. Recommend that it uses after the delivery within 1year.

Temperature range: +5 to +40°C Humidity: 10 to 75%RH max.

[•] All specifications are subject to change without notice.



TLA-6T785 ISO8802.3(IEEE802.3) 10/100BASE-TX

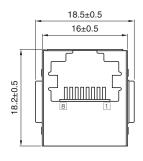
FEATURES

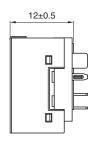
- · Product conforming to RoHS directive.
- Pulse transformer, common mode choke, resistor and high withstanding voltage capacitor are integrated into RJ-45 modular jack.
- Excellent common mode noise suppression.
- Inductance is 200µH or greater (f=100kHz, DC bias=8mA).
- The product features high quality, containing a self-winding surface-mount pulse transformer and common mode choke.

GENERAL SPECIFICATIONS

Pulse transformer		2	
Common-mode choke		2	
Port		1	
Tomporoture renese	Operating	−40 to +85°C	
Temperature ranges	Storage	−40 to +85°C	

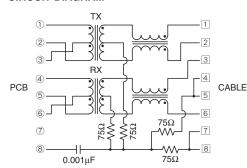
SHAPES AND DIMENSIONS





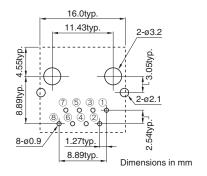
Dimensions in mm

CIRCUIT DIAGRAM



N.C. pin: ⑦

RECOMMENDED PC BOARD PATTERN





ELECTRICAL CHARACTERISTICS

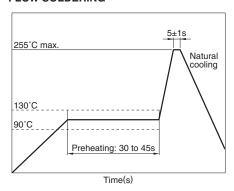
		Inductance	Insertion loss
	Turns ratio	(μH)min.	(dB)max.
Part No.	132:12	[DC bias 8mA, 100kHz]	[0.1 to 100MHz]
	465:36	1-2	12-12
		3-6	36-45
TLA CT70F	1CT:1	200	1.5
TLA-6T785	1CT:1	200	1.5

- Conformity to RoHS Directive: This means that, in conformity with EU Directive 2002/95/EC, lead, cadmium, mercury, hexavalent chromium, and specific bromine-based flame retardants, PBB and PBDE, have not been used, except for exempted applications.
- All specifications are subject to change without notice.



Tray: 500pieces/box

RECOMMENDED SOLDERING CONDITION FLOW SOLDERING



Preheating: 90 to 130°C for 30 to 45 seconds.

Soldering: 255°C max. 5±1 seconds

- Perform flow soldering from the underside of the board.
- The surface of plastic protrusions inserted into the board may melt, but this causes no problems with regard to electrical properties or mounting.
- The cutted end of terminal has no plating(out of subject of solder ability).

RECOMMENDED CONDITION FOR LONG TERM STORE

When it stores for a long term, please avoid place of high temperature and high humidity. Recommend that it uses after the delivery within 1year.

Temperature range: +5 to +40°C Humidity: 10 to 75%RH max.

[•] All specifications are subject to change without notice.



LC Modules

TLA-3M103LF(-T) ISO8802.3(IEEE802.3) 10BASE-T

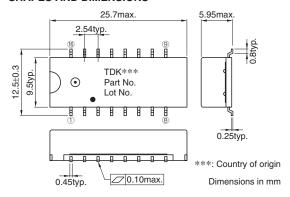
FEATURES

- · Product conforming to RoHS directive.
- Can be mounted with lead-free solder (260°C max.).
- 16-pin SMD package (2.54mm=100mil pin pitch).
- Pulse transformer, common-mode choke and low pass filter are integrated into 16-pin SMD package.
- Using the high-quality and wide-band ferrite cores for LAN.
- Packaging specification is taping and bulk(TLA-3M103LF-T: Tape and reel, TLA-3M103LF: Bulk).

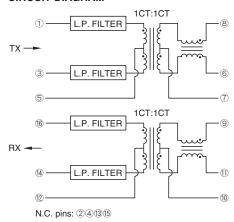
GENERAL SPECIFICATIONS

Low pass filter		2
Pulse transformer		2
Common-mode choke		2
Port		1
Tomporatura rangos	Operating	0 to +70°C
Temperature ranges	Storage	−40 to +85°C
Withstanding voltage		Erms:1500V[60s]


SHAPES AND DIMENSIONS



CIRCUIT DIAGRAM



RECOMMENDED PC BOARD PATTERN







ELECTRICAL CHARACTERISTICS

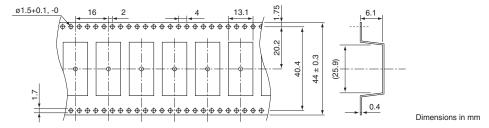
Part No.	Insertion loss (dB)max.[5 to 10MHz] ①3-8⑥ ⑨①-1⑥④	Attenuation (dB)min.[30 to 100MHz] ①3-⑧⑥ ⑨①-⑥⑭	Impedance (Ω)typ.[5 to 10MHz] ①-③, ⑧-⑥ ⑥-⑭, ⑨-⑪	C.M.R.R. (dB)min.[1 to 100MHz] ①③-⑧⑥ ⑥⑭-⑨⑪
TLA OMIOOLE/ T\	1	25	100, 100	25
TLA-3M103LF(-T)	1	25	100, 100	25

- Conformity to RoHS Directive: This means that, in conformity with EU Directive 2002/95/EC, lead, cadmium, mercury, hexavalent chromium, and specific bromine-based flame retardants, PBB and PBDE, have not been used, except for exempted applications.
- · All specifications are subject to change without notice.

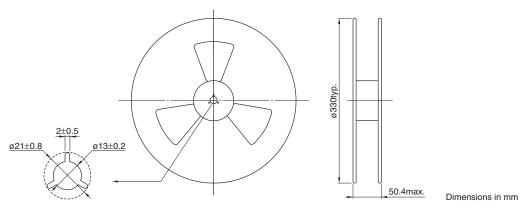


Quantity: 600pieces/reel

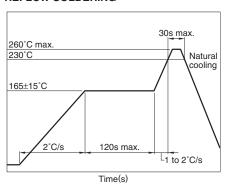
TAPE DIMENSIONS



REEL DIMENSIONS



RECOMMENDED SOLDERING CONDITION REFLOW SOLDERING



- Temperature is measured at the terminal portion of product (Using thermocoupler for measurement).
- This profile is reference data we recommend. Please check in your actual process.
- For reliable soldering, the thickness of solder paste screen should be over the terminal co-planality.
- The cutted end of terminal has no plating(out of subject of solder ability).

RECOMMENDED CONDITION FOR LONG TERM STORE

When it stores for a long term, please avoid place of high temperature and high humidity. Recommend that it uses after the delivery within 1year.

Temperature range: +5 to +30°C Humidity: 60(%)RH max.

[•] All specifications are subject to change without notice.



Pulse Transformers/SMD Type

ALT4532

FEATURES

- The ALT4532 Series is a wound chip type pulse transformer developed for LANs.
- Compatible with 10BASE-T, 100BASE-TX, and 1000BASE-T.
- · High-quality product with automatic winding.
- Product conforming to RoHS directive.

APPLICATIONS

LAN interface portion of various devices such as network devices, communication devices, and digital home appliances

PRODUCT IDENTIFICATION

- (1) Series name
- (2) Dimensions L×W
- (3) Inductance[at 100kHz/DC bias=8mA]

201 : 200µH min.

(4) Packaging style

T: ø330mm reel taping

(5) TDK internal code

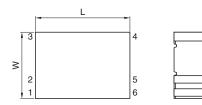
SPECIFICATIONS

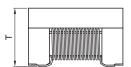
Temperature range	Operating	−40 to +85°C
	Storage(After mount)	-40 to +85°C

PACKAGING STYLE AND QUANTITIES

Packaging style	Reel	Quantity
Taping	ø180mm	2000 pieces/reel

SHAPES AND DIMENSIONS





Туре

ALT4532-171-T001

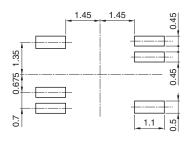
ALT4532-201-T001

	Dimensions in mm
W	T
3.2±0.2	2.2max.
3.2±0.2	2.9max.

RECOMMENDED PC BORARD PATTERN

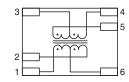
4.5±0.2

4.5±0.2



Dimensions in mm

MEASURING CIRCUIT



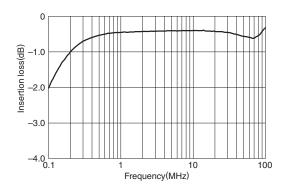
ELECTRICAL CHARACTERISTICS

Part No.	Turns ratio ①⑥②:⑤③④	Inductance (μH)min. [DC bias 8mA, 100kHz] ①-② ⑤-④	Insertion loss (dB)max. [0.1 to 100MHz] ①②-⑤④	Inter-winding stray capacitance (pF)max. [100kHz]
ALT4532-171-T001	1CT : 1CT	170	2.5	35
ALT4532-201-T001	1CT : 1CT	200	1.5	35

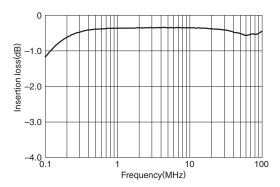
- Conformity to RoHS Directive: This means that, in conformity with EU Directive 2002/95/EC, lead, cadmium, mercury, hexavalent chromium, and specific bromine-based flame retardants, PBB and PBDE, have not been used, except for exempted applications.
- · All specifications are subject to change without notice.



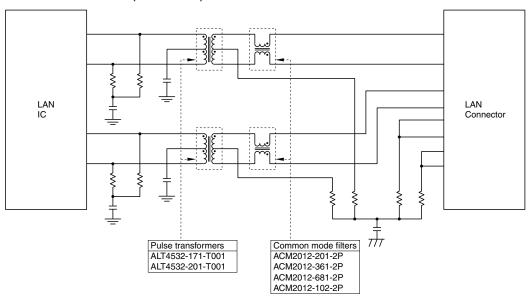
TYPICAL ELECTRICAL CHARACTERISTICS INSERTION LOSS vs. FREQUENCY CHARACTERISTICS ALT4532-171-T001



ALT4532-201-T001



TYPICAL APPLICATIONS (100BASE-TX)



Note) Peripheral circuits differ depending on the IC used; check the circuits with the application note of the IC, etc.

[•] All specifications are subject to change without notice.