



PCN Number: 1604-3 Chgnot.doc rev. __ 4/16

Product/Process Change Notification (PCN)

Customer: SOLID STATE SUPPLIES LTD

Date: 24 August 2016

Customer Part # affected:

A1120EUA-T	A1220EUA-T	A1221EUA-T	A3290KUA-T	A3295KUA-T
A1120LUA-T	A1220LUA-T	A1221LUA-T	A3291KUA-T	
Including all finishing suffix variations of the sales root listed				

Originator: Stylianos Kalakonas	Phone: 603-626-2484	Fax: 603-641-5336
<u>Duration of Change:</u>	Permanent X	Temporary (explain)
Summary description of change: Part C	Change: X Process Ch	nange: X Other:

1. Package:

Allegro is discontinuing its legacy UA 3-pin single inline package (SIP) as we invest in our next generation UA SIP featuring advancements in assembly technology, a matrix high density (HD) leadframe, and state of the art mold compound. Please take note of the minor dimensional and material changes.

2. Wafer Fabrication Dual Sourcing:

Allegro has qualified and added a second source wafer foundry located in Taiwan for the subject devices. Allegro's partnership with a leading global semiconductor foundry coupled with our existing sister company PSL, will provide continued security of supply for our customers as well as support Allegro forecasted growth.





What is the part or process changing from?

1. Package:

Allegro's legacy UA package. Please reference DWG-0949.

Mold Compound: MG35F

Package lead length: 15.75 +/- 0.51 mm

Lead Finish: Trim after tin plate Dam bar from package: 2.16 mm Mold gate top of the package: None

No Draft Angle from Top Mold to back of package

2. Wafer fab:

Allegro currently manufactures wafers for <u>(See attached affected parts List)</u> at Polar Semiconductor Inc. (PSI), Bloomington, MN, USA using DABIC 6 technology.

3. Top Branding:

See attached picture for existing Allegro legacy UA package branding.

What is the part or process changing to?

1. Package:

Allegro's Matrix HD UA package. Please reference DWG-9067.

Mold Compound: G700-LS, Rohs compliant low stress, green mold compound

Package lead length: 14.99 +/- 0.25 mm

Lead Finish: Trim before Tin plate resulting in plating of the dambar with no exposed Cu

Dam bar from package: 1.02 mm

Mold gate top of the package: The redesigned with mold "pull-backs" in the gate and tie bar areas prevent mold flashing and burrs from protruding beyond the gate and tie bars. The 10° Draft Angle from Top Mold to back of package improves ejection from the mold.

2. Wafer fab:

Allegro has added a second source wafer fabrication facility, United Microelectronics Corporation (UMC), located in Hsinshu, Taiwan. As a leading global semiconductor foundry, UMC utilizes the same Allegro DABIC6 technology to manufacture the subject parts. Both wafer fabrication facilities are in full compliance with the electrical and dimensional parameters on the existing Allegro published datasheet.

3. Top Branding:

Please see attached picture of top brand of Matrix HD UA package.

Other minor changes in the flow and BOM internal to the package will be provided in the PPAP.





There is no impact to function for these part changes.

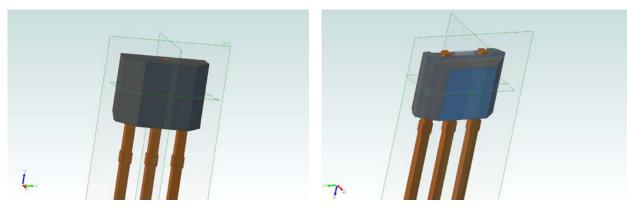
Note: Validation of equivalence within a specific application is at the discretion of the Customer.

Is a PPAP update required?	Yes X	No
Reliability testing required?	Yes	No (explain)





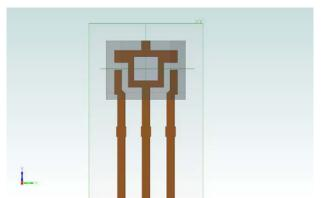
Legacy UA vs Matrix HD UA - Visual Differences



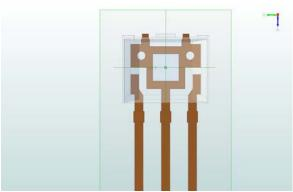
Legacy UA Matrix HD UA

• Top of package on the Matrix HD UA has tie and dam bar protrusions

Legacy UA vs Matrix HD UA – Leadframe Differences



Legacy UA leadframe



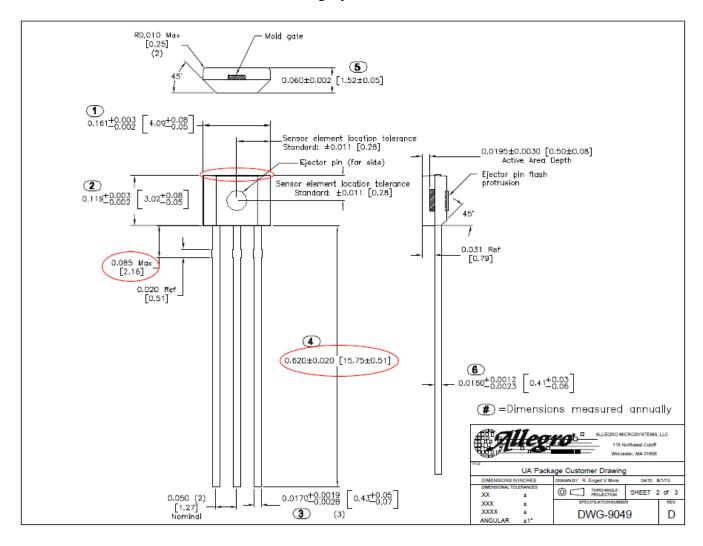
Matrix HD UA leadframe





Legacy UA vs Matrix HD UA - Dimensional Comparison

Legacy UA

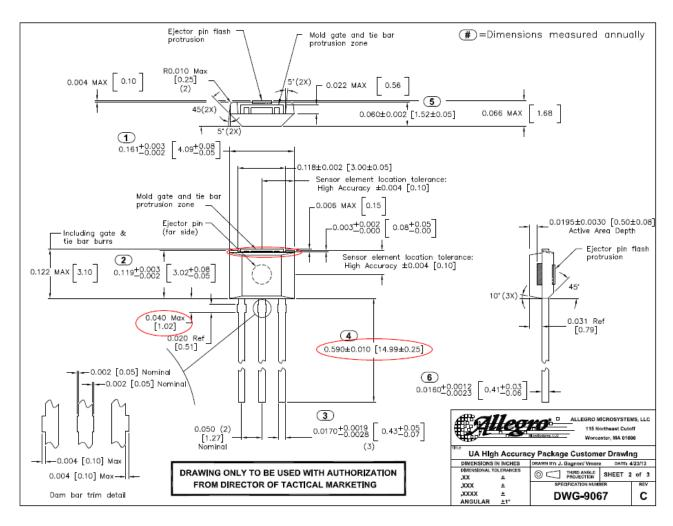






Legacy UA vs Matrix HD UA - Dimensional Comparison Continued

Matrix HD UA



Package	Width (mm)	Height (including tie & gate bar protrusions) (mm)	Lead Length (mm)	Leadframe Mold Offset (mm)
Legacy UA	4.09 (+0.08, -0.05)	3.02 (+0.08, -0.05)	15.75 +/-0.51	+/-0.101
Matrix HD UA	4.09 (+0.08, -0.05)	3.02 (+0.08, -0.05)	14.99 +/-0.25	+/-0.051





Top Branding Comparison

Legacy UA Matrix HD UA

O1E 101

- Legacy UA Top Branding: Last two digits of part number + Temperature range designator
- Matrix HD UA Top Branding: Last three digits of the part number





Expected completion date for internal qualification: November 2016			
_		availability date: Dec. 201 (Three wo	eeks upon request)
Expected sample availability date: Available			
Customor Annuavale	Yes	Date Required:	or earlier
Customer Approval:	No X	Notification Only	
In the event the customer cannot approve the change Allegro will support Non-Cancellable Non-Returnable Last Time Buy (LTB) orders for the existing solution. LTB purchase orders must have requested delivery no later than 12 months from date below with a quantity that cannot exceed one year of demand unless there is a separate agreement with Allegro.			
Final D	ate to place	LTB orders: August 2017	
Please note: It is our intention and Allegro's procedure for product/p judgment, to provide notificat function. However, as Allegro c every application; the customer application suitability. If samples contact information provided here any questions. We would kindly implementation. Unless both par implemented as scheduled.	orocess chang ion of signi annot ensure retains respo are needed for in. Please con y request you	ge notification, Allegro strive ficant changes that may evaluation of product/proce ensibility to validate the im r validation of a change, reque ntact your Account Manager ar consideration so we can	es, based on its technical affect form, fit or ess changes for each and spact of a change on its tests may be made via the or local Sales contact for meet our target date for
Customer comments/Conditions of	of Acceptance	:	
Approved by:	Date:	,	Title:

cc: Allegro Sales/Marketing/Quality