Features TRIAC Dimmable LED Driver

- Triac –dimmable with leading or trailing edge dimmers
- Class II with SELV output (no earth required)
- Extra-large screw terminals and integrated cable clamps for easy installation
- Power factor corrected >0.95
- Dimming range 1..100%
- Compatible with a wide range of dimmers

RACT18

18 Watt TRIAC Dimmable Single Output

RECON

AC/DC Converter



















IEC/EN61347 Certified IEC/EN61347-2-13 Certified EN61547 Certified EN62493 Certifed EN55015 Compliant CB Report

Description

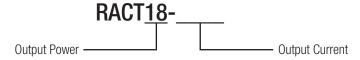
The RACT18-xxx series are low cost, triac-dimmable, constant current 18W LED drivers available with either 350mA, 500mA, 700mA, 1.05A or 1.4A full-range outputs. The drivers are Class II (double insulated) meaning no earth connection is required. The phase angle dimming works with leading or trailing edge dimmers. The RACT18 is suitable for indoor locations up to 50° C ambient temperature and is certified for building into furniture for applications such as dimmable shelf lighting, cove lighting or accent lighting. It is CE marked (LVD + EMC + RoHS) and has the international IEC61347-1 CB report certification.

Selection Guide					
Part Number	Input Voltage Range [VAC]	Output Voltage Range [VDC]	Output Current [mA]	Efficiency min. @rated loa [%]	Output d Power [W]
RACT18-350	198-264	26-52	350	85	18
RACT18-500	198-264	18-36	500	84	18
RACT18-700	198-264	13-26	700	85	18
RACT18-1050	198-264	9-18	1050	82	18
RACT18-1400	198-264	6.5-13	1400	82	18

All LED Drivers may not be used without a load. They must be switched on the primary side only.

Noncompliance may damage the LED or reduce its lifetime.

Model Numbering



Specifications (measured @ ta= 25°C, 240VAC, rated load unless otherwise specified)

Parameter	Condition	Min.	Тур.	Max.
Input Voltage Range		198VAC	230VAC	264VAC
Input Current	RACT18-350,1050,1400 RACT18-500,700			110mA 120mA
Inrush Current	full load			5A
No Load Power Consumption				1W
Input Frequency Range		50Hz		60Hz
Power Factor	full load	0.95		
THD	full load			20%
Start-up Time				500ms

www.recom-power.com REV: 0/2017 L-1



Series

Specifications (measured @ ta= 25°C, 240VAC, rated load unless otherwise specified)

Parameter	Condition	Min.	Тур.	Max.
	RACT18-350,700,1050		60kHz	
Internal Operating Frequency	RACT18-500		64kHz	
	RACT18-1400		65kHz	
	RACT18-350			150mA
	RACT18-500			200mA
Output Ripple Current (1)	RACT18-700			260mA
	RACT18-1050			700mA
	RACT18-1400			560mA

Notes:

Note1: Measured at 20MHz BW by using a 12" twisted pair-wie terminated with a $0.1\mu F$ and $47\mu F$ capacitor parallel across output.

REGULATIONS		
Parameter	Condition	Value
Output Accuracy		±5% typ.
Load Regulation		5% max.
Line Regulation		5% max.

PROTECTION				
Parameter	Cor	ndition		Value
Input Fuse				fusible resistor
Short Circuit Protection (SCP)			Latch OFF, auto recover	y after fault condition is removed
Over Voltage Protection (OVP)	RACT18-350 RACT18-500 RACT18-700 RACT18-1050 RACT18-1400		60VDC max. 43VDC max. 33VDC max. 24VDC max. 22VDC max.	Latch OFF, auto recovery after fault condition is removed
Over Load Protection (OLP)			Latch OFF, auto recover	y after fault condition is removed
Over Temperature Protection (OTP)	110°C		Latch OFF, auto recover	y after fault condition is removed
Isolation Voltage	I/P to O/P tested for 1 minute			3.75kVAC
Leakage Current				5mA max.

Maximum loading of automatic circuit breakers*

* @ 230VAC, 10hm, 90° phase angle and max. load

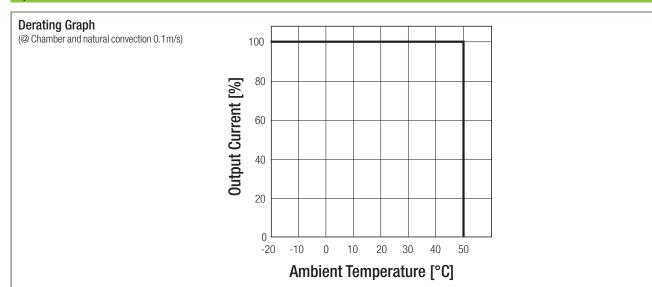
Circuit Breaker	Circuit Breaker Current			
Тур	10A	16A	20A	25A
В	24	38	46	58
С	38	62	74	92

ENVIRONMENTAL			
Parameter	Condition	Value	
Operating Temperature Range	without derating @ natural convection 0.1m/s (see graph)	-20°C to +50°C	
Max. Case Temperature	at tc point	+80°C max.	
Operating Humidity	non-condensing	5-85% RH	
IP Rating		IP20	
Pollution Degree		PD2	
Design Lifetime	+25°C ambient	>30 x 10 ³ hours	
continued on next page			



Series

Specifications (measured @ ta= 25°C, 240VAC, rated load unless otherwise specified)



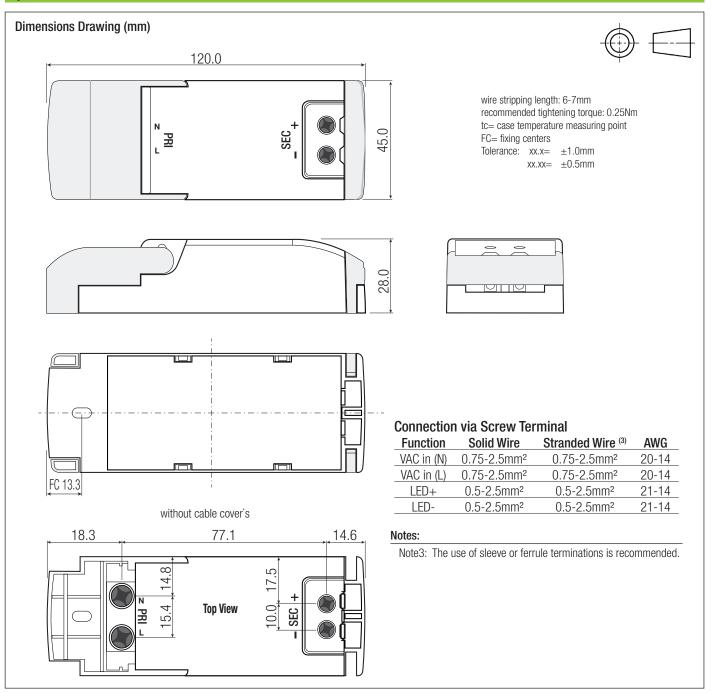
SAFETY AND CERTIFICATIONS			
Certificate Type (Safety)	Report Number	Standard	
Lamp Controlgear General Requirments for Safety (CB Scheme)		IEC61347-1:2007, 2nd Edition	
Lamp Controlgear Particular Requirements (CB Scheme)	325797	IEC61347-2-13: 2014, 2nd Edition	
Lamp Controlgear General Requirments for Safety (LVD)	323797	EN61347-1:2007, 2nd Edition	
Lamp Controlgear Particular Requirements (LVD)		EN61347-2-13: 2014, 2nd Edition	
RoHS2+		RoHS 2011/65/EU + AM2015/863	
EMC Compliance	Condition	Standard / Criterion	
Limits and methods of measurement of radio disturbance characteristics of electrical lighting and similar equipment		EN55015: 2013 +A1 2015	
Limits for harmonic current emissions		IEC61000-3-2: 2014, Class C	
Limitation of voltage fluctuations/flicker in low-voltage systems		IEC61000-3-3:2013	
Equipment for general Lighting Purpose EMC Immunity Requirements		IEC61547:2009	
Assessment of lighting equipment related to human exposure to electromagnetic fields		EN62493:2015	
ESD Electrostatic discharge immunity test	±8kV Air Discharge, ±4kV Contact Discharge	IEC61000-4-2, Criteria A	
Radiated, radio-frequency, electromagnetic field immunity test	3V/m	IEC61000-4-3, Criteria A	
Fast Transient and Burst Immunity	L-N= \pm 1kV; DC Output= \pm 0.5kV	IEC61000-4-4, Criteria A	
Surge Immunity	$L-N=\pm0.5kV$	IEC61000-4-5, Criteria A	
Immunity to conducted disturbances, induced by radio-frequency fields	3V r.m.s.	IEC61000-4-6, Criteria A	
Valtaga Dina and Interruptions	>95% reduction	IEC61000-4-11, Criteria B	
Voltage Dips and Interruptions	30%	IEC61000-4-11, Criteria B	

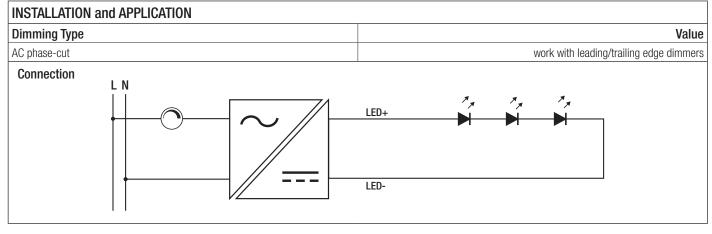
Parameter	Туре	Value
NA-A-vi-I	Case	Plastic (UL94V-2)
Material	PCB	FR4 (UL94V-0)
Package Dimension (LxWxH)		120.0 x 45.0 x 28.0mm
Package Weight		100g typ.



Series

Specifications (measured @ ta= 25°C, 240VAC, rated load unless otherwise specified)







Series

Specifications (measured @ ta= 25°C, 240VAC, rated load unless otherwise specified)

PACKAGING INFORMATION			
Parameter	Туре	Value	
Packaging Dimension (LxWxH)	cardboard box	330.0 x 137.0 x 55.0mm	
Packaging Quantity		10pcs	
Storage Temperature Range		-20°C to +70°C	
Storage Humidity	non-condensing	5-85% RH	

www.recom-power.com REV.: 0/2017 L-5