Product Line

Product No.

SKRTLAE010

SKRTLBE010

Taping

Note

1 reel

3,000

Packing Specifications

Number of packages (pcs.)

30,000

For reels of 330mm diameter, please inquire.

Operating force

1.6N

1 case / Japan | 1 case / export packing

Typical Specifications

Initial contact resistance

Operating life (5mA 5V DC)

100,000 cycles

Export package

measurements (mm)

Guide bosses

With

Without

Items

Side push with high solder strength & tactile feeling

Rating (max.)

Rating (min.)

Travel (mm)

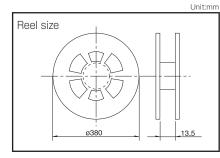


		30,000	12	401×401×214
--	--	--------	----	-------------

Tape width (mm)

Operating direction

Side push



Specifications

50mA 12V DC

10µA 1V DC

500mΩ max.

0.2

Japan

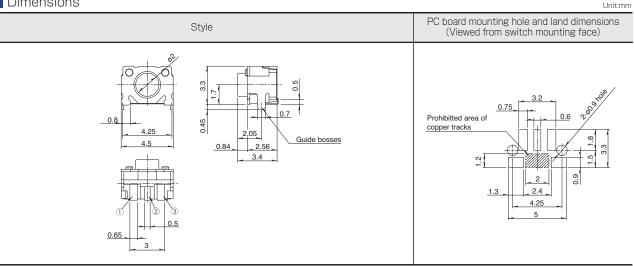
3,000

Minimum order unit (pcs.)

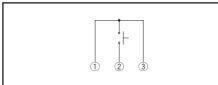
Export

3,000

Dimensions



Circuit Diagram





Туре						arp Feeling 7 Surface Mou				
	Series	SKHU	SKTD	SKSN	SKTG	SKSL	SKSC	SKRT	SKRV	SKRH
	Photo	Per		T	NEW	6		S.	۲	43
Features		_	Low-profile	Mid-mount	Half-n	nount	Low-profile	_		L on switch switch
	Water-proof	0	•		•	_	_	_	_	_
Dust-proof		0	•	_	•	_	_	_	_	_
	IP standard	_	67 equivalency		67 equivalency	_	_	_		
	Top push	•	_	_	_	_	_	_	•	•
Operatir directio			•	•	•	•	•	•	•	•
	W	6.2	3.9	6.2	5.2	4.5	3.5	4.5	6.45	7.35
Dimensic (mm)	ons D	6.3	2.9	3	3.5	2.6	3.55	3.4	6.4	7.5
	Н	2.5/3.1	1.55	3.5	1.55	2.2	1.25	3.3	4	5
Operatio force coverag	2N to 3N		\$	ŧ	\$	ţ	ţ	¢	See the relev respective proc	ant pages for duct descriptio
	Travel (mm)	0.25	0.15	0.2	0.	15	0.	2	See the relev respective proc	ant pages for duct descriptio
Ground terminal		•	•	•	•	•	0	•	•	•
Operating temperature range		−40℃ to +85℃	—30°C to +85°C	—40°C to +85°C	-:	30℃ to +8!	5°C	—40℃ to +90℃	—20°C to +70°C	—40°C to +85
Automotive use		0	_	_	_	_	_	_	_	_
	Life Cycle		*2							
	Rating (max.) (Resistive load)					0mA 12V [
Electrical performance	Rating (min.) (Resistive load)	10µA 1V DC								
	Insulation resistance	100MΩ min. 100V DC 1min.								
	Voltage proof	250V AC 1min. 100V AC 1min. 250V AC 1min. 100V AC 1min. 250V AC 1min. 100V AC 1min.								
	Vibration	10 to 55 to 10Hz/min., the amplitude is 1.5mm for all the frequencies, in the 3 direction of X, Y and Z for 2 hours respectively								
Durability	Lifetime	Shall be in accordance with individual specifications.								
	Cold				-40℃ 96h				-30℃ 96h	–40℃ 96
nvironmental performance	Dry heat	90°C 96h	85°C 96h	90°C 96h	85°C 96h		90°C 96h		80°C 96h	90°C 961
	Damp heat	60°C, 90 to 95%RH 96h						1		
	Page	237	239	240	241	242	243	245	453	454
	itch [™] Soldering Con	ditions · ·				D : Depth H : Heigh	. The most out I. The most out t. The minimun	er dimension dimension if	excluding ter f there are var	minal portic riances.

1. The automotive operating temperature range to be individually discussed upon request.

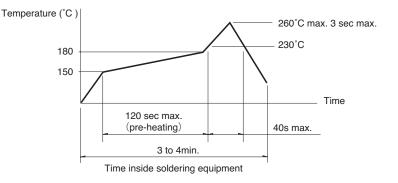
2. Indicates applicability to all products in the series, while \bigcirc indicates applicability to some products in the series.

TACT Switch[™]

Condition for Reflow

Available for Surface Mount Type.

- 1. Temperature measurement: Thermocouple ϕ 0.1 to 0.2 CA (K) or CC (T) at solder joints (copper foil surface) A heat resistive tape should be used to fix thermocouple.
- 2. Temperature profile



Notes

- 1. The above temperature shall be measured of the top of switch. There are cases where the PC board's temperature greatly differs from that of the switch, depending on the material, size, thickness of PC boards and others. The above-stated conditions shall also apply to switch surface temperatures.
- 2. Soldering conditions differ depending on reflow soldering machines. Prior verification of soldering condition is highly recommended.

Conditions for Auto-dip

Available for Snap-in Type and Radial Type.

Items	Condition
Flux built-up	Mounting surface should not be exposed to flux
Preheating temperature	Ambient temperature of the soldered surface of PC board. 100°C max.
Preheating time	60s max.
Soldering temperature	260°C max.
Duration of immersion	5s max.
Number of soldering	2times max.

SKHH, SKPD Series

Items	Condition
Flux built-up	Mounting surface should not be exposed to flux
Preheating temperature	Ambient temperature of the soldered surface of PC board. 110°C max.
Preheating time	60s max.
Soldering temperature	260°C max.
Duration of immersion	5s max.
Number of soldering	2times max.

SKQJ, SKQK, SKEG Series

Items	Condition
Flux built-up	Mounting surface should not be exposed to flux
Preheating temperature	Ambient temperature of the soldered surface of PC board. 100 $\ensuremath{\mathbb{C}}$ max.
Preheating time	45s max.
Soldering temperature	255°C max.
Duration of immersion	5s max.
Number of soldering	2times max.

Notes

1. Prevent flux penetration from the top side of the TACT Switch[™].

- 2. Switch terminals and a PC board should not be coated with flux prior to soldering.
- 3. The second soldering should be done after the switch is stable with normal temperature.
- 4. Use the flux with a specific gravity of min 0.81.
- (EC-19S-8 by TAMURA Corporation, or equivalents.)

Manual Soldering

	<u> </u>
Items	Condition
Soldering temperature	350°C max.
Duration of soldering	Зs max.
Capacity of soldering iron	60W max.

SKHH, SKHW, SKRG, SKPD Series

Items	Condition
Soldering temperature	360°C max.
Duration of soldering	3s max.
Capacity of soldering iron	60W max.

SKTD, SKTG, SKQJ, SKQK, SKEG Series

Items	Condition
Soldering temperature	350°C max.
Duration of soldering	Зs max.
Capacity of soldering iron	20W max.

