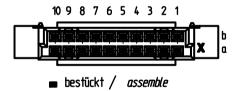
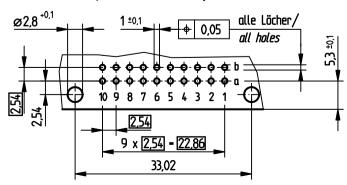


Bestückungsplan / contact layout



Leiterplatten-Lochbild / PCB drillhole pattern

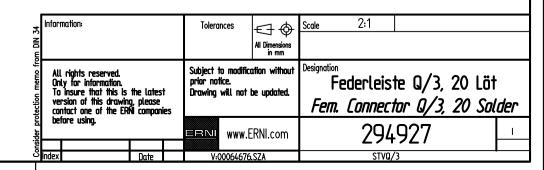


Tauchlötaschluß 0.3 x 0.7 mm / solder terminal 0.3 x 0.7 mm Isolierwerkstaff / hausing material : PBT GF30

Bauart 7 / type 7

Anforderungsstufe 2 = 400 Steckzyklen / performance class 2 = 400 mating cycles
Fehlende Maße und Angaben gemäß IEC 60 603-2 / DIN EN 60 603-2
Missing information and dimensions according to IEC 60 603-2

Bedruckung siehe Zeichnung 294875 Marking see drawing 294875



Mouser Electronics

Authorized Distributor

Click to View Pricing, Inventory, Delivery & Lifecycle Information:

<u>TE Connectivity</u>: 294927-E