# MICRO-MATCH FEM.SE ACTIVE

### Micro-MaTch | Micro-MaTch Industrial


TE Part # 1-215460-6 TE Internal #: 1-215460-6

FEMALE-ON-BOARD CONNECTOR SIDE ENTRY

View on TE.com >



Connectors > PCB Connectors > Wire-to-Board Connectors > FFC, FPC & Ribbon Connectors > Ribbon Cable Connectors > FEMALE-ON-BOARD CONNECTOR SIDE ENTRY



Connector System: Board-to-Board

Number of Positions: 16

Centerline (Pitch): 1.27 mm [ .05 in ]

PCB Mount Retention: With

PCB Mount Retention Type: Kinked Solder Tails

All FEMALE-ON-BOARD CONNECTOR SIDE ENTRY (45)

### **Features**

### **Product Type Features**

Product Type	Connector
Board Standoff	With
Type of Connector	Female-on-Board
Connector Type	Connector Assembly
Header Type	Shrouded
Connector System	Board-to-Board
Row-to-Row Spacing	1.5 mm
Connector Style	Receptacle
Profile	Standard
Connector & Contact Terminates To	Printed Circuit Board
Configuration Features	

### **Configuration Features**

Ejection Latches	Without
Number of Positions	16
PCB Mount Orientation	Right Angle

#### **Electrical Characteristics**

Operating Voltage	100 VAC
Insulation Resistance	1000 ΜΩ

TE Part # 1-215460-6 TE Internal #: 1-215460-6



### **Body Features**

Body Features	
Daisy Chain	Without
Contact Features	
Contact Termination Area Plating Material	Tin
Contact Design	Dual Beam
Contact Transmits (Typical)	Signal (Data)
Vacuum Tape	Without
Contact Mating Area Plating Thickness	3 – 5 μm[118.11 – 196.85 μin]
Contact Termination Area Plating Thickness	3 – 5 μm[118.11 – 196.85 μin]
Contact Type	Socket
Contact Mating Area Plating Material	Tin
Contact Underplating Material	Nickel
PCB Contact Termination Area Plating Material	Tin
Contact Base Material	Phosphor Bronze
Contact Current Rating (Max)	1.5 A
Termination Features	
Termination Post Length	3.1 mm[.122 in]
Termination Method to Printed Circuit Board	Through Hole
Mechanical Attachment	
Locking Latch	Without
Polarization	Without
Mating Retention	Without
Mating Alignment	With
Contact Retention in Housing	Press-Fit
PCB Mount Alignment	Without
Panel Mount Feature	Without
PCB Mount Retention	With
PCB Mount Retention Type	Kinked Solder Tails
Mating Alignment Type	Polarization
Mating Connector Lock	Without
Housing Features	
Mating Entry Location	Side

#### MICRO-MATCH FEM.SE

TE Part # 1-215460-6 TE Internal #: 1-215460-6



Housing Material	Polyester - GF
Housing Color	Red
Centerline (Pitch)	1.27 mm[.05 in]
Dimensions	
Length	22.4 mm[.881 in]
Height	5.8 mm[.23 in]
Usage Conditions	
Operating Temperature Range	-40 – 105 °C
Industry Standards	
UL Flammability Rating	UL 94V-0
Packaging Features	
Packaging Quantity	2500

Reel

### **Product Compliance**

Packaging Method

For compliance documentation, visit the product page on TE.com>

EU RoHS Directive 2011/65/EU	Compliant
EU ELV Directive 2000/53/EC	Compliant
China RoHS 2 Directive MIIT Order No 32, 2016	No Restricted Materials Above Threshold
EU REACH Regulation (EC) No. 1907/2006	Current ECHA Candidate List: JAN 2019 (197) Candidate List Declared Against: JAN 2018 (181)
Halogen Content	Not Low Halogen - contains Br or Cl > 900 ppm.
Solder Process Capability	Wave solder capable to 265°C

#### Product Compliance Disclaimer

This information is provided based on reasonable inquiry of our suppliers and represents our current actual knowledge based on the information they provided. This information is subject to change. The part numbers that TE has identified as EU RoHS compliant have a maximum concentration of 0.1% by weight in homogenous materials for lead, hexavalent chromium, mercury, PBB, PBDE, DBP, BBP, DEHP, DIBP, and 0.01% for cadmium, or qualify for an exemption to these limits as defined in the Annexes of Directive 2011/65/EU (RoHS2). Finished electrical and electronic equipment products will be CE marked as required by Directive 2011/65/EU. Components may not be CE marked. Additionally, the part numbers that TE has identified as EU ELV compliant have a maximum concentration of 0.1% by weight in homogenous materials for lead, hexavalent chromium, and mercury, and 0.01% for cadmium, or qualify for an exemption to these limits as defined in the Annexes of Directive 2000/53/EC (ELV). Regarding the REACH Regulations, TE's information on SVHC in articles for this part number is still based on the European Chemical Agency (ECHA) 'Guidance on requirements for substances in articles' (Version: 2, April 2011), applying the 0.1% weight on weight concentration threshold at the finished product level. TE is aware of the European Court of Justice ruling of September 10th, 2015 also known as O5A (Once An Article Always An Article) stating that, in case of 'complex object', the threshold for a SVHC must be applied to both the

TE Part # 1-215460-6 TE Internal #: 1-215460-6



product as a whole and simultaneously to each of the articles forming part of its composition. TE has evaluated this ruling based on the new ECHA "Guidance on requirements for substances in articles" (June 2017, version 4.0) and will be updating its statements accordingly.

### Compatible Parts



TE Part # 1-338728-6
MICROM. MOB SMD CON



TE Part # 1-215464-6 16P.MICRO-MATCH MOB



TE Part # 8-215464-6 16P.MICRO-MATCH MOB



TE Part # 8-215083-6 MICRO-MATCH MOW.16P



TE Part # 1-215083-6 MICRO-MATCH MOW.16P



TE Part # 8-338728-6
MICROM. MOB SMD CON



TE Part # 1-338095-6 MICRO-MATCH COSI HSG

### Also in the Series | Micro-MaTch Industrial



Pluggable I/O Cable Assemblies(54)




Ribbon Cable Connectors (203)



Wire-to-Board Connector Contacts(4)


## Customers Also Bought




TE Part #5177983-8 0.8FH,R05H.5,160,08/Sn,TU



TE Part #826467-2 2P MOD II SHROUDED HEADER, ST



TE Part #1-827064-0 10P MOD2 STIFT LEI




TE Part #1333215-6 ANVIL EF .070

TE Part # 1-215460-6 TE Internal #: 1-215460-6





TE Part #2286546-5 HSD,HDR ASSY,90DEG, COD E



TE Part #3-1333216-2 ANVIL, END FEED (.080)



### **Documents**

### **Product Drawings**

MICRO-MATCH FEM.SE

English

#### **CAD Files**

3D PDF

3D

**Customer View Model** 

ENG\_CVM\_CVM\_1-215460-6\_J.2d\_dxf.zip

English

**Customer View Model** 

ENG\_CVM\_CVM\_1-215460-6\_J.3d\_igs.zip

English

**Customer View Model** 

ENG\_CVM\_CVM\_1-215460-6\_J.3d\_stp.zip

English

### Datasheets & Catalog Pages

Micro-MaTch Catalog

English

**Ribbon Cable Interconnect Solutions** 

English

Centerline Micro-Match Connector Series

English

### **Product Specifications**

**Product Specification** 

English

### **Agency Approvals**

**UL Report** 

English