

The product information below may not be complete. If you need documentation, similar, compatible or replacement products, please contact

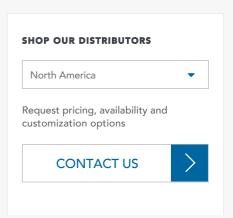
## SHELL ASM

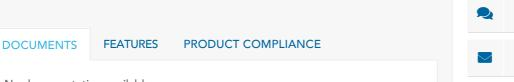


Search by part # or keyword Q

TE Part # 1234-345-21192 TE Internal #: Y1234-345-21192000

**Compatible Parts & Tooling** 





No documentation available.

Please review product documents or contact us for the latest agency approval information.

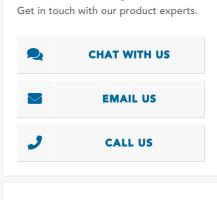
Detailed product features are not currently available online.

Statement of

Statement of Compliance pdf

FOR PARTNERS

Distributors



We are here to help!

Please give us feedback: Did you find what you need on this page?

YES

Compliance



CALL US

Need help?

TE News Center

Our Company

ABOUT TE CONNECTIVITY

of Sale

Email or Call Us Find Authorized Distributors

**CUSTOMER SUPPORT** 

Shop Online in the TE Store

Japan (日本語)

Afghanistan (EN) Find Your Country/Region ▼



