


SLF12575T-470M2R7-PF

Applications	Commercial Grade	
Feature	Wire Wound Wire Wound	
	Shield Magnetic Shield	
	Ferrite Core Ferrite Core	
Series	SLF Series / SLF12575 Type	
Status	Production	





Size			
Length(L)	12.50mm +/-0.30mm		
Width(W)	12.50mm +/-0.30mm		
Thickness(T)	7.50mm +/-0.35mm		
Recommended Land Pattern (A)	2.60mm Nom.		
Recommended Land Pattern (B)	8.50mm Nom.		
Recommended Land Pattern (C)	3.20mm Nom.		

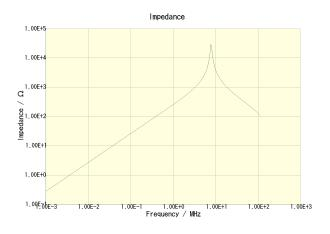
Electrical Characteristics			
Inductance	47uH +/-20% at 1kHz		
Rated Current (L Change) [Max.]	2.7A (10% Down)		
Rated Current (Temperature Rise) [Max.]			
DC Resistance [Nom.]	52.8mΩ		
DC Resistance [Max.]	63.4mΩ		

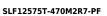
Other			
Operating Temp. Range (Including Self-Temp. Rise)	-40 to 105degC		
Soldering Method	Reflow, Iron Soldering		
AEC Q200	No		
Packing	Blister (Plastic)Taping [330mm Reel]		
Package Quantity	500Pcs Min.		
Weight	3.6g		

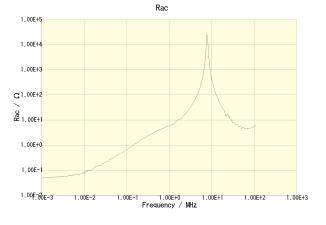
•This PDF document was created based on the data listed on the TDK Corporation website. •All specifications are subject to change without notice. **⊗TDK** Inductors(Coils)

SLF12575T-470M2R7-PF

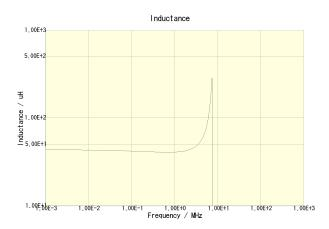
Characteristic Graphs (This is reference data, and does not guarantee the product's characteristics.)

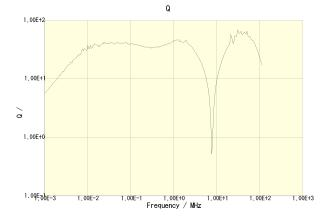






SLF12575T-470M2R7-PF





SLF12575T-470M2R7-PF


SLF12575T-470M2R7-PF

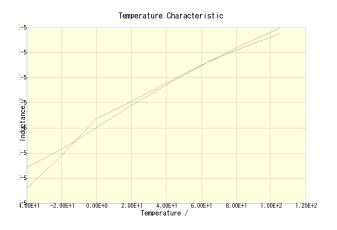
•This PDF document was created based on the data listed on the TDK Corporation website. •All specifications are subject to change without notice.




SLF12575T-470M2R7-PF

Characteristic Graphs (This is reference data, and does not guarantee the product's characteristics.)





SLF12575T-470M2R7-PF(DC = 0A) SLF12575T-470M2R7-PF(DC = 1.35A)



This PDF document was created based on the data listed on the TDK Corporation website.All specifications are subject to change without notice.