


SLF10145T-102MR29-PF

Applications	Commercial Grade
Feature	Wire Wound Wire Wound
	Shield Magnetic Shield
	Ferrite Core Ferrite Core
Series	SLF Series / SLF10145 Type
Status	Production





Size		
Length(L)	10.10mm +/-0.30mm	
Width(W)	10.10mm +/-0.30mm	
Thickness(T)	4.50mm +/-0.30mm	
Recommended Land Pattern (A)	2.50mm Nom.	
Recommended Land Pattern (B)	5.60mm Nom.	
Recommended Land Pattern (C)	3.20mm Nom.	

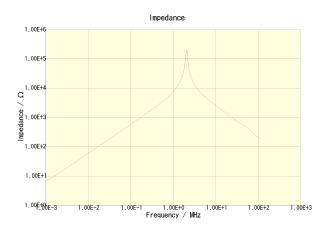
Electrical Characteristics			
Inductance	1mH +/-20% at 1kHz		
Rated Current (L Change) [Max.]	320mA (10% Down)		
Rated Current (Temperature Rise) [Max.]			
DC Resistance [Nom.]	2.8Ω		
DC Resistance [Max.]	3.36Ω		

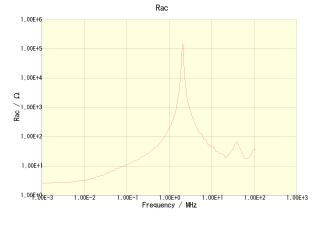
Other			
Operating Temp. Range (Including Self-Temp. Rise)	-40 to 105degC		
Soldering Method	Reflow, Iron Soldering		
AEC Q200	No		
Packing	Blister (Plastic)Taping [330mm Reel]		
Package Quantity	500Pcs Min.		
Weight	1.3g		

•This PDF document was created based on the data listed on the TDK Corporation website. •All specifications are subject to change without notice. **⊗TDK** Inductors(Coils)

SLF10145T-102MR29-PF

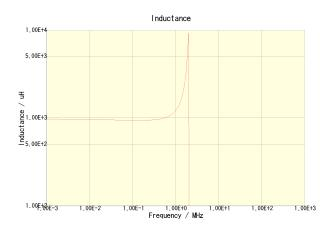
Characteristic Graphs (This is reference data, and does not guarantee the product's characteristics.)

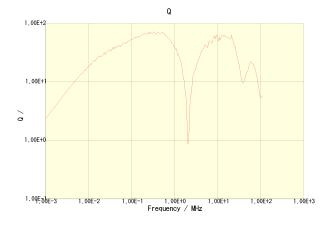




SLF10145T-102MR29-PF

SLF10145T-102MR29-PF





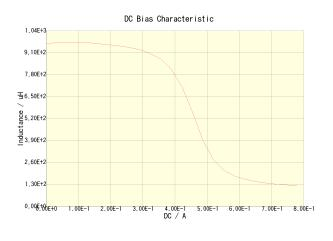
SLF10145T-102MR29-PF

SLF10145T-102MR29-PF

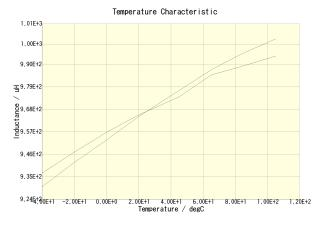
•This PDF document was created based on the data listed on the TDK Corporation website. •All specifications are subject to change without notice. **⊘TDK** Inductors(Coils)

SLF10145T-102MR29-PF

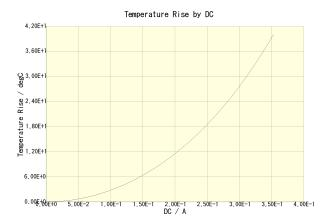
Characteristic Graphs (This is reference data, and does not guarantee the product's characteristics.)



SLF10145T-102MR29-PF(Amb. Temp. = 20degc)



SLF10145T-102MR29-PF(DC = 0A) SLF10145T-102MR29-PF(DC = 0.145A)



SLF10145T-102MR29-PF(Amb. Temp. = 20degc)

This PDF document was created based on the data listed on the TDK Corporation website.All specifications are subject to change without notice.