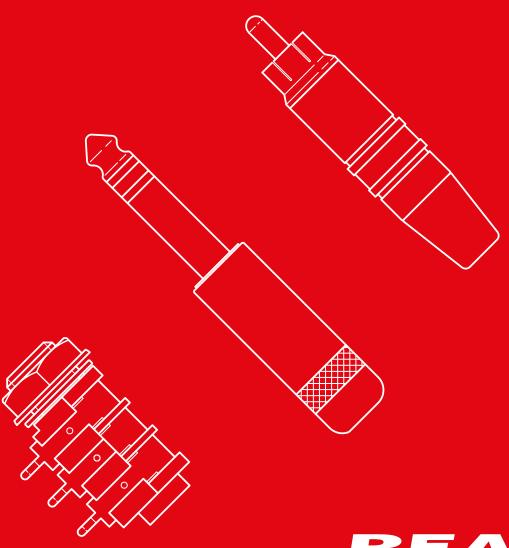


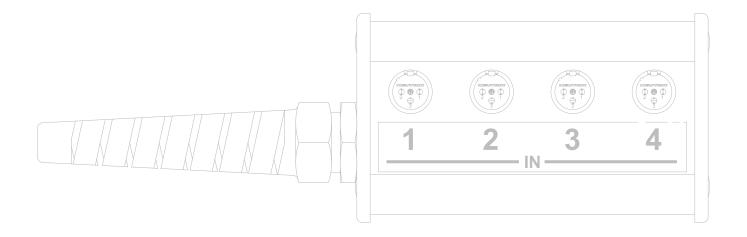
# Product Guide 2015/16



REAN a brand of Neutrik AG



Content	Pag	јe
TINY xlr Cable Connectors	,	1
TINY xlr Chassis Connectors and Adapters		
1/4'' Vertical Jacks		
1/4" Phone Jacks	10	)
1/4" Phone Plugs	12	2
3.5 mm Phone Plugs, Cable Jacks and Adapter	14	1
Phono "RCA"	16	วิ
DIN Connectors	18	3
Patch Box & Stage Boxes	20	)
Dual Banana Plugs	22	2




#### REAN®

With the brand REAN, the world's leading supplier of professional audio and video connectors – Neutrik AG – offers another interesting product range.

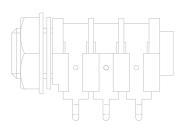
Excellent cost-performance ratio, attractive design and reliable functionality are the strengths of REAN.

Based on long-time know-how audio and video connectors for professional applications are developed and produced on up to date production facilities. An efficient logistics system and a global sales network make a high availability and short delivery times possible. The REAN product range is an alternative solution for cost sensitive applications.

REAN a brand of Neutrik AG













### TINY xlr Cable Connectors





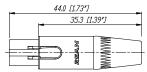




- 3, 4 and 5 pole versions available
- Easy to assemble
- Robust metal housing with best flex relief
- Shielded system high noise immunity and EMI protection
- Intuitive and rugged locking mechanism provides secure locking system
- Millionfold proven chuck type strain relief up to 4.0 mm cable diameter

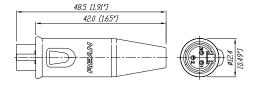
- Keyed insert and strain relief to avoid mispositioning/ rotation of insert respectively cable
- RT\*FC-B-W: optional sealing boot (patent pending) for water/sweat protection if mated with RT\*MP
- RT\*FCT-B: screw locking design for outstanding ruggedness fits with common rear mountable connectors
- BRT-L: Accessory kit for cables from 4.0 5.0 mm

#### RT3FC-B





### RT3FC-B-W



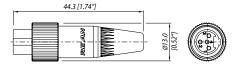
#### Female Pin-Layouts (front view)



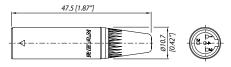




#### RT3FCT-B



#### RT3MC-B



#### Male Pin-Layouts (front view)

3 pole





## TINY xIr

Ordering Information			
Type No.	Type No. Description		
Cable conne	Cable connectors		
Female	Male		
RT3FC-B	RT3MC-B	3 pole TINY cable connector, black metal shell, gold plated contacts	
RT4FC-B	RT4MC-B	4 pole TINY cable connector, black metal shell, gold plated contacts	
RT5FC-B	RT5MC-B	5 pole TINY cable connector, black metal shell, gold plated contacts	
RT*FC-B-D	RT*MC-B-D	TINY cable connector, black metal shell, gold plated contacts; bulk packed, to be ordered in multiples of 100 pcs.	

Cable connectors fe	male water resistant
RT3FC-B-W	3 pole TINY female cable connector, black metal shell, water resistant boot, gold plated contacts
RT4FC-B-W	4 pole TINY female cable connector, black metal shell, water resistant boot, gold plated contacts
RT5FC-B-W	5 pole TINY female cable connector, black metal shell, water resistant boot, gold plated contacts
RT*FC-B-W-D	TINY female cable connector, black metal shell, water resistant boot, gold plated contacts; bulk packed,
	to be ordered in multiples of 100 pcs.

Cable connectors female screw locking		
RT3FCT-B	3 pole TINY female cable connector with screw locking, black metal shell & nut, gold plated contacts	
RT4FCT-B	4 pole TINY female cable connector with screw locking, black metal shell & nut, gold plated contacts	
RT5FCT-B	5 pole TINY female cable connector with screw locking, black metal shell & nut, gold plated contacts	
RT*FCT-B-D	TINY female cable connector with screw locking, black metal shell & nut, gold plated contacts; bulk packed,	
	to be ordered in multiples of 100 pcs.	

Accessories	
BRT-L Bushing and chuck for cable diameters 4.0 - 5.0 mm	

Specification	Cable connectors RT*FC-B*/RT*MC-B*	Screw locking RT*FCT-B*
Electrical		
Rated current per contact	< 5 A	< 5 A
Contact resistance	< 10 mΩ	< 10 mΩ
Insulation resistance	> 1 GΩ	> 1 GΩ
Dielectric strength	> 500 V rms	> 500 V rms
Mechanical		
Lifetime	> 5'000 mating cycles	> 5'000 mating cycles
Cable O.D. range	2.0 - 4.0 mm	2.0 - 4.0 mm
Wiring	solder contacts	solder contacts
Max. wire size	0.22 mm <sup>2</sup> / 24 AWG	0.22 mm² / 24 AWG
Material		
Bushing	ABS	ABS
Contacts	female CuSn6 / male CuZn39Pb3	CuSn6
Contact plating	Au plated	Au plated
Insert	PA 6 30% GR	PA 6 30% GR
Shell (housing)	ZnAl4Cu1	ZnAl4Cu1
Shell plating	black	black
Strain relief	PVC	PVC
Protection boot	EPDM	-
Locking nut	-	Al, black anodized

Ellyllollillellt		
Operating temperature	-30°C to +85°C	-30°C to +85°C
Solderability	complies with IEC68-2-20	complies with IEC68-2-20









### TINY xlr Chassis Connectors

### TINY xlr Adapters









RT3MP

RT4MPR

- RA3FT-B
- RA3MT-B

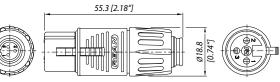
- Front and rear mountable receptacles in 3, 4 and 5 pole design
- Watertight chassis connector, even in unmated condition
- RT\*MP provides water resistant connection if mated with RT\*FC-B-W
- Easy and fast solution to interconnect mini XLRs
- Rugged metal housing
- Mini XLR 3 pin to XLR-Male or XLR-Female

#### RT3MP





#### RA3FT-B



#### **Panel Cutout**

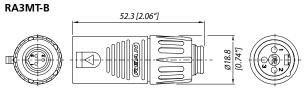


#### Male Pin-Layouts (front view)









## TINY xIr

Type No.	Description		
Chassis connec	itors		
RT3MP	3 pole TINY male chassis conne	ector, nickel metal housing, gold plated conta	acts, max. panel thickness: 6 mm
RT4MP	4 pole TINY male chassis conne	ector, nickel metal housing, gold plated conta	acts, max. panel thickness: 6 mm
RT5MP	5 pole TINY male chassis conne	ector, nickel metal housing, gold plated conta	acts, max. panel thickness: 6 mm
RT*MP-D	TINY male chassis connector, r	ickel metal housing, gold plated contacts, m	ax. panel thickness: 6 mm; bulk packed,
	to be ordered in multiples of 100 pcs.		
Chassis connec	tors rearmountable		
RT3MPR	3 pole TINY rearmountable, ma	le chassis connector, nickel metal housing, go	ld plated contacts, max. panel thickness: 3 mr
RT4MPR	4 pole TINY rearmountable, ma	le chassis connector, nickel metal housing, go	ld plated contacts, max. panel thickness: 3 mr
RT5MPR	5 pole TINY rearmountable, ma	le chassis connector, nickel metal housing, go	ld plated contacts, max. panel thickness: 3 mr
RT*MPR-D	TINY rearmountable male chas	sis connector, nickel metal housing, gold plat	ted contacts, max. panel thickness: 3 mm;
	bulk packed, to be ordered in	multiples of 100 pcs.	
Adapters			
RA3FT-B	3 pole adapter TINY male to fe	male XLR, black metall shell, gold plated con	tacts
RA3MT-B	3 pole adapter TINY male to m	ale XLR, black metall shell, gold plated conta	cts
Specificat	ion	Chassis connectors RT*MP*	Adapters RA*T-B
Electrical			
Rated current pe	r contact	< 5 A	-
Contact resistand	ce	< 10 mΩ	≤ 5 mΩ
Insulation resista	nce	> 1 GΩ	> 1 GΩ
Dielectric strengt	h	> 500 V rms	500 V rms
Mechanical			
Lifetime		> 5'000 mating cycles	> 5'000 mating cycles
Wiring		solder contacts	_
Max. wire size		0.22 mm² / 24 AWG	-
Material			
Contacts		CuZn39Pb3	female CuSn6 / male CuZn39Pb3
Contact plating		Au plated	Au plated
nsert		PA 6.6 30% GR	PA 6 30% GR
Shell (housing)		ZnAl4Cu1	ZnAl4Cu1
Shell plating		nickel	black
Environment			
Operating tempe	rature	-30°C to +85°C	-20°C to +65°C
Caldarability			

complies with IEC68-2-20

Solderability





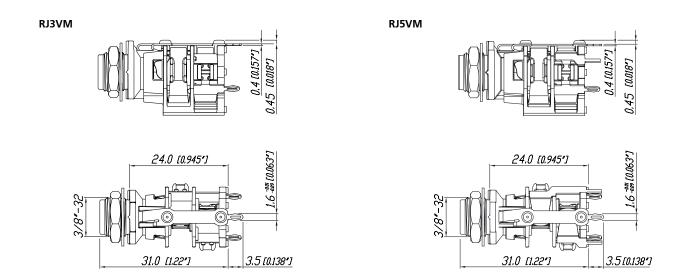




### 1 / 4 " Vertical Jacks



- Vertical PCB-mount Fit's widely used PCB layout of existing vertical jacks
- Space saving 1/4" jack enables highest packing density
- Circumferential contact arrangement provides reliable switching function
- Integrated body stop for the inserted 1/4" plug ensures best conductivity independent from mating tip shape
- Spring loaded ground contact maintains superior contact integrity



## Ordering Information

Type No.	Description	
1/4" Vertical Jack (bulk packed, to be ordered in multiples of 100 pcs.)		
RJ3VM	1/4" TRS Jack, vertical PCB, metal nose, with nut and washer, no normalling contacts	
RJ5VM	1/4" TRS Jack, vertical PCB, metal nose, with nut and washer, with tip and ring normalling contacts	
RJ3VM-D1	1/4" TRS Jack, vertical PCB D1, metal nose, with nut and washer, no normalling contacts	
RJ5VM-D1	1/4" TRS Jack, vertical PCB D1, metal nose, with nut and washer, with tip and ring normalling contacts	
RJ3VM-S	1/4" TRS Jack, with solder lugs, metal nose, with nut and washer, no normalling contacts	
RJ5VM-S	1/4" TRS Jack, with solder lugs, metal nose, with nut and washer, with tip and ring normalling contacts	
RJ3VI	1/4" TRS Jack, vertical PCB, plastic nose, with nut and washer, no normalling contacts	
RJ5VI	1/4" TRS Jack, vertical PCB, plastic nose, with nut and washer, with tip and ring normalling contacts	
RJ3VI-D1	1/4" TRS Jack, vertical PCB D1, plastic nose, with nut and washer, no normalling contacts	
RJ5VI-D1	1/4" TRS Jack, vertical PCB D1, plastic nose, with nut and washer, with tip and ring normalling contacts	
RJ3VI-S	1/4" TRS Jack, with solder lugs, plastic nose, with nut and washer, no normalling contacts	
RJ5VI-S	1/4" TRS Jack, with solder lugs, plastic nose, with nut and washer, with tip and ring normalling contacts	

### Ordering Key

W/o SUFFIX: "-D1": "-S":

### Specification

Electrical	
Rated current per contact	3 A
Contact resistance	< 10 mΩ
Insulation resistance	≥ 1 GΩ
Dielectric strength	500 V dc

Mechanical		
Lifetime	> 1'000 mating cycles	
Insertion / withdrawal force	≤ 20 N / ≥ 10 N	

Material	
Contacts	CuSn6
Contact plating	Ag
Shell (housing)	PA6 30% GR
Thread nose	ZnAl4Cu1

Environment	
Operating temperature	-20°C to +70°C
Solderability	complies with IEC68-2-20







### 1/4" Phone Jacks



NYS 216 Horizontal Jack



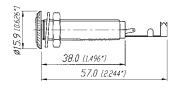
NYS 2202 Long Bushing



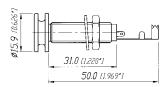
NYS 230 Open Jack

- Robust and reliable jacks in metal or plastic housing
- Horizontal and vertical PCB-mount
- Extra long-threaded bushing for thick panel and guitar bodies
- Plastic nut or chrome ferrule nut
- Kinked solder pins secure jack to PCB

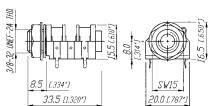
#### **NYS 220**



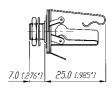
#### NYS 221



#### NYS 2162

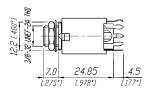


#### NYS 230





NYS 232



## 1/4" Jacks

Type No. M	ono 2 pole	Stereo 3 pole	Description	Distance to PC
1/4" long bushi	ng jacks			
NYS 2202	•		Jack for thick panels, long-threaded bushing with washer and nut, full metal	-
NYS 2203		•	Jack for thick panels, long-threaded bushing with washer and nut, full metal	-
NYS 221		•	Jack with special design head for guitar strap, for thick panels,	-
			long-threaded bushing with washer and nut, full metal	
1/4" horizontal	jacks (all c	ontacts switche	ed)	
NYS 212		•	Plastic housing with washer and nut, solder tap version	-
NYS 2122	•		Plastic housing with washer and nut, solder tap version	-
NYS 215		•	With chrome ferrule nut	8.2 mm
NYS 2152	•		With chrome ferrule nut	8.2 mm
NYS 2152G	•		With chrome ferrule nut and gold contacts	8.2 mm
NYS 2152G-DI-U	•		Solder tap version with chrome ferrule nut, gold contacts, bulk packaging	-
NYS 216		•	Plastic housing with washer and nut	8.2 mm
NYS 216H		•	Plastic housing with washer and nut, half threaded nose	8.2 mm
NYS 2162	•		Plastic housing with washer and nut	8.2 mm
NYS 2162H	•		Plastic housing with washer and nut, half threaded nose	8.2 mm
NYS 216G		•	With gold contact	8.2 mm
NYS 218		•	With extra long contacts	15.0 mm
NYS 2182	•		With extra long contacts	15.0 mm
NYS 219		•	With long contacts	12.5 mm
NYS 2192	•		With long contacts	12.5 mm
1/4" open jacks				
NYS 229	•		2 contacts, with washer and nut, panel thickness 3.5 mm	-
NYS 229L	•		2 contacts, with longer threaded nose, washer and nut,	_
			panel thickness 6.5 mm, with 0.205" faston tabs	
NYS 230		•	3 contacts, with washer and nut, panel thickness 3.5 mm	_
1/4" vertical jad	:ks			
NYS 232		•	Plastic housing, metal washer and nut, with tip and ring normalling contacts	24.85 mm
Specificati	o n		Phone jacks	
Electrical				
Rated current			depends on mating con	nector
Contact resistance	j		depends on mating con	nector
nsulation resistan	ce		≥ 1 GΩ	
Dielectric strength			500 V dc	
Mechanical				
Lifetime			> 1`000 mating cycl	es
nsertion / withdra	awal force		≤ 20 N / ≥ 10 N	
Solderability	Iderability complies with IEC68-2-2		2-20	
Operating temper	ature		-20°C to +70°C	
Material				
Housing / handle			Brass Ni / Thermopla	stic
nsulation			Thermoplastic	
			Brass, SnCe / Au pla	









### 1/4"Phone Plugs



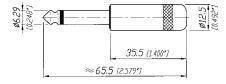




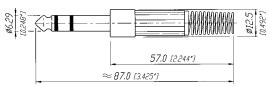
- Commercial 1/4" plugs and adapters
- All connectors according to EIA RS-453 / IEC 60603-11
- Short and long metal handles
- Plastic handle with flexible strain relief
- Heavy duty cable clamp for best strain relief

- Available with nickel, gold and black plating
- Large cable outlet and solder tabs
- Right angle version
- "Silent switch" on plug finger helps eliminate "pop" during insertion and withdrawal

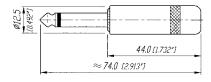
#### **NYS 201**



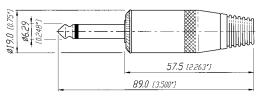
#### **NYS 204**



#### **NYS 224**



#### **NYS 225**



Part number coding:

B .... black handle

BG ... black handle, gold plated contacts S .... silent switch

G.... gold plated contacts

AG .... all gold, gold plated contacts and shell

GT .... gold plated tip contact

Type No.	Mono 2 pole	Stereo 3 pole	Description		Cable O.D
• •	short handle				
NYS 201	•		Short turned metal handle		6 mm
NYS 201	•		With large cable outlet		7.5 mm
NYS 201L		•	Short turned metal handle		6 mm
NYS 202 NYS 202L		•	With large cable outlet		7.5 mm
			with large cable outlet		7.5
	plastic handle				7
NYS 203	•	_	Plastic handle with flexible strain relief Plastic handle with flexible strain relief		6 mm
NYS 204		•	Plastic nandle with flexible strain relief		6 mm
1/4" plugs					
NYS 207	•		Metal housing, plastic bushing		6 mm
NYS 207-2	•		Metal housing, red cover & plastic bushing		6 mm
NYS 208		•	Metal housing, plastic bushing		6 mm
/4" plugs	long handle				
NYS 224	•		Long polished diecast handle		6 mm
NYS 224AG	•		With gold plated handle and contacts		6 mm
NYS 224BG	•		With black metal handle, gold plated contacts		6 mm
NYS 224G	•		With gold plated contacts		6 mm
NYS 224GT	•		With gold plated tip contact		6 mm
NYS 224L	•		With large cable outlet		8 mm
NYS 224S	•		With tip switched to ground if not inserted (silent)		6 mm
NYS 224C-*	•		Diecast handle with coloured coding ring & rubber	r flex relief	6 mm
NYS 228		•	Stereo version of NYS 224		6 mm
IYS 228BG		•	With black metal handle, gold plated contacts		6 mm
NYS 228G		•	With gold plated contacts		6 mm
NYS 228GT		•	With gold plated tip contact		6 mm
NYS 228C-*		•	Diecast handle with coloured coding ring & rubber	r flex relief	6 mm
*) 0 - black, 2 - re	d, 4 - yellow, 5 - green	, 6 - blue			
l/4" plugs	with large shell	for speaker ca	oles		
NYS 225	•		Large metal handle, rubber bushing		8 mm
NYS 225B	•		With black metal handle		8 mm
NYS 225L	•		With large cable outlet		9 mm
NYS 225S	•		With tip switched to ground if not inserted (silent)		8 mm
Specific	ation			Phone plugs	
Electrical					
Rated current	and contact resis	stance		depends on mating con	nector
Insulation res	istance			≥ 1 GΩ	
Dielectric strength				500 V dc	
Mechanical					
ifetime				1`000 mating cycle	S
Solderability			complies with IEC68-2	20	
Operating ter	mperature			-20°C to +70°C	
Material					
Housing / ha	ndle		Zinc Diecast, Ni / Au / black plated	• (NYS 203 / 204 AB	S)
nsulation				Thermoplastic	
Contacts				Brass, Ni / Au plate	d
				Crimp type SnCe plat	

### Plugs











### 3.5 mm Phone Plugs

Cable Jacks & Adapters

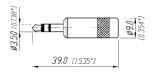




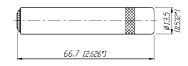
- Commercial 3.5 mm plugs
- All connectors according to EIA RS-453 / IEC 60603-11
- Heavy duty cable clamp for best strain relief
- Available with nickel and black plating
- Large cable outlet available

- Robust and reliable jacks (1/4" and 3.5 mm) in metal housing
- Heavy duty cable clamp
- Available with nickel and black plating
- 1/4" adapters to interconnect mono & stereo lines

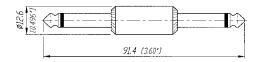
#### **NYS 231**



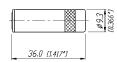
#### NYS 2202P



#### **NYS 237**



#### NYS 240



Type No. Mono	2 pole Stereo 3 pole	Description	Cable O.D.
 1/4	dapters		
NYS 237	•	Mono plug adapter to mate standard 1/4" jacks, full metal	-
IYS 239	•	Stereo plug adapter to mate standard 1/4" jacks, full metal	_
IYS 236	•	Mono jack adapter to mate standard 1/4" plugs, full metal	_
IYS 238	•	Stereo jack adapter to mate standard 1/4" plugs, full metal	-
3.5 mm plugs			
IYS 226	•	Metal handle with crimp strain relief	4 mm
IYS 226B	•	With black metal handle	4 mm
IYS 226BG	•	With black metal handle, gold plated contacts	4 mm
IYS 226G	•	With gold plated contacts	4 mm
IYS 226L	•	With large cable outlet	6 mm
IYS 227	•	3.5 mm plug to 1/4" stereo jack adapter, all metal	_
IYS 231	•	Metal handle with crimp strain relief	4 mm
NYS 231B	•	With black metal handle	4 mm
NYS 231BG	•	With black metal handle, gold plated contacts	4 mm
NYS 231G	•	With gold plated contacts	4 mm
NYS 231L	•	With large cable outlet	6 mm
NYS 231LBG	•	With large cable outlet, black metal handle, gold plated co	
NYS 231LL	•	With x-large cable outlet	8 mm
NYS 231BG-LL		With x-large cable outlet, black metal handle, gold plated of	
		With A large cable outlet, black metal harrier, gold plated o	Situation 5 min
Cable jacks NYS 2202P		1/4" mono cable jack with metal handle	6 mm
NYS 2202F	•		
	•	1/4" stereo cable jack with metal handle	6 mm
NYS 240	•	3.5 mm stereo cable jack with metal handle	4 mm
NYS 240BG	•	With black metal handle, gold plated contacts	4 mm
NYS 240L	•	With large cable outlet	6 mm
Specification	1	Cable Jacks & 3.5 mm plugs	Adapters
Electrical			
Rated current		depends on mating connector	depends on mating connector
Contact resistance		depends on mating connector	depends on mating connector
nsulation resistance		≥ 1 GΩ	≥ 1 GΩ
Dielectric strength		500 V dc	500 V dc
Mechanical			
Lifetime		1`000 mating cycles	1`000 mating cycles
Solderability		complies with IEC68-2-20	complies with IEC68-2-20
nsertion / withdrawa	l force	≤ 20 N / ≥ 10 N	complies with IEC68-2-20
Operating temperatur	e	-25°C to +70°C	-25°C to +70°C
Material			
Housing / handle - Zi	nc Diecast Ni/Au/black pla	ated 3.5 mm plugs	•
- Br	ass, Ni/black plated	cable jacks	
nsulation		Thermoplastic	Thermoplastic
Contacts		Brass, Ni / Au plated	Brass, Ni / Au plated
Strain relief		Crimp type SnCe plated	-
Part number coding:	B black handle BG black handle, gol		all gold, gold plated contacts and sh gold plated tip contact






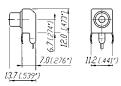
## Phono ("RCA/Cinch")

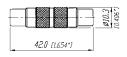


- Heavy duty phono plugs
- All metal
- Cable O.D. up to 7.2 mm
- Cable clamp or chuck type strain relief (NYS373\*)
- Phono receptacle for PCB-mounting
- Phono to phono female adapter

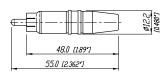
NYS 352 NYS 354 NYS 355







#### NYS 373-\*



### **Ordering Information**

Type No.	Description	Cable O.D.
Phono ("RCA/Cinch	")	
NYS 352	Phono plug	7.2 mm
NYS 352AG	Phono plug, all gold plated	7.2 mm
NYS 352B	Phono plug with black metal handle	7.2 mm
NYS 352BG	Phono plug with gold plated contacts and black metal handle	7.2 mm
NYS 352G	Phono plug with gold plated contacts	7.2 mm
NYS 354	Phono receptacle, PCB-mount, max. panel thickness 1.2 mm	-
NYS 355	Phono to phono female adapter	-
NYS 367-*	Phono chassis mount socket, gold plated contacts, color coding	-
NYS 372P	Phono jack with nickel plated contacts and handle	7.2 mm
NYS 372P-BG	Phono jack with gold plated contacts and black plated handle	7.2 mm
NYS 373-*	Phono plug with gold plated contacts, black chromium shell, chuck type strain relief	3.5 – 6.1 mm
	*) 0-black, 2-red, 4-yellow, 5-green, 6-blue, 9-white	

Specification	Phono ("RCA/Cinch")

Electrical	
Rated current	depends on mating connector
Contact resistance	depends on mating connector
Insulation resistance	≥ 1 GΩ
Dielectric strength	500 V dc

Mechanical	
Lifetime	> 1`000 mating cycles
Solderability	complies with IEC68-2-20
Operating temperature	-25°C to +70°C

Material			
Housing / handle			Zinc diecast or Brass Ni / Au / black plated
Insulation			Thermoplastic
Contacts			Brass, Ni / Au plated
Strain relief	- Crimp type SnCe plated		•
	- Chuck	tye (POM)	NYS 373
Part number coding:	B black handle BG black handle, gold plated contacts	G gold plated contact S silent switch	AG all gold, gold plated contacts and shell GT gold plated tip contact





### DIN Connectors





NYS 325

- Male cable connectors with rugged diecast shell
- Flexible bushing
- Gold or silver plated non-tarnishing contacts
- Heavy duty cable clamp
- Female receptacle, stamped housing
- Complete shielding with ground contact
- Nickel-plated shell

**NYS 321** 



NYS 324





## DIN Connectors

	formation	
Type No.	Description	Cable O.D.
DIN male cable c	onnectors	
NYS 321	3 pole, with silver plated contacts	5.0 mm
NYS 321G	3 pole with gold plated contacts	5.0 mm
NYS 322	5 pole, with silver plated contacts	5.0 mm
NYS 322G	5 pole with gold plated contacts	5.0 mm
NYS 322AG	5 pole with gold plated shell and contacts	5.0 mm
NYS 323	7 pole, with silver plated contacts	5.0 mm
NYS 323G	7 pole, with gold plated contacts	5.0 mm
DIN female chass	is connectors	
NYS 324	3 pole, with silver plated contacts	_
NYS 325	5 pole, with silver plated contacts	<del>-</del>
NYS 326	7 pole, with silver plated contacts	-
Specification	o n	DIN connectors
Electrical		
Rated current		depends on mating connector
Contact resistance		denomination of the second second second
		depends on mating connector
Insulation resistanc	e	depends on mating connector $\geq 1 \text{ G}\Omega$
Insulation resistanc Dielectric strength	e	
	e	≥ 1 GΩ
Dielectric strength	e	≥ 1 GΩ
Dielectric strength  Mechanical	e	≥ 1 GΩ 500 V dc
Dielectric strength  Mechanical  Lifetime	e	≥ 1 G $\Omega$ 500 V dc > 1'000 mating cycles
Dielectric strength  Mechanical  Lifetime  Cable O.D.		$\geq 1~\text{G}\Omega$ 500 V dc $$> 1^{\circ}000~\text{mating cycles}$$ 5 mm
Mechanical Lifetime Cable O.D. Solderability		$\geq 1 \text{ G}\Omega$ $500 \text{ V dc}$ $> 1000 \text{ mating cycles}$ $5 \text{ mm}$ $\text{complies with IEC68-2-20}$
Mechanical Lifetime Cable O.D. Solderability Operating tempera		$\geq 1 \text{ G}\Omega$ $500 \text{ V dc}$ $> 1000 \text{ mating cycles}$ $5 \text{ mm}$ $\text{complies with IEC68-2-20}$
Mechanical Lifetime Cable O.D. Solderability Operating tempera	ture	≥ 1 G $\Omega$ 500 V dc > 1'000 mating cycles 5 mm complies with IEC68-2-20 -25°C to +70°C
Mechanical Lifetime Cable O.D. Solderability Operating tempera	ture - Zinc diecast Ni/Au plated	≥ 1 $G\Omega$ 500 V dc  > 1'000 mating cycles 5 mm complies with IEC68-2-20 -25°C to +70°C
Dielectric strength  Mechanical  Lifetime Cable O.D. Solderability Operating tempera  Material  Housing / handle	ture - Zinc diecast Ni/Au plated	≥ 1 GΩ 500 V dc  > 1'000 mating cycles 5 mm complies with IEC68-2-20 -25°C to +70°C

B .... black handle G.... gold plated contacts BG ... black handle, gold plated contacts S .... silent switch

Part number coding:

 $\begin{array}{lll} \mathsf{AG} \;\; .... \;\; \mathsf{all} \;\; \mathsf{gold}, \; \mathsf{gold} \;\; \mathsf{plated} \;\; \mathsf{contacts} \;\; \mathsf{and} \;\; \mathsf{shell} \\ \mathsf{GT} \;\;\; .... \;\; \mathsf{gold} \;\; \mathsf{plated} \;\; \mathsf{tip} \;\; \mathsf{contact} \end{array}$ 









### Stage Boxes



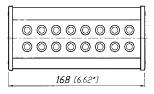
NYS-SSR-8



- "The Easy Way to Link your Audio System"
- 1/4" Patch box with 8 send/return moduls (split print)
- Metal housing reliable and robust
- Easy to assemble, simple to use

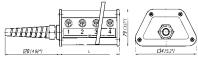
- Modular system for individual size and configuration
- Designed to be in an individual combination of connectors for "IN" and "OUT" and length
- Easy to assemble
- 3 pole XLR IDC receptacles eliminate stripping and tinning of wires
- Self-adhesive labels for channel numbering not included. Must be ordered separately.
- Extremely price competitive

#### NYS SSR-8



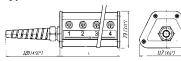


#### Type A



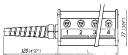
Type A	L
NSB1A	132 (5.2')
NSB2A	252 (9.93')
NSB3A	372 (14.65')
NSB4A	491 (19.33')

Type B



Type B	L
NSB1B	132 (5.2')
NSB2B	252 (9.93')
NSB3B	372 (14.65')

#### Type C





Type C	L
NSB1C	132 (5.2')
NSB2C	252 (9.93')
NSB3C	372 (14.65')

### **Ordering Information**

Patch box	
NYS-SSR-8	1/4" patch box with 8 send/return moduls (split print)

Stage boxes – type A		
NSB1A-8/4	Length 1, 8 IN (female/send) and 4 OUT (male/return)	
NSB2A-12/4	Length 2, 12 IN (female/send) and 4 OUT (male/return)	
NSB2A-20/4	Length 2, 20 IN (female/send) and 4 OUT (male/return)	
NSB3A-32/4	Length 3, 32 IN (female/send) and 4 OUT (male/return)	
NSB4A-40/4	Lenght 4, 40 IN (female/send) and 4 OUT (male/return)	
NSB4A-40/8	Lenght 4, 40 IN (female/send) and 8 OUT (male/return)	

Stage boxes – typ	pe B
NSB1B-8/0	Length 1, 8 IN (female/send)
NSB2B-12/4	Length 2, 12 IN (female/send) and 4 OUT (male/return)
NSB2B-16/0	Length 2, 16 IN (female/send)
NSB3B-20/4	Length 3, 20 IN (female/send) and 4 OUT (male/return)

Stage boxes – type (	C
NSB1C-8/0	Length 1, 8 IN (female/send)
NSB2C-12/4	Length 2, 12 IN (female/send) and 4 OUT (male/return)
NSB3C-20/4	Length 3, 20 IN (female/send) and 4 OUT (male/return)

(Supplied as disassembled set comprising of all hardware parts including plates, profiles, strain relief, endpieces and screws.)

Specification		1/4" patch box	Stage boxes
Electrical			
Rated current	depends on mating connector	•	2 A
Contact resistance	depends on mating connector	•	$<$ 5 m $\Omega$
Insulation resistance		≥ 1 GΩ	≥ 1 GΩ
Dielectric strength		500 V dc	500 V dc

Mechanical			
Lifetime	> 10'000 mating cycles	> 1'000 mating cycles	
Insertion / withdrawal force	≤ 10 N / ≥ 10 N	≤ 10 N / ≥ 10 N	
Multicore cable O.D.	-	15/20 mm	
Applicable wire size	=	0.22 mm <sup>2</sup> / 24 AWG and 0.14 mm <sup>2</sup> / 26 AWG	
Operating temperature	-25°C to + 70°C	-25°C to + 70°C	

Material			
Housing		Aluminium	Aluminium
Quad plates		_	POM
End pieces		Thermoplastic	Thermoplastic
Contacts	Brass/Bronze	Ni plated	Au plated
Part number coding:	B black handle BG black handle, gold plated conta		AG all gold, gold plated contacts and shell GT gold plated tip contact





## Dual Banana Plugs



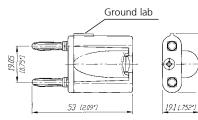
NYS 508-R



NYS 508-B

- Cable strain relief: teethed cable clamp featuring cable O.D. 6.0 10.5 mm
- Protection against electric shock: cable ends and plugs are completely covered in mated condition
- Gold plated contacts for tarnish resistance & long insertion life

#### NYS 508-\*



## Dual Banana Plugs Dual Banana Plug

Ordering Information			
Type No.	Description	Cable O.D.	
Dual banana plu	ugs		
NYS 508-R	Dual banana plug, red housing	6.0 – 10.5 mm	
NYS 508-B	Dual banana plug, black housing	6.0 – 10.5 mm	
Specificati	ion	Dual banana plug	
Electrical			
Rated current		20 A	
Insulation resistan	nce	≥ 1 GΩ	
Dielectric strength	า	500 V dc	
Mechanical			
Lifetime		> 1`000 mating cycles	
Operating temper	rature	-25°C to +50°C	
Material			

Part number coding:	B black handle	G gold plated contacts	AG all gold, gold plated contacts and shell
	BG black handle, gold plated contacts	S silent switch	GT gold plated tip contact

#### Liechtenstein (Headquarters)

NEUTRIK AG, Im alten Riet 143, 9494 Schaan T +423 237 24 24, F +423 232 53 93, neutrik@neutrik.com

#### Germany / Netherlands / Denmark / Austria

Neutrik Vertriebs GmbH, Felix-Wankel-Strasse 1, 85221 Dachau, Germany T +49 8131 28 08 90, info@neutrik.de

#### **Great Britain**

Neutrik (UK) Ltd., Westridge Business Park, Cothey Way Ryde, Isle of Wight PO33 1 QT T +44 1983 811 441, sales@neutrik.co.uk

#### France

Neutrik France SARL, Rue du Parchamp 13, 92100 Boulogne-Billancourt T +33 1 41 31 67 50, info@neutrik.fr

#### USA

Neutrik USA Inc., 4115 Taggart Creek Road, Charlotte, North Carolina, 28208 T +1 704 972 30 50, info@neutrikusa.com

#### Japan

Neutrik Limited, Yusen-Higashinihonbashi-Ekimae Bldg., 3-7-19 Higashinihonbashi, Chuo-ku, Tokyo 103 T +81 3 3663 47 33 mail@neutrik.co in

#### **Hong Kong**

Neutrik Hong Kong LTD., Suite 18, 7th Floor Shatin Galleria Fotan, Shatin

T +852 7687 6055 peutrik@peutrik.com bk

#### China

Ningbo Neutrik Trading Co., Ltd., Shiqi Street, Yinxian Road West Fengjia Villiage, Yinzhou Area, Ningbo, Zhejiang, 315153 T +86 574 88250488 800, neutrik@neutrik.com.cn

#### India

Neutrik India Pvt. Ltd., Level 3, Neo Vikram, New Link Road, Above Audi Show Room, Andheri West, Mumbai, 400058 T +91 982 05 43 424, anklesaria@neutrik.com

#### **Associated companies**

#### Contrik AG

Steinackerstrasse 35, 8902 Urdorf, Switzerland T +41 44 736 50 10, contrik@contrik.ch

#### H. Adam GmbH

Felix-Wankel-Straße 1, 85221 Dachau, Germany T +49 08131 28 08-0, info@adam-gmbh.de

