

Product Search Data Sheet

PRG21BC1R0MM1RA

NRND ROHS REACH

Appearance & Shape



e I a F I	۹ g	e e	4		
	L				
Dart Number		Dimen	sions (I	mm)	
Part Number	L	Dimen W	sions (I T	mm) e	g
	L	W	Т	, ,	g
	L 0.60±0.05	W 0.30±0.05	т 0.30±0.05	e 0.10 to 0.20	g - -
PRG03_RL	L 0.60±0.05 1.0±0.05	W 0.30±0.05 0.5±0.05	T 0.30±0.05 0.5±0.05	e 0.10 to 0.20 0.15 to 0.40	g - -
PRG03_RL PRG15_RC	L 0.60±0.05 1.0±0.05 1.6±0.15	VV 0.30±0.05 0.5±0.05 0.8±0.15	T 0.30±0.05 0.5±0.05 0.8±0.15	e 0.10 to 0.20 0.15 to 0.40 0.1 to 0.6	-

Note: This datasheet may be out of date. Please download the latest datasheet of PRG21BC1R0MM1RA from the official website of Murata Manufacturing Co., Ltd.

http://www.murata.com/en/products/productdetail?partno=PRG21BC1R0MM1RA

Features

1. Rapid operation to protect the circuit in an overcurrent condition abnormality such as a short circuit.

By removing the overcurrent condition, these products automatically return to the initial condition and can be used repeatedly.

2. Suitable for countermeasure to short circuit test in safety standard

3. Stable resistance after operation due to ceramic PTC

4. Similar size (0603 size) is possible due to the large capacity for electric power.

5. Possible to use these products as current limiting resistors with overcurrent protection functions

6. SMD type is helpful for miniaturizing circuits because of its small size and light weight

7. UL/cULcertified product.(UL1434, File No. E137188)



Applications

Limited Usage

Consumer Grade



Packaging Information

Packaging	Specifications	Standard Packing Quantity
RA	180mm Embossed Tape	4000

1 of 3

Attention

1. This datasheet is downloaded from the website of Murata Manufacturing Co., Ltd. Therefore, it's specifications are subject to change or our products in it may be discontinued

without advance notice. Please check with our sales representatives or product engineers before ordering.

2. This datasheet has only typical specifications because there is no space for detailed specifications

Therefore, please review our product specifications or consult the approval sheet for product specifications before ordering





PRG21BC1R0MM1RA

Note: This datasheet may be out of date. Please download the latest datasheet of PRG21BC1R0MM1RA from the official website of Murata Manufacturing Co., Ltd.

http://www.murata.com/en/products/productdetail?partno=PRG21BC1R0MM1RA

Specifications

Max. Voltage	12V
Hold Current(25°C)	330mA
Measure Condition of Hold Current	(at +25°C)
Hold Current (2)	138mA
Measure Condition of Hold Current (2)	(at +85℃)
Trip Current(25°C)	740mA
Measure Condition of Trip Current	(at +25℃)
Trip Current(2)	880mA
Measure Condition of Trip Current(2)	(at -20°C)
Max. Current	10000mA
Resistance (25°C)	1Ω
Resistance Value Tolerance (at 25°C)	±20%
Curie Point(typ.)	90°C
Operating Temperature Range	-20°C to 85°C
Size Code (in mm)	2.0x1.25mm
Size Code (in inch)	0.8x0.5inch
Shape	SMD
Mass	0.009g
MSL	1

2 of 3

Attention

1. This datasheet is downloaded from the website of Murata Manufacturing Co., Ltd. Therefore, it's specifications are subject to change or our products in it may be discontinued

without advance notice. Please check with our sales representatives or product engineers before ordering.

2. This datasheet has only typical specifications because there is no space for detailed specifications.

Therefore, please review our product specifications or consult the approval sheet for product specifications before ordering.

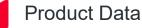


Product Search Data Sheet

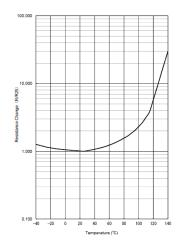


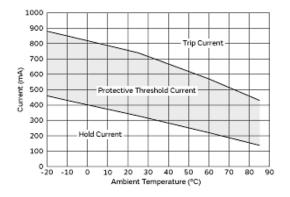
Note: This datasheet may be out of date. Please download the latest datasheet of PRG21BC1R0MM1RA from the official website of Murata Manufacturing Co., Ltd.

http://www.murata.com/en/products/productdetail?partno=PRG21BC1R0MM1RA

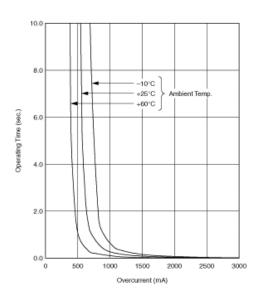


INNOVATOR IN ELECTRONIC





Resistance-Temperature Charac.



Operating Time (Typical Curve)

Protective Threshold Current Range

Attention

1. This datasheet is downloaded from the website of Murata Manufacturing Co., Ltd. Therefore, it's specifications are subject to change or our products in it may be discontinued

without advance notice. Please check with our sales representatives or product engineers before ordering.

2. This datasheet has only typical specifications because there is no space for detailed specifications.

Therefore, please review our product specifications or consult the approval sheet for product specifications before ordering.

