

Electrochemical Gas Detection Module

User's Manual V2.6

(Model: ZE03)

Valid from: 2019-04-16

Zhengzhou Winsen Electronics Technology Co., Ltd

Statement

This manual copyright belongs to Zhengzhou Winsen Electronics Technology Co., LTD. Without the written permission, any part of this manual shall not be copied, translated, stored in database or retrieval system, also can't spread through electronic, copying, record ways.

Thanks for purchasing our product. In order to let customers use it better and reduce the faults caused by misuse, please read the manual carefully and operate it correctly in accordance with the instructions. If users disobey the terms or remove, disassemble, change the components inside of the sensor, we shall not be responsible for the loss.

The specific such as color, appearance, sizes ...etc., please in kind prevail.

We are devoting ourselves to products development and technical innovation, so we reserve the right to improve the products without notice. Please confirm it is the valid version before using this manual. At the same time, users' comments on optimized using way are welcome.

Please keep the manual properly, in order to get help if you have questions during the usage in the future.

Zhengzhou Winsen Electronics Technology CO., LTD

Electrochemical Detection Module ZE03

ZE03 is a general-purpose and high-performance electrochemical module. It uses three electrodes, electrochemical gas sensor and high-performance micro-processor. By installing different gas sensor, the module could detect relevant gas. It is with built-in temperature sensor to make temperature compensation, which makes it could detect the gas concentration accurately. It has the digital output and analog voltage output at the same time which facilities the usage and calibration and shorten the development period. It is a combination of mature electrochemical detection principle and sophisticated circuit design, to meet customers' different detection needs.

Features

High sensitivity & resolution Low power consumption UART and analog voltage output Good stability and excellent anti-interference ability



Main Application

Portable and fixed gas detector, various gas detection equipment and occasion.

Technical Parameters

Model No.	ZE03					
Target Gas	CO, O2, NH3, H2S, NO2, O3, SO2, CL2, HF,H2,PH3,HCL etc					
Measurement Range	Refer stable 2.(can be customized also)					
Working Voltage	DC 5±0.1V					
Working Current	< 5 mA					
	UART Output (TTL electrical level,3V)					
Output Data	Analog Voltage (refer stable2. for					
	sensor original amplifying signal)					
Working Life	2 years					
Opporting Equipment	Temp.: −20~50°C					
Operating Environment	Humidity.: 15%-90%RH(no					
	condensation)					
Storage Environment	Temp.: −20~50℃					
	Hum.: 15%RH-90%RH					
Size	Ø23.5mm*24.5mm					

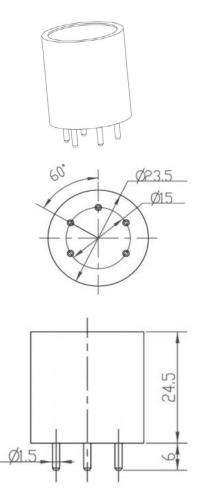


Fig1. Structure(tolerance \pm 0.25mm)

Tel: 86-371-67169097/67169670 Fax: 86-371-60932988

Email: sales@winsensor.com

Leading gas sensing solutions supplier in China!

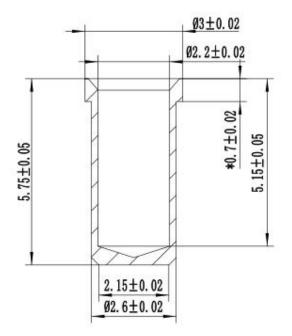


Fig1. Socket size for module delivery (mm)

Detection range and signal output stable2.

Detection gas	СО	02	NH3	H2S	NO2	HCL
Detection range	(0-1000)ppm	(0-25) %VOL	(0-100)ppm	(0-100)ppm	(0-20) ppm	(0-10)ppm
Resolution	1ppm	0.1 %VOL	1ppm	1ppm	0.1ppm	0.1ppm
VO Voltage output Range	(0.6-3) V	(1.5-0) V	(0.6-3) V	(0.6-3) V	(2-0) V	(2-0) V
Response Time(T90)	≪30S	≤15S	≤150S	≤30S	≤30S	≪60S

Detection gas	H2	PH3	SO2	03	CL2	HF
Detection range	(0-1000)ppm	(0-1000)ppm	(0-20) ppm	(0-20) ppm	(0-10) ppm	(0-10)ppm
Resolution	1ppm	0.1ppm	0.1ppm	0.1ppm	0.1ppm	0.1ppm
VO Voltage output Range	(0.6-3) V	(0.6-3) V	(0.6-3) V	(2-0) V	(2-0) V	(2-0) V
Response Time(T90)	≪120S	≪30S	≪30S	≤120S	≪60S	≪60S

Left side value of detection range (zero point) is corresponding to left side value of voltage output range ,but right side value of detection(max detection value) is NOT corresponding to the right side value of voltage output range.

Take ZE03-O2 (0-25%vol) as an example: 0%vol is corresponding to 1.5V, but the corresponding value of 25%vol should subject to inspection report, not 0V.

Pin definition stable3.

GND	Ground
VCC	Power supply
VO	Original Voltage output
RXD	Series port input
TXD	Series port output

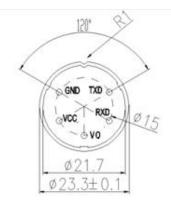


Fig3.Bottom view

The meaning of VO (Vout) : It means original voltage (linear) after amplifying circuit, rather than concentration value of current target gas in environment. If choose this pin test, users need to know when purchase, the zero voltage Vout0 and test voltage Vout1 can be shown in the inspection report delivered to customer with the modules together. Users can calculate gas concentration of current target gas in environment based on Vout0 and Vout1.

Take ZE03-CO for example: zero voltage Vout0 = 0.6 V; in 200ppm CO gas, Vout1=0.9V,

If the current voltage Voutx=1.2V, then the CO concentration:

$$N = \frac{200}{Vout \, 1 - Vout \, 0} * (Vout x - Vout \, 0) = 400 \text{ppm}.$$

Name rules

Model name: ZE03-X-X-X

"Z" means module, "E" means electrochemical type sensor, "03" means version, the first X means detected gas, the second X means detection range, the third X means output way.

Eg. "ZE03-CO-(0-1000)ppm-UART/VDC","ZE03-O2-(0-25)%VOL-UART/VDC".

"UART/VDC" means the output way is series port and analog voltage (non standard voltage, refer to stable2.)

Communication Protocol

1.General Settings

Baud Rate	9600
Data Bits	8 bytes
Stop Bits	1 byte
check bits	Null

2.Communication Specification

The default communication type is active upload and it sends gas concentration once every second (the concentration is 16 hexadecimal). If you want to switch to Q&A mode, please send 0x78 command, to change communication mode to 0x04(Q&A mode), then current concentration will be sent by module after it receiving 0x86 command (reading concentration), suggested communication cycle is 1s.

3.Communication Commands

Tel: 86-371-67169097/67169670 Fax: 86-371-60932988

The default mode is active upload mode, the sensor will send gas concentration actively as follow without sending any command by users.

Receive	0	1	2	3	4	5	6	7	8
	Start byte	Command	Gas conce	entration					Checksum
	0xFF	0x86	High byte	Low byte	0	0	0	0	7A
EXP.	FF 86 00	00 00 00 00 0	0 7A (conc	entration is	s 0)				

gas concentration=(High byte*256+Low byte)*resolution.

Please note in the calculation formula, the High byte and Low byte means the decimalism value changed from hexadecimal.

1	0x78		To change communication mode							
Send	0	1	2	2		4	5	6	7	8
	Start Byte	Address	Demand	Demand Commur						Checksum
	OXFF	0X01	0x78		0x04	0	0	0	0	0x83
EXP.	FF 01 78 04 00 00 00 84 (switch to Q&A mode type)									
	0	1	2	2		4	5	6	7	8
	Start Byte	Command	Return cal	Return calibration						Checksum
Receive	OXFF	0X78		Success: 1 Failure: 0		0	0	0	0	0x87 0x88
EXP	FF 78 01	00 00 00	00 00 8	37						

If switch to active upload mode, send FF 01 78 03 00 00 00 84(hexadecimal).

0x86 — To read the concentration value (This command is needed just under Q&A mode.)

						j					
1	0x86		To read concentration								
	0	1	2	3	4	5	6	7	8		
Send	Start Byte	Address	Comman	d					Checksum		
	0XFF	0X01	0x86	0	0	0	0	0	0x79		
EXP.	FF 01 8	36 00 00	5 00 00 00 00 79								
	0	1	2	3	4	5	6	7	8		
Receive	Start Byte	Command	Gas Conce	entration					Checksum		
	0XFF	0X86	High byte	Low byte	0	0	0	0	7A		
EXP.	FF 86 00 00 00 00 00 7A (concentration value is 0)										

 EXP.
 FF
 86
 00
 00
 00
 00
 7A (concentration value is 0)

gas concentration=(High byte*256+Low byte)*resolution

Please note that in the calculation formula, the High byte and Low byte means the decimalism value changed from hexadecimal.

4.Checksum and calculation

Tel: 86-371-67169097/67169670 Fax: 86-371-60932988

{

* Function Name: ucharFucCheckSum (uchar *i,ucharIn)

* Functional description: checksum [Non(sending/receiving commend Byte1+Byte2+...Byte7) +1]

unsigned char FucCheckSum(unsigned char *i,unsigned char In)

```
unsigned char j,tempq=0;
i+=1;
for(j=0;j<(ln-2);j++)
{
    tempq+=*i;
    i++;
}
tempq=(~tempq)+1;
return(tempq);
}
```

Cautions

- 1. Please do not take away or plug the sensor in the module.
- 2. It is prohibited to weld the pins of the module. The socket could be welded.
- 3. Sensor shall avoid organic solvent, coatings, medicine, oil and high concentration gases.
- 4. Excessive impact or vibration should be avoided.
- 5. Please keep the modules warming up for at least 5 minutes when first using.
- 6. Please do not use the modules in systems which related to human being's safety.
- 7. Please do not use the modules in strong air convection environment.
- 8. Please do not expose the modules in high concentration organic gas for a long time.

9. Returned data of module serial port is real-time concentration of current target gas in environment, If you don't have standard gas, please do not use standard command, for it will cause calibrated data is clear away and returned data of serial port is not accurate.

10. To judge whether module communication is normal, it is advisable to use tools that can change USB to TTL(communication level 3V), debug assistant software via serial port, and determine it by communication protocol.

11. When choosing module, users should choose products of different applications and ranges. If there is no special requirement, products will use conventional range.