

FILTER FAN PLUS - DC LINE

FPI/FPO 018 | up to 125 m³/h (124 x 124 mm)



- > New air-flap outlet technology for high airflow
- > Easy mounting
- > Protection type test/Environmental rating by independent testing institutes (VDE and UL)
- > Two systems for optimal airflow (FPI/FPO)
- > Standard enclosure cut-out sizes
- > One filter mat

Filter fans are used to provide an optimum climate in enclosures and cabinets with electrical/electronic components. The interior temperature of an enclosure can be reduced by channelling cooler filtered outside air into the enclosure thus expelling heated internal air. The resulting airflow prevents formation of localised hot pockets in installations and protects electronic components from overheating.

The Filter Fan Plus series uses a new air-flap outlet technology for the air outlet and thus reaches a high degree of airflow. A ratchet mechanism is used for mounting and provides high stability and tightness. Depending on the application there are two systems that are available – the FPI or FPO system. The FPI system is a standard installation with a filter fan in the lower part of the enclosure which ensures that fresh air is fed into the enclosure (airflow direction "In"). This system consists of a filter fan and exit filter. Whereas in the FPO system, the filter fan is located in the upper area of the enclosure to avoid heat buildups (airflow direction "Out"). The FPO system is composed of an intake filter and exit filter fan. The Filter Fan Plus series has been designed for indoor use.



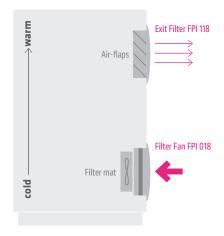












TECHNICAL DATA

TECHNICAE BANA				
Axial fan, ball bearing	service life L10 at +40 °C (+104 °F): min. 65,000 h plastic			
Connection	2 stranded wires, 300 mm			
Casing, hood, flaps	plastic according to UL94 V-0, light grey; UV light resistant according to UL746C (f1)			
Enclosure cut-out	124 x 124 ⁺¹ mm			
Mounting frame	4 built-in ratchet braces for mounting (6 notches for wall thickness 1 – 4 mm). Additional use of screws possible if needed ¹ .			
Filter mat	G3 acc. to DIN EN 779, average arrestance $\rm A_{\rm a}$ 84 $\%$			
Filter material	synthetic fibre with progressive construction, temperature resistant to +100 °C, self-extinguishing class F1, moisture resistant to 100 % RH, reusable			
Operating temperature	-20 to +70 °C (-4 to +158 °F)			
Storage temperature	-40 to +70 °C (-40 to +158 °F)			
Operating/Storage humidity	max. 90 % RH (non-condensing)			
Protection type/Protection class	IP54 / II (double insulated)			
Environmental rating UL/NEMA	UL TYPE 12 / NEMA 12			
Approvals	VDE, UL File No. E234324, EAC			
Note	other voltages on request			

¹ Drilling marks for screw mounting are indicated on mounting frame.

AIRFLOW DIRECTION "IN": FILTER FAN FPI 018

Art. No.	Operating voltage	Air volume, free flow	Air volume with exit filter	Current consumption	Power consumption	Average noise level (DIN EN ISO 4871)	Depth in enclosure	Weight (approx.)	Filter mat
01871.2-30	DC 24 V	66 m³/h	56 m³/h	171 mA	4.1 W	58 dB (A)	66 mm	0.5 kg	G3
01871.1-30	DC 48 V	67 m ³ /h	56 m³/h	88 mA	4.2 W	52 dB (A)	66 mm	0.5 kg	G3

AIRFLOW DIRECTION "IN": EXIT FILTER FPI 118

Art. No.	Art. No. Depth in enclosure		Air outlet	
11871.0-00	35 mm	0.3 kg	air-flap outlet technology	



SYSTEM FPO



AIRFLOW DIRECTION "OUT": FILTER FAN FPO 018

Art. No.	Operating voltage	Air volume, free flow	Air volume with intake filter	Current consumption	Power consumption	Average noise level (DIN EN ISO 4871)	Depth in enclosure	Weight (approx.)	Air outlet
01881.2-00	DC 24 V	118 m³/h	63 m³/h	171 mA	4.1 W	56 dB (A)	79 mm	0.5 kg	air-flaps
01881.1-00	DC 48 V	125 m ³ /h	63 m ³ /h	88 mA	4.2 W	50 dB (A)	79 mm	0.5 kg	air-flaps

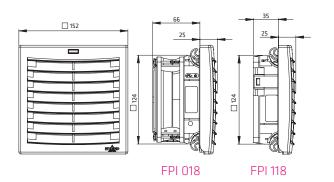
AIRFLOW DIRECTION "OUT": INTAKE FILTER FPO 118

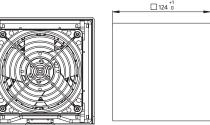
Art. No.	Art. No. Depth in enclosure		Filter mat	
11881.0-30	22 mm	0.2 kg	G3 acc. to DIN EN 779, average arrestance A ₃ 84 %	

FILTER MAT FM 086

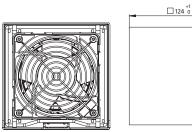
	Filter class	118 x 118 mm	Average arrestance A _a	1 packing unit	
G3 acc. to DIN EN 779		Art. No. 08634.0-00	84 %	5 pieces	

TECHNICAL DRAWINGS









124

ENCLOSURE CUT-OUT

FPO 018

FPO 118

ENCLOSURE CUT-OUT