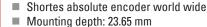
TECHNICAL DATASHEET

Absolute Motorfeedback Series AD 35



- Hub shaft 8 mm
- Resolution up to 22 Bit Singleturn
- +120°C operating temperature
- 10,000 rpm continous operation
- BiSS or SSI interface
- BiSS or SSI interface
- Bandwidth 500kHz
- Bandwidth 500 kHz













GENERAL INFORMATION

Hengstler presents the shortest hollowshaft encoder world wide: The AD35. It is available with a 8 mm hub shaft and and a resolution up to 22 Bit Singleturn. The mechanical design consists of two ball bearings and a flexible torque support. The AD35 complements the ACURO-DRIVE series and is appropriate for use within BLDC servo motors with small frame sizes.

Further fields of Application:

- Medical
- · Measuring instrument
- Military
- Robotics

Fully digital control loop

The new and completely digital OptoAsic technology enables the transition to a truly digital drive system. The conventional absolute encoders still have analog sine wave signals for the feedback of speed and position data. The AD35, however, provides fully digital position data up to 22 Bit over the BiSS interface with a variable clock rate up to 10 MHz. BiSS is the only open high speed bidirectional sensor interface available on the market. Backward compatibility to most of the existing drives is realized through the variant with SSI interface together with 2048 sine —cosine periods per revolution.

Integrated diagnostic system

The AD35 has an integrated diagnostic system that controls and regulates the internal signals. Maximum motor uptime is achieved through the pre warning in case of any system error or aging effects well before they affect the function of the encoder. A code plausibility check guarantees that the output data represents always the true position. Also the operating temperature can be measured and read out with 8 Bit resolution. If programmable limits are exceeded or under run this is indicated over warn and alarm bits.

TECHNICAL DATA mechanical

Housing diameter Shaft diameter	37.5 mm 8 mm (Hubshaft)
Flange (Mounting of housing)	Tether
Protection class shaft input (EN 60529)	IP40
Protection class housing (EN 60529)	IP40
Axial endplay of mounting shaft (hubshaft)	± 0.5 mm

Data sheet created	© Hengstler GmbH, Uhlandstr. 49, D-78554 Aldingen/ Germany 449 74 24 - 89 0 Fax +49 74 24 - 89 500	Page
2009-03-23 15:04:19	E-mail: info@hengstler.com Internet: www.hengstler.com	1



TECHNICAL DATASHEET

Absolute Motorfeedback Series AD 35

TECHNICAL DATA mechanical (continued)

Radial runout of mating shaft (hubshaft)	± 0.05 mm
Max. speed	max. 10 000 rpm (continuous), max. 12 000 rpm (short term)
Starting torque	≤1 Ncm
Moment of inertia	ca. 2.5 x 10 ⁻⁶ kgm ²
Vibration resistance (DIN EN 60068-2-6)	100 m/s ² (10 2000 Hz)
Shock resistance (DIN EN 60068-2-27)	1000 m/s ² (6 ms)
Operating temperature	-15 °C +120 °C
Storage temperature ¹	-15 °C +85 °C
Material housing	Plastic
Weight	approx. 80 g (ST)
Connection	Cable, radial PCB connector, 12 pole

¹ due to packing

TECHNICAL DATA electrical

Supply voltage	DC 5 V -5 %/+10 % or DC 7 - 30 V
Max. current w/o load	50 mA
Resolution singleturn	12 - 22 Bit
Resolution multiturn	12 Bit
Output code	Gray
Drives	Clock and Data / RS422
Incremental signals optional	Sinus-Cosinus 1 Vpp
Number of pulses	2048
3dB limiting frequency	500 kHz
Absolute accuracy	±35"
Repeatability	±10"
Alarm output	Alarm bit (SSI Option), warning and alarm bit (BiSS)

ELECTRICAL CONNECTIONS PCB connector, 12 pole

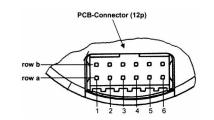
Color	PIN	Signals
grey	1a	Data
white/ green	2a	A+
red/ blue	3a	0 V sensor
green	4a	B+
green	5a	Clock
white	1b	DC 5 V
yellow	2b	Clock
grey/ pink	3b	B-
brown	4b	0 V (U _N)
brown/ green	5b	A-
pink	6b	Data

Data sheet created	© Hengstler GmbH, Uhlandstr. 49, D-78554 Aldingen/ Germany 449 74 24 - 89 0 Fax +49 74 24 - 89 500	Page
2009-03-23 15:04:19	E-mail: info@hengstler.com Internet: www.hengstler.com	2

TECHNICAL DATASHEET

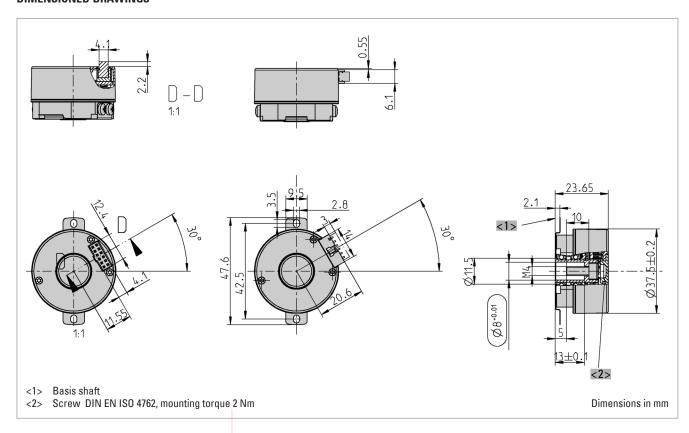
Absolute Motorfeedback Series AD 35

CONNECTION ENCODER SIDE



12 pin PCB connector manufacture Berg, type Minitek

DIMENSIONED DRAWINGS



ORDERING INFORMATION

Туре	Resolution	Supply voltage	Flange, Protection, Shaft	Interface	Connection
AD35	0012 12 Bit ST 0013 13 Bit ST 0014 14 Bit ST 0017 17 Bit ST 0019 19 Bit ST (BiSS) 0022 22 Bit ST (BiSS)	A DC 5 V E DC 7 - 30 V	F.OR Spring tether, IP40, 8 mm hub shaft	BI BISS SG SSI Gray SC SSI Gray (+SinCos 1Vpp)	 O PCB connector, axial, 12 pole 2 PCB connector, radial, 12 pole A PCB connector, axial, 12 pole with mating connector and 0.5 m cable B PCB connector, radial, 12 pole, with mating connector and 0.5 m cable

¹ No inverse-polarity protection for 5 V power supply

Data sheet created	© Hengstler GmbH, Uhlandstr. 49, D-78554 Aldingen/ Germany	Page
2009-03-23 15:04:19	E-mail: info@hengstler.com Internet: www.hengstler.com	3