### 467 Series Fuse









#### **Agency Approvals**

AGENCY	AGENCY FILE NUMBER	AMPERE RANGE		
<b>7</b> 1	E10480	250MA - 5A		
<b>(</b>	LR29862	250MA - 5A		

#### **Electrical Characteristics for Series**

% of Ampere Rating	Opening Time at 25°C
100%	4 hours, Minimum
200%	5 sec., Maximum
300%	0.2 sec., Maximum

#### **Description**

The 467 Series Fast-Acting SMF is an ultra small (0603 size) thin-film device designed for secondary protection of circuits used in space constrained applications such as hand-held portable electronic devices. This series is 100% lead-free and meets the requirements of the RoHS directive. New Halogen-Free 467 Series fuses are available-to order use the "HF" suffix. See Part Numbering section for additional information..

#### **Features**

- Compatible with leadfree solders and higher temperature profiles.
- High performance materials provide improved . Mounting pad and performance in elevated ambient temperature applications.
- Marked on top surface with code to allow amp rating identification without testing.
- Low profile for height sensitive applications.
- Flat top surface for pickand-place operations.

- Element covering material is resistant to industry standard cleaning operations.
- electrical performance is identical to Littelfuse 431 and 434 Series products.
- Alloy based element construction provides superior inrush withstand characteristics (I2t) over ceramic or glass based 0603 fuse products.

#### **Applications**

Secondary protection for space constrained applications:

- Cell phones
- · Battery packs
- Digital cameras
- DVD players
- · Hard disk drives.

## **Electrical Specifications by Item**

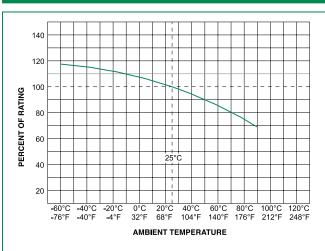
Ampere		Max	Interrupting Rating	Nominal Cold Nominal Resistance Melting (Ohms) I <sup>2</sup> t (A <sup>2</sup> sec)	ninal Cold Nominal	Nom	Nom	Agency A	Approvals
Rating (A)	Amp Code	Voltage Rating (V)			Melting	Voltage Drop (mV)	Power Dissipation (W)	<i>71</i> 2	<b>(</b>
0.250	.250	32		0.5450	0.0030	158.56	0.0396	X	X
0.375	.375	32		0.2900	0.0053	128.03	0.0480	×	X
0.500	.500	32	50A @32V AC/DC	0.1870	0.0087	115.71	0.0579	×	X
0.750	.750	32		0.1170	0.0171	107.33	0.0805	×	X
1.00	001.	32		0.0710	0.0212	89.10	0.0891	×	X
1.25	1.25	32	35A @32V AC/DC	0.0530	0.0518	84.32	0.1054	×	X
1.50	01.5	32	13A @65V DC	0.0410	0.0766	81.14	0.1217	×	X
1.75	1.75	32		0.0320	0.0903	78.75	0.1378	×	X
2.00	002.	32		0.0300	0.1103	78.22	0.1564	×	X
2.50	02.5	32		0.0220	0.1440	76.10	0.1903	х	×
3.00	003.	32	35A @32V AC/DC	0.0180	0.2403	75.04	0.2251	×	×
3.50	03.5	32		0.0150	0.4306	74.25	0.2599	×	×
4.00	004.	32		0.0130	0.5760	73.72	0.2949	×	×
5.00	005.	32		0.0090	0.9000	72.71	0.3635	х	Х

<sup>1.</sup> Measured at 10% of rated current, 25°C. 2. Measured at rated voltage.

467 Series



#### **Temperature Rerating Curve**



#### Note:

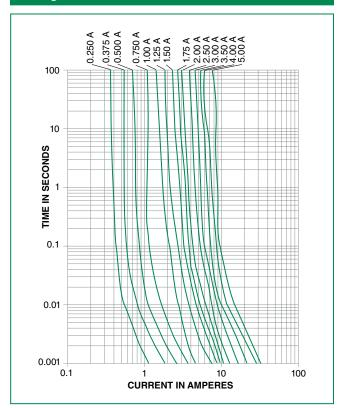
 Derating depicted in this curve is in addition to the standard derating of 25% for continuous operation.

#### Example:

For continuous operation at 70 degrees celsius, the fuse should be derated as follows: I =  $(0.75)(0.80)I_{\rm gaT} = (0.60)I_{\rm gaT}$ 

The temperature derating curve represents the nominal conditions. For questions about temperature derating curve, please consult Littelfuse technical support for assistance.

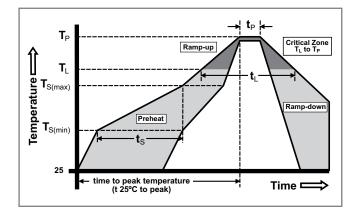
#### **Average Time Current Curves**



#### **Soldering Parameters**

Reflow Co	ndition	Pb – Free assembly	
	-Temperature Min (T <sub>s(min)</sub> )	150°C	
Pre Heat	-Temperature Max (T <sub>s(max)</sub> )	200°C	
	-Time (Min to Max) (t <sub>s</sub> )	60 – 180 secs	
Average ra	amp up rate (Liquidus Temp k	5°C/second max	
T <sub>S(max)</sub> to T <sub>L</sub>	- Ramp-up Rate	5°C/second max	
Reflow	-Temperature (T <sub>L</sub> ) (Liquidus)	217°C	
nellow	-Temperature (t <sub>L</sub> )	60 – 150 seconds	
PeakTemp	erature (T <sub>P</sub> )	250 <sup>+0/-5</sup> °C	
Time with Temperatu	in 5°C of actual peak ıre (t <sub>p</sub> )	20 – 40 seconds	
Ramp-dov	vn Rate	5°C/second max	
Time 25°C	to peakTemperature (T <sub>P</sub> )	8 minutes Max.	
Do not exc	ceed	260°C	





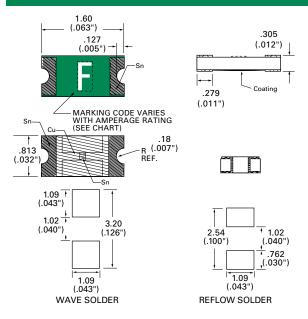


#### **Product Characteristics**

Materials	Body: Advanced High Temperature Substrate Terminations: 100% Tin over Nickel over Copper Element Cover Coat: Conformal Coating
Operating Temperature	– 55°C to 90°C. Consult temperature rerating curve chart. For operation above 90°C contact Littelfuse.
Humidity	MIL-STD-202F, Method 103B, Condition D

Thermal Shock	Withstands 5 cycles of – 55°C to 125°C		
Vibration	Per MIL-STD-202F		
Insulation Resistance (After Opening)	Greater than 10,000 ohms.		
Resistance to Soldering Heat	MIL-STD-202G, Method 210F, Condition D		

#### **Dimensions**



#### **Part Marking System**

Amp Code	Marking Code
.250	D
.375	E
.500	F
.750	G
001.	Н
1.25	J
01.5	К
1.75	L
002.	N
02.5	0
003.	Р
03.5	R
004.	S
005.	Т

# **Part Numbering System**

# 0467002.NRHF

## **SERIES**

#### AMP Code

The dot is poisitioned before the Packaging Suffix with whole ratings and within the numbering sequence for fractional ratings. Refer to Amp Code column in the Electrical Specifications table.

## PACKAGING Code

NR = Tape and Reel, 5000 pcs

#### 'HF' SUFFIX HALOGEN FREE ITEM

#### Example:

1.5 amp product is 0467**01.5**NRHF (2 amp product shown above).

## **Packaging**

Packaging Option	Packaging Specification	Quantity	Quantity & Packaging Code
8mm Tape and Reel	EIA-481 Rev. D (IEC 60286, part 3)	5000	NR