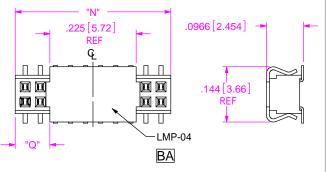


F:\DWG\MISC\MKTG\CLM-1XX-XX-XX-D-XX-MKT.SLDDRW

BY: G. PURVIS 08/10/94 SHEET1 OF 2


REVISION BA

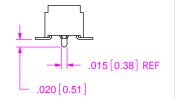
<u>FIG 3</u> -P: PICK <u>& PLACE PAD</u> AVAILABLE ON POSITIONS 7 THRU 50 ONLY



NOTE: "N" = USED MEASURED DIMENSION (REF) "Q" = $\{("N" - .225[5.72]) / 2\} \pm .020[.51]$

FIG 5 -A: MOLDED ALIGNMENT PIN





<u>FIG 4</u> -PA: PICK & PLACE PAD WITH ALIGNMENT PINS

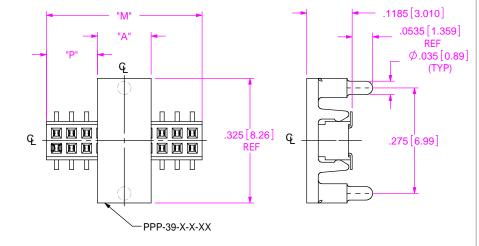
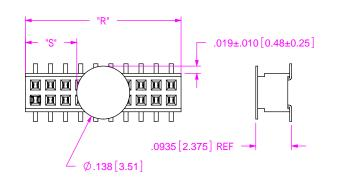


	TABLE 1				
POS / ROW	"A"	"M"	"P"		
4-15	.140[3.58] REF	LISED MEASURED DIMENSION/BEE	(/"N4" "A") / 2) + 010[25]		
16-50	.280[7.11] REF	USED MEASURED DIMENSION(REF)	{("M" - "A") / 2} ±.010[.25]		

TABLE 3				
POSIT	PAD			
FVFN	4-14	PPP-39-E-4-15		
EVEIN	16-50	PPP-39-E-16-50		
ODD	5-15	PPP-39-O-4-15		
	17-49	PPP-39-0-16-50		

F:\DWG\MISC\MKTG\CLM-1XX-XX-XX-D-XX-MKT.SLDDRW

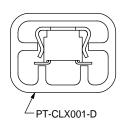
<u>FIG 6</u> -K: POLYAMIDE FILM PAD AVAILABLE ON POSITIONS 7 THRU 50 ONLY

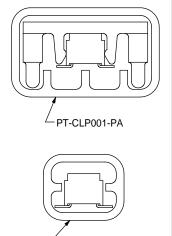


NOTE: "R" = USED MEASURED DIMENSION (REF) "S" = $\{("R" - .138[3.50]) / 2\} \pm .020[.51]$

-PACKAGING (SEE NOTE 4)

TABLE 2 (INCLUDES -D & -D-BE)				
OPTION	TUBE	PLUG		
-P, -A-P	PT-CLX001-D	TP-33		
-PA	PT-CLP001-PA	TP-09		
-NONE -A, -A-K, -K	PT-1-24-01-50	TP-33		





PT-1-24-01-50

PROPRIETARY NOTE

THIS DOCUMENT CONTAINS INFORMATION CONFIDENTIAL AND PROPRIETARY TO SAMTEC, INC. AND SHALL NOT BE REPRODUCED OR TRANSFERRED TO OTHER DOCUMENTS OR DISCLOSED TO OTHERS OR USECO FOR ANY PURPOSE OTHER THAN THAT WHICH IT WAS OBTAINED WITHOUT THE EXPRESSED WRITTEN CONSENT OF SAMTEC, INC.

DO NOT SCALE DRAWING

SHEET SCALE: 4:1



520 PARK EAST BLVD, NEW ALBANY, IN 47150 PHONE: 812-944-6733 FAX: 812-948-5047 e-Mail info@SAMTEC.com code 55322

DESCRIPTION:

LOW PROFILE 1MM x 1MM DOUBLE ROW BODY

DWG. NO.

CLM-1XX-XX-XX-D-XX

BY: G. PURVIS 08/10/94

SHEET2 OF 2