

MLF1608DR47KTA00













| | Size |
|------------------------------|----------------|
| Length(L) | 1.60mm ±0.15mm |
| Width(W) | 0.80mm ±0.15mm |
| Thickness Height | 0.80mm ±0.15mm |
| Recommended Land Pattern (A) | 0.60mm Nom. |
| Recommended Land Pattern (B) | 0.80mm Nom. |
| Recommended Land Pattern (C) | 0.80mm Nom. |

| Electrical Characteristics | | |
|---|---------------------|--|
| Inductance | 470nH ±10% at 25MHz | |
| Rated Current (L Change) [Typ.] | | |
| Rated Current (L Change) [Max.] | | |
| Rated Current (Temperature Rise) [Typ.] | | |
| Rated Current (Temperature Rise) [Max.] | 100mA | |
| DC Resistance [Typ.] | 500mΩ | |
| DC Resistance [Max.] | 950mΩ | |
| Self Resonant Frequency [Min.] | 190MHz | |
| Self Resonant Frequency [Typ.] | 260MHz | |
| Q [Min.] | 15 | |
| Q [Typ.] | 30 | |

| Other | | |
|---|------------------------------------|--|
| Operating Temp. Range (Including Self-Temp. Rise) | -55 to 125°C | |
| Soldering Method | Reflow | |
| | Iron Soldering | |
| AEC-Q200 | No | |
| Packing | Punched (Paper)Taping [180mm Reel] | |
| Package Quantity | 4000pcs | |
| Weight | 0.004g | |

! Images are for reference only and show exemplary products.

[!] This PDF document was created based on the data listed on the TDK Corporation website.

[!] All specifications are subject to change without notice.



MLF1608DR47KTA00

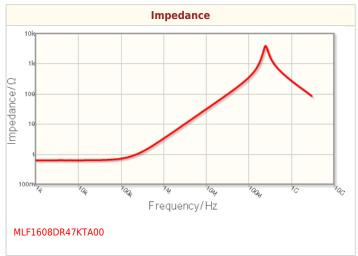


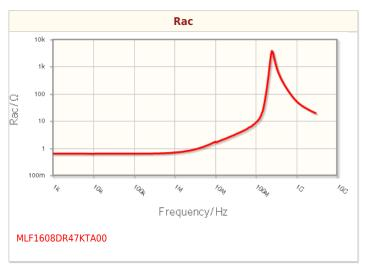


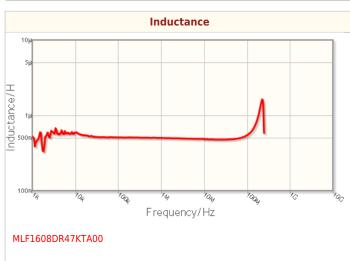


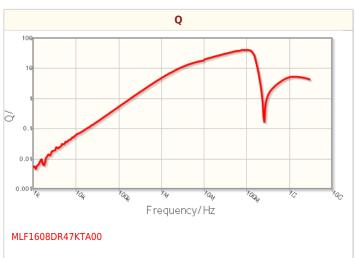


Characteristic Graphs(This is reference data, and does not guarantee the products characteristics.)









[!] Images are for reference only and show exemplary products.

[!] This PDF document was created based on the data listed on the TDK Corporation website.

[!] All specifications are subject to change without notice.



MLF1608DR47KTA00

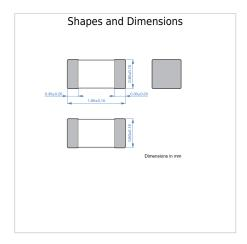









Associated Images





[!] This PDF document was created based on the data listed on the TDK Corporation website.

[!] All specifications are subject to change without notice.