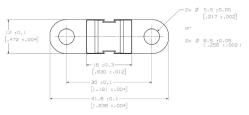
# High Current Fuses

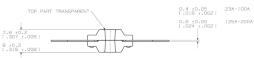




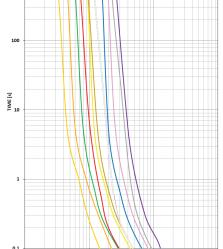
# **Dimensions**

Dimensions in mm





#### **Pre-Arcing Time-Limits** TIME-CURRENT CHARACTERISTIC CURVES (RECORDED@23°C)



30 A - 150 A: FI = 1.25 (max. operating current:0.8 x I<sub>rat</sub> at 23°C) 200 A: FI = 2.00 (max.operating current: 0.5 x I<sub>rat</sub> at 23°C)

# BF1 Fuses Rated 58V

This BF1 fuse is rated at 58V and offers a bolt-on fuse for high current wiring protection. Current rating 30A - 200A; with transparent housing material for easy detection of blown fuses.

## **Specifications**

Operating temperature: -40 to 125 degrees C

Housing Material: PET-GF30 Clear Housing Material:

Terminals: Copper alloy, gal. Sn

2 x M5 or M6 bolts, distance 30 mm

Mounting Torque M5: 4.5 Nm +/- 1Nm Mounting Torque M6: 6.0 Nm +/- 1Nm Interrupting Rating: 1000A @ 58 VDC

ISO 8820-5, UL 248 Special Purpose Fuses



Complies with:

# RoHS

# **Ordering Information**

Part Number	art Number Package Size		Bolt Hole Qty	
142.5631.xxx2	500	M5	2	
142.7010.xxx2	500	M6	2	
142.0020.xxx2	500	N/A	0	

#### **Time-Current Characteristics**

% of	Opening Time Min / Max (s)				
Rating	30-150A Fuses	200A Short Circuit Protectors			
75	-/-	360,000 s / -			
100	360,000 s / -	-/-			
110	14,400 s / -	-/-			
150	90 s / 3,600 s	-/-			
200	3 s / 100 s	1 s / 15 s			
300	0.300 s / 3 s	-/-			
350	-/-	0.300 s / 5 s			
500	0.100 s / 1 s	-/-			
600	-/-	0.100 s / 1 s			

## Ratings

Part Number M5	Part Number M6	Current Rating (A)	Housing Material Color	Typ. Voltage Drop (mV)	$\begin{array}{c} \text{Cold} \\ \text{Resistance} \\ \text{(m}\Omega) \end{array}$	l²t (A²s)
142.5631.5302 <sup>1</sup>	142.70xx.5302 <sup>1</sup>	30		105	2.70	5,100
142.5631.5402	142.70xx.5402	40		90	1.56	6,800
142.5631.5502	142.70xx.5502	50		80	1.03	6,900
142.5631.5602	142.70xx.5602	60		75	0.75	16,200
142.5631.5702	142.70xx.5702	70		70	0.64	22,000
142.5631.5802	142.70xx.5802	80		70	0.55	25,600
142.5631.6102	142.70xx.6002	100		70	0.44	42,500
142.5631.6122	142.70xx.6122	125		70	0.34	62,500
142.5631.6152	142.70xx.6152	150		70	0.29	83,400
142.5631.6202 <sup>2</sup>	142.70xx.6202	200		70	0.24	126,000

Note 1: Not UL rated Note 2: Short Circuit Protector only

## **Derating**

Individual derating curves by rating can be ordered through your Littelfuse contact person.

Littelfuse products are not designed for, and shall not be used for, any purpose (including, without limitation, automotive, military, aerospace, medical, life-saving, life-sustaining or nuclear facility applications, devices intended for surgical implant into the body, or any other application in which the failure or lack of desired operation of the product may result in personal injury, death, or property damage) other than those expressly set forth in applicable Littelfuse product documentation. Warranties granted by Littelfuse shall be deemed void for products used for any purpose not expressly set forth in applicable Littelfuse documentation. Littelfuse shall not be liable for any claims or damages arising out of products used in applications not expressly intended by Littelfuse as set forth in applicable Littelfuse documentation. The sale and use of Littelfuse products is subject to Littelfuse Terms and Conditions of Sale, unless