



RoHS

MS4426

SPECIFICATIONS

- PC Board Mountable Pressure Sensor
- 0-100 mV Output
- Voltage Excitation
- Gage and Absolute
- Temperature Compensated

The MS4426 is a temperature compensated, piezoresistive silicon pressure sensor packaged in a dual-in- line configuration and intended for cost sensitive applications where excellent performance and long-term stability are required.

Integral temperature compensation is provided over a range of 0-50°C using laser-trimmed resistors. The pressure sensor is available in absolute or gage pressure ranges from 0-1 to 0-300 psi. The pressure ports are 1/8" barbed ports which mate with 3/32" ID tubing. The tube is vertically mounted to the printed circuit board. For a horizontally mounted tube in differential, gage and absolute pressure, refer to the MS4425.

FEATURES

- Dual-in-Line Package
- 0°C to 50°C Compensated
- Temperature Range
- ±0.15% Pressure Non Linearity
- Solid State Reliability

APPLICATIONS

- Medical Instruments
- Altitude Measurement
- Process Control
- Factory Automation
- Leak Detection

STANDARD RANGES

Range	psig	psia
0 to 1	•	
0 to 5	*	
0 to 15	*	•
0 to 30	*	*
0 to 50	*	*
0 to 100	*	*
0 to 150	*	*
0 to 300	•	•

PERFORMANCE SPECIFICATIONS

Supply Voltage: 12V Ambient Temperature: 25°C (unless otherwise specified) Pressure applied to Port 2

PARAMETERS	MIN	TYP	MAX	UNITS	NOTES
Span (0-1 psi)	17.6	18	18.4	mV	1
Span (0-5 psi)	58	60	62	mV	1
Span (0-15 to 0-50 psi)	88	90	92	mV	1
Span (0-100 & 0-300 psi)	98	100	102	mV	1
Span (0-150 psi)	148	150	152	mV	1
Zero Pressure Output	-1	±0.2	1	mV	1
Pressure Non Linearity	-0.15		0.15	% Span	2
Pressure Hysteresis	-0.20	±0.05	0.20	% Span	
Input Resistance	5	15	25	ΚΩ	
Output Resistance	3500	5000	6500	Ω	
Temperature Error – Span	-1	0.3	1	% Span	3
Temperature Error – Zero	-0.75	±0.2	0.75	mV	3
Supply Voltage		12	20	V	
Long Term Stability (Offset & Span)		±0.1		mV	4
Pressure Overload			ЗX	Rated	5
Compensated Temperature	0		50	°C	
Operating Temperature	-25		85	°C	
Storage Temperature	-40		125	°C	
Humidity	0		85	% RH	
Weight			3	grams	
Solder Temperature	260ºC Max 5 Se	ec.			6
Media	Non-Corrosive E	Dry Gases Comp	atible with Silicon,	Pyrex,	

RTV, Ceramic & Gold

Notes

1. Ratiometric to supply voltage.

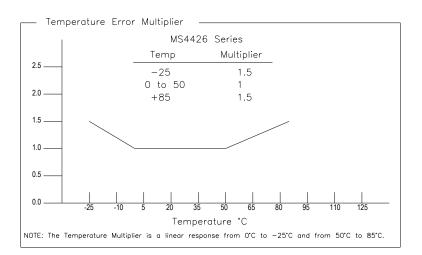
Best fit straight line. Non linearity for 5psi and 150psi devices is 0.25% 2.

Maximum temperature error between 0°C and 50°C with respect to 25°C. For errors beyond the compensated temperature, see 3. Temperature Error Multiplier Chart below. Long term stability over a one year period with constant voltage and temperature.

4.

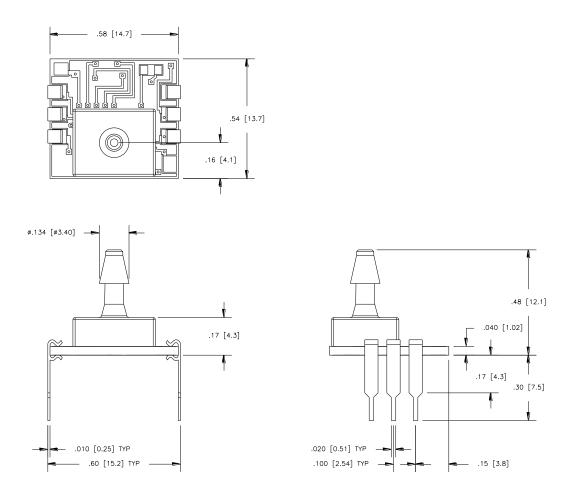
3X or 400 psi max, whichever is less. 5.

For more details refer to 4425/4426 Mounting Application Note. 6.



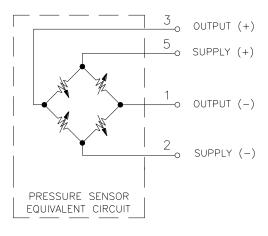
DIMENSION

DIMENSIONS ARE IN INCHES [mm]



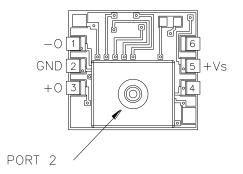
MS4426-XXXG/A

CONNECTIONS



MS4426-XXXG/A

PACKAGE STYLE, PINOUT, AND PORT DESIGNATION



MS4426-xxxA/Gy

ORDERING INFORMATION

4426		—	015	Α	F
Model Name					
Pressure Range					
001	005		015		
030	050		100		
150	300				
Pressure Type					
A=Absolute			G =Gage		
Coating					
F =Gel Fill			'Blank'=No Fill		

NORTH AMERICA

Measurement Specialties, Inc., a TE Connectivity company Tel: 800-522-6752 Email: <u>customercare.frmt@te.com</u>

EUROPE

Measurement Specialties (Europe), Ltd., a TE Connectivity Company Tel: 800-440-5100 Email: <u>customercare.bevx@te.com</u>

ASIA

Measurement Specialties (China) Ltd., a TE Connectivity company Tel: 0400-820-6015 Email: <u>customercare.shzn@te.com</u>

TE.com/sensorsolutions

Measurement Specialties, Inc., a TE Connectivity company.

Measurement Specialties, TE Connectivity, TE Connectivity (logo) and EVERY CONNECTION COUNTS are trademarks. All other logos, products and/or company names referred to herein might be trademarks of their respective owners.

The information given herein, including drawings, illustrations and schematics which are intended for illustration purposes only, is believed to be reliable. However, TE Connectivity makes no warranties as to its accuracy or completeness and disclaims any liability in connection with its use. TE Connectivity's obligations shall only be as set forth in TE Connectivity's Standard Terms and Conditions of Sale for this product and in no case will TE Connectivity be liable for any incidental, indirect or consequential damages arising out of the sale, use or misuse of the product. Users of TE Connectivity products should make their own evaluation to determine the suitability of each such product for the specific application.

© 2015 TE Connectivity Ltd. family of companies All Rights Reserved.



Mouser Electronics

Authorized Distributor

Click to View Pricing, Inventory, Delivery & Lifecycle Information:

TE Connectivity:

<u>4426-50A</u> <u>4426-50G</u> <u>4426-100A</u> <u>4426-100G</u> <u>4426-1A</u> <u>4426-1G</u> <u>4426-5G</u> <u>4426-5A</u> <u>4426-30G</u> <u>4426-15G</u> <u>4426-15G</u> <u>4426-30G</u> <u>4426-15G</u> <u>4426-15A</u>