

NLCV32T-4R7M-EF

Applications	Commercial Grade
Feature	Wire Wound Wire Wound
	No Directivity No Directivity
	Ferrite Core Ferrite Core
Series	NLCV-EF Series / NLCV32-EF Type
Status	Production



Size		
Length(L)	3.20mm +/-0.20mm	
Width(W)	2.50mm +/-0.20mm	
Thickness(T)	2.20mm +/-0.20mm	
Recommended Land Pattern (A)	1.20mm Nom.	
Recommended Land Pattern (B)	2.00mm Nom.	
Recommended Land Pattern (C)	2.00mm Nom.	

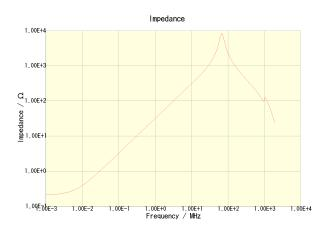
Electrical Characteristics			
Inductance	4.7uH +/-20% at 7.96MHz		
Rated Current	620mA		
Self-Resonant Frequency [Min.]	46MHz		
Q [Typ.]	15 at 7.96MHz		
DC Resistance [Nom.]	200mΩ		
DC Resistance [Max.]	260mΩ		

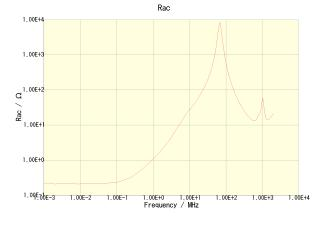
Other			
Operating Temp. Range (Including Self-Temp. Rise)	-40 to 105degC		
Soldering Method	Flow, Reflow, Iron Soldering		
AEC Q200	No		
Packing	Blister (Plastic)Taping [180mm Reel]		
Package Quantity	2000Pcs Min.		
Weight	0.05g		

•This PDF document was created based on the data listed on the TDK Corporation website. •All specifications are subject to change without notice. **⊗TDK** Inductors(Coils)

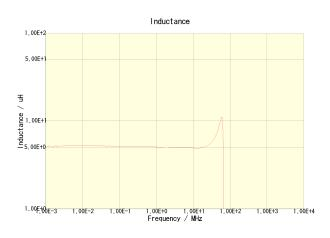
NLCV32T-4R7M-EF

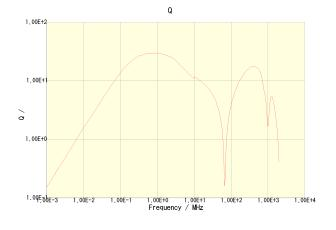
Characteristic Graphs (This is reference data, and does not guarantee the product's characteristics.)





NLCV32T-4R7M-EF





NLCV32T-4R7M-EF

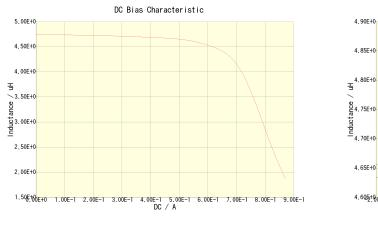
NLCV32T-4R7M-EF

NLCV32T-4R7M-EF

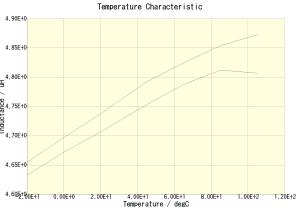
•This PDF document was created based on the data listed on the TDK Corporation website. •All specifications are subject to change without notice. **⊗TDK** Inductors(Coils)

NLCV32T-4R7M-EF

Characteristic Graphs (This is reference data, and does not guarantee the product's characteristics.)



NLCV32T-4R7M-EF(Amb. Temp. = 20degc)



NLCV32T-4R7M-EF(DC = 0A)

NLCV32T-4R7M-EF(DC = 0.31A)



NLCV32T-4R7M-EF(Amb. Temp. = 20degc)

•This PDF document was created based on the data listed on the TDK Corporation website. •All specifications are subject to change without notice.