End Stops

BA (See item 6 on the Accessories drawing.)

End stops are mounted onto the DIN rail at the extremity of the terminal block assembly, giving additional support

to the terminal blocks and providing a method for terminal block identification.

- **<u>BAM</u>** DIN 1, DIN 3
- **BADL** Screwless, snaps on DIN 3 rail without a tool.
- BADH DIN 3
- BAEH DIN 1
- **BADRL** Screwless, snaps on DIN 2 rail without a tool.


Marker-holder for BAM end stop

PEB

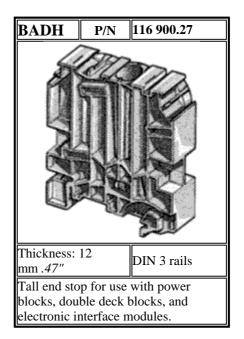
Snaps on the upper part of a BAM end stop for easy identification of terminal block assemblies.


• <u>PEBM</u> • <u>PEBM1</u>

END STOPS

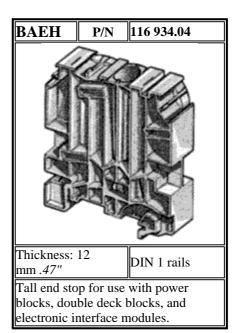


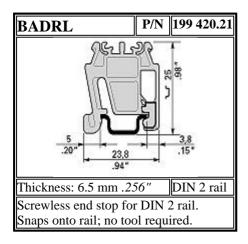
Back to top.





Back to top.





Back to top.

MARKER-HOLDERS

