

MLZ2012N1R0LT000

Applications	Commercial Grade
Feature	Multilayer Multilayer
	Shield Magnetic Shield
	Ferrite Core Ferrite Core
Series	MLZ Series / MLZ2012 Type
Status	Production



Size				
Length(L)	2.00mm +/-0.20mm			
Width(W)	1.25mm +/-0.20mm			
Thickness(T)	0.85mm +/-0.20mm			
Recommended Land Pattern (A)	0.80mm Nom.			
Recommended Land Pattern (B)	1.00mm Nom.			
Recommended Land Pattern (C)	1.20mm Nom.			

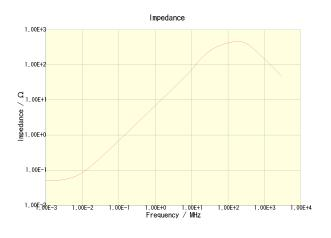
Electrical Characteristics				
Inductance	1uH +/-20% at 2MHz			
Rated Current (L Change) [Max.]	220mA (50% Down)			
Rated Current (Temperature Rise) [Typ.]	1.15A (20degC Rise)			
Self-Resonant Frequency [Min.]				
DC Resistance [Nom.]	60mΩ			
DC Resistance [Max.]	78mΩ			

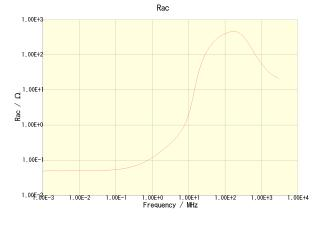
Other				
Operating Temp. Range (Including Self-Temp. Rise)	-55 to 125degC			
Soldering Method	Flow, Reflow, Iron Soldering			
AEC Q200	No			
Packing	Punched (Paper)Taping [180mm Reel]			
Package Quantity	4000Pcs Min.			
Weight	0.01g			

•This PDF document was created based on the data listed on the TDK Corporation website. •All specifications are subject to change without notice. **⊗TDK** Inductors(Coils)

MLZ2012N1R0LT000

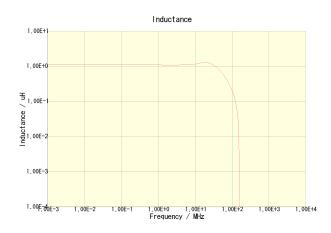
Characteristic Graphs (This is reference data, and does not guarantee the product's characteristics.)

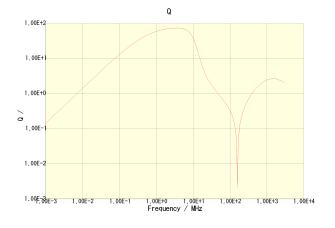




MLZ2012N1R0LT000







MLZ2012N1R0LT000


MLZ2012N1R0LT000

•This PDF document was created based on the data listed on the TDK Corporation website. •All specifications are subject to change without notice.

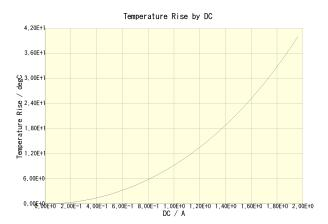


MLZ2012N1R0LT000

Characteristic Graphs (This is reference data, and does not guarantee the product's characteristics.)



Temperature Characteristic	
no data available	



MLZ2012N1R0LT000(Amb. Temp. = 20degc)

•This PDF document was created based on the data listed on the TDK Corporation website. •All specifications are subject to change without notice.