

MLF2012D47NMT000













Size		
Length(L)	2.00mm ±0.20mm	
Width(W)	1.25mm ±0.20mm	
Thickness Height	0.85mm ±0.20mm	
Recommended Land Pattern (A)	0.80mm Nom.	
Recommended Land Pattern (B)	1.00mm Nom.	
Recommended Land Pattern (C)	1.20mm Nom.	

Electrical Characteristics		
Inductance	47nH ±20% at 50MHz	
Rated Current (L Change) [Typ.]		
Rated Current (L Change) [Max.]		
Rated Current (Temperature Rise) [Typ.]		
Rated Current (Temperature Rise) [Max.]	300mA	
DC Resistance [Typ.]	50mΩ	
DC Resistance [Max.]	100mΩ	
Self Resonant Frequency [Min.]	550MHz	
Self Resonant Frequency [Typ.]	700MHz	
Q [Min.]	15	
Q [Typ.]	25	

Other		
Operating Temp. Range (Including Self-Temp. Rise)	-55 to 125°C	
Caldarian Mathad	Reflow	
Soldering Method	Iron Soldering	
AEC-Q200	No	
Packing	Punched (Paper)Taping [180mm Reel]	
Package Quantity	4000pcs	
Weight	0.01g	

[!] Images are for reference only and show exemplary products.
! This PDF document was created based on the data listed on the TDK Corporation website.

[!] All specifications are subject to change without notice.



MLF2012D47NMT000

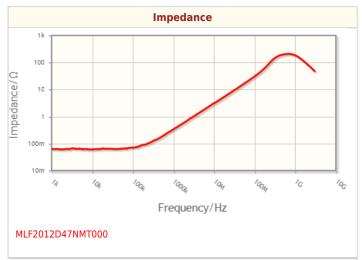


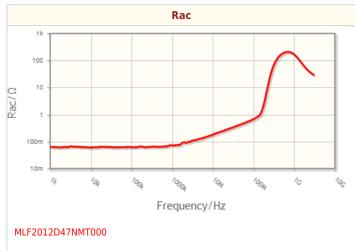


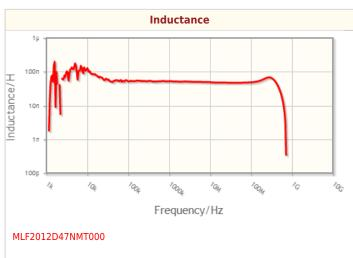


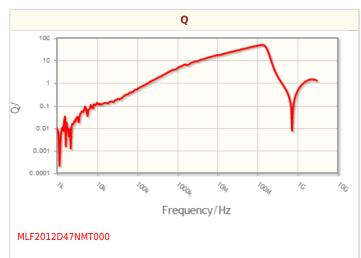


Characteristic Graphs(This is reference data, and does not guarantee the products characteristics.)









[!] Images are for reference only and show exemplary products.

[!] This PDF document was created based on the data listed on the TDK Corporation website.

[!] All specifications are subject to change without notice.



MLF2012D47NMT000

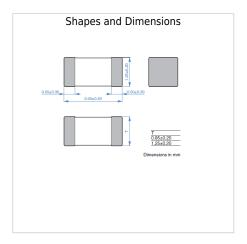









Associated Images





[!] Images are for reference only and show exemplary products. ! This PDF document was created based on the data listed on the TDK Corporation website.

[!] All specifications are subject to change without notice.