
MLF2012A4R7KT000













	Size	
Length(L)	2.00mm ±0.20mm	
Width(W)	1.25mm ±0.20mm	
Thickness Height	1.25mm ±0.20mm	
Recommended Land Pattern (A)	0.80mm Nom.	
Recommended Land Pattern (B)	1.00mm Nom.	
Recommended Land Pattern (C)	1.20mm Nom.	

Electrical Characteristics		
Inductance	4.7μH ±10% at 10MHz	
Rated Current (L Change) [Typ.]		
Rated Current (L Change) [Max.]		
Rated Current (Temperature Rise) [Typ.]		
Rated Current (Temperature Rise) [Max.]	30mA	
DC Resistance [Typ.]	350mΩ	
DC Resistance [Max.]	700mΩ	
Self Resonant Frequency [Min.]	50MHz	
Self Resonant Frequency [Typ.]	70MHz	
Q [Min.]	45	
Q [Typ.]	70	

Other		
Operating Temp. Range (Including Self-Temp. Rise)	-55 to 125°C	
Coldaring Mathad	Reflow	
Soldering Method	Iron Soldering	
AEC-Q200	No	
Packing	Blister (Plastic)Taping [180mm Reel]	
Package Quantity	2000pcs	
Weight	0.014g	

! Images are for reference only and show exemplary products.

[!] This PDF document was created based on the data listed on the TDK Corporation website.

[!] All specifications are subject to change without notice.

MLF2012A4R7KT000

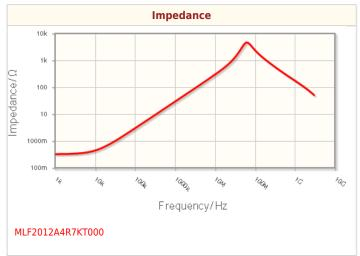


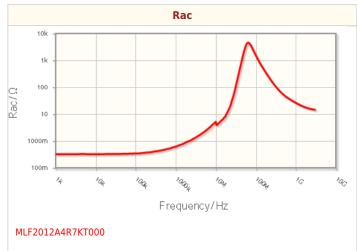


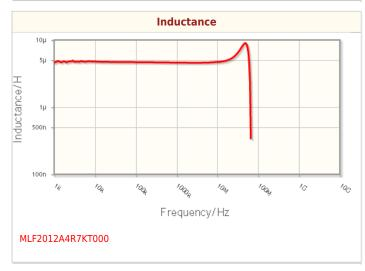


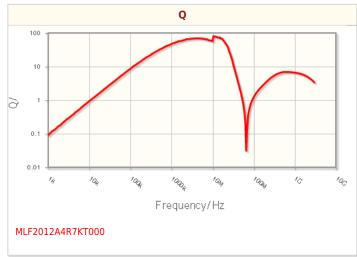


Characteristic Graphs(This is reference data, and does not guarantee the products characteristics.)









 $^{! \} Images \ are \ for \ reference \ only \ and \ show \ exemplary \ products. \\$

[!] This PDF document was created based on the data listed on the TDK Corporation website.

[!] All specifications are subject to change without notice.



MLF2012A4R7KT000

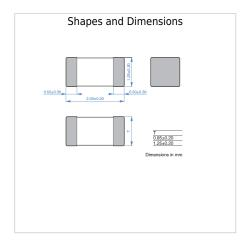









Associated Images





[!] Images are for reference only and show exemplary products. ! This PDF document was created based on the data listed on the TDK Corporation website.

[!] All specifications are subject to change without notice.