

MLF1608E5R6KTA00













Size	
Length(L)	1.60mm ±0.15mm
Width(W)	0.80mm ±0.15mm
Thickness Height	0.80mm ±0.15mm
Recommended Land Pattern (A)	0.60mm Nom.
Recommended Land Pattern (B)	0.80mm Nom.
Recommended Land Pattern (C)	0.80mm Nom.

Electrical Characteristics		
Inductance	5.6μH ±10% at 4MHz	
Rated Current (L Change) [Typ.]		
Rated Current (L Change) [Max.]		
Rated Current (Temperature Rise) [Typ.]		
Rated Current (Temperature Rise) [Max.]	15mA	
DC Resistance [Typ.]	550mΩ	
DC Resistance [Max.]	1.1Ω	
Self Resonant Frequency [Min.]	45MHz	
Self Resonant Frequency [Typ.]	70MHz	
Q [Min.]	35	
Q [Typ.]	60	

Other		
Operating Temp. Range (Including Self-Temp. Rise)	-55 to 125°C	
Soldering Method	Reflow	
	Iron Soldering	
AEC-Q200	No	
Packing	Punched (Paper)Taping [180mm Reel]	
Package Quantity	4000pcs	
Weight	0.004g	

! Images are for reference only and show exemplary products.

[!] This PDF document was created based on the data listed on the TDK Corporation website.

[!] All specifications are subject to change without notice.

MLF1608E5R6KTA00

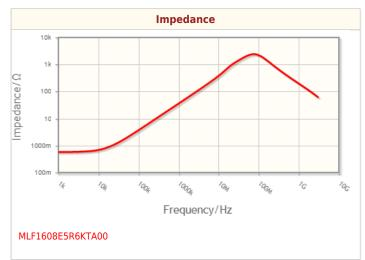


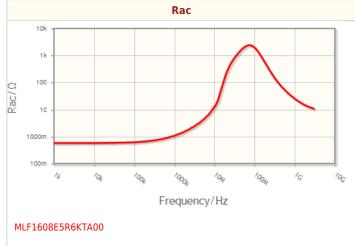


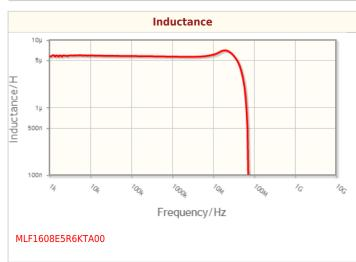


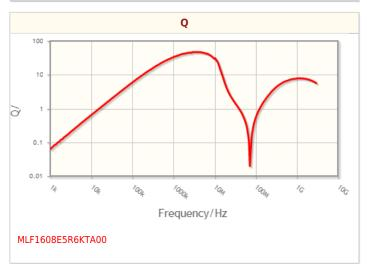


Characteristic Graphs(This is reference data, and does not guarantee the products characteristics.)









 $^{! \} Images \ are \ for \ reference \ only \ and \ show \ exemplary \ products. \\$

[!] This PDF document was created based on the data listed on the TDK Corporation website.

[!] All specifications are subject to change without notice.



MLF1608E5R6KTA00

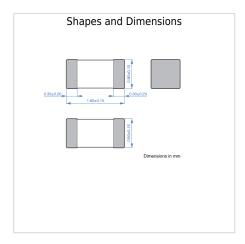









Associated Images





[!] Images are for reference only and show exemplary products. ! This PDF document was created based on the data listed on the TDK Corporation website.

[!] All specifications are subject to change without notice.