Type SR Precision Current Sense Resistors

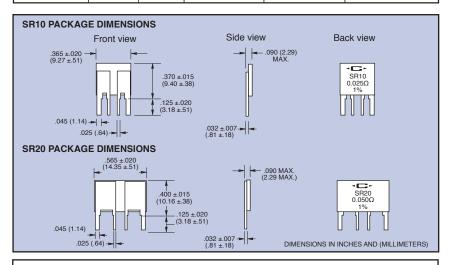
Non-inductive Design - Compact Footprint Minimizes Circuit Board Space Kelvin Terminals (Four Wire) - Resistance Values 0.005Ω to 1.00Ω

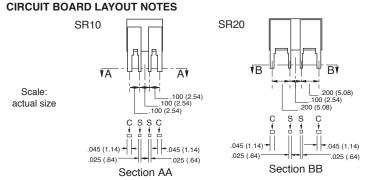
Type SR Current Sense Resistors utilize Caddock's Micronox® resistance films to achieve a low cost resistor with Non-inductive Performance. This compact construction makes this sense resistor ideal for many current monitoring or control applications.

The special performance features of these Type SR Current Sense Resistors include:

- · Available in Standard Resistances down to 5 milliohm.
- · Non-Inductive Design.
- · Terminals are constructed for Kelvin connections to the circuit board.
- · Compact footprint.

Model No.	Resistance		Power Rating at	Voltage Rating	Terminal Material
	Min.	Max.	70°C*	voltage riating	Terminal Material
SR10	0.008 Ω	1.00 Ω	1.0 Watt	Power Limited	Solderable
SR20	0.005 Ω	1.00 Ω	2.0 Watts	Power Limited	Solderable





Measurement note: For purposes of these specifications, resistance measurement shall be made using Kelvin connections (four wire) with appropriate current and sense connections to the device terminals.

C = Current connection S = Sense connection

Circuit Board Layout: The circuit board traces connecting to the current terminals must be sized appropriately for the current flowing through the trace. For example; 0.005Ω operated at 2.0 Watts would have 20 amps flowing through the circuit board traces into the current terminals.



SR10 Standard Resistance Values:

$0.008~\Omega$	$0.020~\Omega$	$0.040~\Omega$	$0.15~\Omega$	$0.40~\Omega$
$0.010~\Omega$	$0.025~\Omega$	$0.050~\Omega$	$0.20~\Omega$	0.50Ω
$0.012~\Omega$	$0.030~\Omega$	$0.075~\Omega$	$0.25~\Omega$	0.75Ω
$0.015~\Omega$	$0.033~\Omega$	$0.10~\Omega$	$0.30~\Omega$	$1.00~\Omega$

SR20 Standard Resistance Values:

$0.005~\Omega$	$0.020~\Omega$	$0.040~\Omega$	$0.15~\Omega$	$0.40~\Omega$
Ω 800.0	0.025Ω	0.050Ω	$0.20~\Omega$	0.50Ω
$0.010~\Omega$	$0.030~\Omega$	0.075Ω	0.25Ω	0.75Ω
$0.015~\Omega$	$0.033~\Omega$	$0.10~\Omega$	$0.30~\Omega$	$1.00~\Omega$

Custom resistance values can be manufactured for high quantity applications. Please contact Caddock Applications Engineering.

Specifications:

Resistance Tolerance: ±1.0%

Temperature Coefficient: TC referenced to $+25^{\circ}$ C, Δ R taken at -15° C and $+105^{\circ}$ C.

Load Life: 1000 hours at rated power at $+70^{\circ}$ C, Δ R \pm (0.2 percent + 0.00001 ohm) max.

Thermal Shock: Mil-Std-202, Method 107, Cond. A, $\Delta R \pm (0.2 \text{ percent} + 0.00001 \text{ ohm}) \text{ max}.$

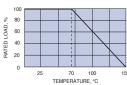
Moisture Resistance: Mil-Std-202, Method 106, $\Delta R \pm (0.2 \text{ percent} + 0.00001 \text{ ohm}) \text{ max}.$

Encapsulation: Polymer over resistance element.

Power Derating Curve:

* Power rating:

The power rating should be limited as shown by the derating curve based upon the maximum ambient



temperature. The derating curve is based on still air with natural convection around the resistor.

Ordering Information:



CADDOCK ELECTRONICS, INC.

e-mail: caddock@caddock.com • web: www.caddock.com For Caddock Distributors listed by country see caddock.com/contact/dist.html Sales and Applications Engineering 17271 North Umpqua Hwy. Roseburg, Oregon 97470-9422 Phone: (541) 496-0700 Fax: (541) 496-0408