

Preliminary Specification of COAXIAL CONNECTOR

Written by : A. Takamatsu Preliminary SPEC No. : NMM04-PV0039 Checked by : T. Kuriyama Part Number : MM8030-2610B/RJ3/RK0 Date : 25/Nov./2010

SPECIFICATION

1. PART NUMBER

Part Number	Packaging	Quantity	Remarks
MM8030-2610B	Bulk Package		
MM8030-2610RJ3	178mm dia. Reel	3000pcs/reel	ESD protection
MM8030-2610RK0	330mm dia. Reel	10000pcs/reel	ESD protection

2. MECHANICAL

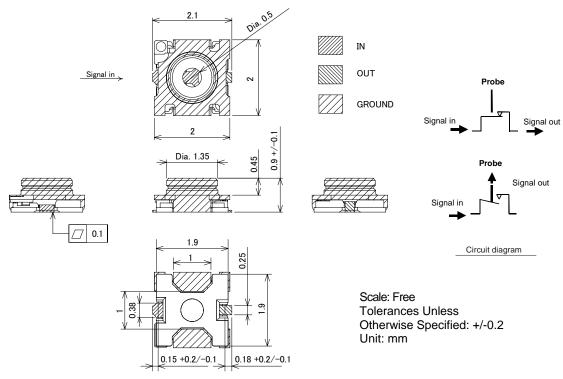


FIGURE1. Construction

3. RATING:

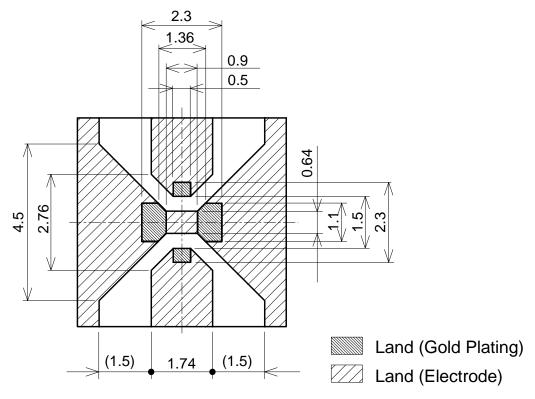
Item	Specification	
Voltage Rating	250V r.m.s. maximum	
Nominal Frequency Range	DC to 11GHz	
Nominal Impedance	50Ω	
Power Rating	2Wmax (at 2GHz)	
Temperature Rating	-40°C to +85°C	
Insulation Resistance	500 MΩ minimum	
Withstanding Voltage	No evidence of break down in AC300+/-20Vr.m.s, 1minute	
Initial Contact Resistance	70m Ω max.	
(without conductor resistance)		
Voltage Standing Wave Ratio (V.S.W.R.)	1.2 max. (DC to 3GHz)	
	1.3 max. (3GHz to 6GHz)	
	1.5max. (6GHz to 11GHz)	
Insertion Loss	0.1dBmax. (DC to 3GHz)	
	0.2dBmax.(3GHz to 6GHz)	
	0.5dBmax. (6GHz to 11GHz)	
Isolation	20dBmin.(DC to 3GHz)	
	15dBmin.(3GHz to 6GHz)	
	10dBmin. (6GHz to 11GHz)	
Durability	100 cycles	



Preliminary Specification of COAXIAL CONNECTOR

Preliminary SPEC No.: NMM04-PV0039Checked byPart Number: MM8030-2610B/RJ3/RK0Date

4. STANDARD PATTERN DIMENSION



Written by

: A. Takamatsu

: T. Kuriyama

: 25/Nov./2010

(Note) •The material of PWB is the epoxy resin of glass fabric base. (εr=4.8). Thickness is 1.0mm. •The solder resist should be printed except for the land pattern on the PWB FIGURE2. Standard pattern dimensions

5. STANDARD STENCIL MASK PATTERN

The standard stencil mask pattern is as FIGURE 3.(Thickness is 0.12mm)

There is the possibility to have the contact failure by solder shifting into contact point, if the excess solder is used by non standard stencil mask pattern

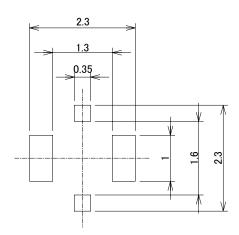


FIGURE3. Standard stencil mask pattern



Preliminary Specification of COAXIAL CONNECTORWritten by: A. TakamatsuPreliminary SPEC No.: NMM04-PV0039Checked by: T. KuriyamaPart Number: MM8030-2610B/RJ3/RK0Date: 25/Nov./2010

6. ACAUTION

Limitation of Applications

Please do not use our products for the applications listed below which require specially high reliability for the prevention of defects which may directly or indirectly cause damage to the third party's life, body or property.

- (1) Aircraft equipment
- (2) Aerospace equipment
- (3) Undersea equipment
- (4) Power plant control equipment
- (5) Medical equipment
- (6) Transportation equipment (vehicles, trains, ships, etc.)
- (7) Traffic signal equipment
- (8) Disaster prevention / crime prevention equipment
- (9) Data-processing equipment
- (10) Application of similar complexity and/or reliability requirements to the applications listed in the above.

Mouser Electronics

Authorized Distributor

Click to View Pricing, Inventory, Delivery & Lifecycle Information:

Murata:

MM8030-2610RK0 MM8030-2610RJ3